

SUE HORGAN TREASURER-TAX COLLECTOR

Marilou Tan Assistant Treasurer-Tax Collector

September 26, 2023

Ventura County Board of Supervisors 800 South Victoria Avenue Ventura, CA 93009

<u>SUBJECT:</u> Receive and File Report of Investments, Including Market Values for Investments for the Month Ending June 30, 2023; and 2023 Fiscal Year Summary and Review of the Investment program.

RECOMMENDATION: Receive and File

FISCAL/MANDATES IMPACT: None

DISCUSSION:

Part I: This part of the report covers the one-month period ending June 30, 2023.

The **average daily portfolio balance** for June was \$4.455 billion, a \$162 million or 3.5% decrease from May. Exhibit 3 shows the cyclical pattern of the portfolio balance. The balance will show a decline for the next several months until the next heavy property tax collection cycle begins in October.

The **Effective Rate of Return**, net of administrative fees, for June was 3.57% compared to the 3.49% earned in May. We expect yields to continue to rise slightly during the next few months since, at the time of this writing, the Federal Open Market Committee increased the federal funds rate by 25 basis points. It is unclear whether the Fed will increase the federal funds rate another 25 basis points before the end of the year.

Going forward, if the current portfolio investments were all held to maturity, the portfolio's gross **approximate yield to maturity** would be 3.524%.

The **net earnings** for June were \$13,222,999, a decrease of \$674,704 or 4.85% from May. That decrease in earnings is reflective of the portfolio's decreased size.

The **weighted average days to maturity** decreased to 247 days. The interest-rate sensitivity measure of **effective duration** decreased slightly to 0.463. Both numbers are comfortably within expectations for LGIP programs like ours.

With the recent challenges in the financial markets, we have stepped up our risk management approach and continue to focus on high credit quality and diversification. Exhibit 9 is a valuable pie chart that graphically illustrates the portfolio holdings by S&P ratings. Nearly 47% of the portfolio is in the highest short-term and long-term rating categories (A-1+ and AAA). We have added U.S. Treasury securities to the portfolio, representing 9.76% of the portfolio balance. U.S. Treasury securities are not included in the 47% mentioned above as they are rated AA+ by S&P, and most recently by Fitch to AA+, but they are still considered the safest investments.

The **three largest sectors**, by percentage, were: U.S. Treasuries/Government Agencies (41.71%), Commercial Paper (14.94%), and Supranationals (13.77%). The continuing decrease in Yankee Certificates of Deposit results from our decision not to invest in banks since the recent "banking crisis." The **three largest issuers**, by percentage, were: Federal Home Loan Bank (17.39%), United States Treasury securities (9.76%), and Federal Farm Credit Bank (7.70%). As a risk management measure, we have focused on lowering the issuer concentrations, except in the Government and Supranational sectors. The **three highest-yielding sectors**, by annualized percentage yield, were: Commercial Paper (5.156%), Yankee Certificates of Deposit (5.120%), and U.S. Treasuries (4.478%).

The portfolio has been managed with the stated objectives of safety, liquidity, and earning a competitive return, as outlined in the Statement of Investment Policy. In striving to maintain the primary objective, safety of principal, the County of Ventura has continuously maintained a rating of AAAf/S1+ by Standard & Poor's, the highest rating given by that agency. The rating was reaffirmed in November 2022 and reflects the results of the very thorough audit and review conducted by Standard & Poor's. The rating reflects S&P's opinion that the portfolio is well-managed, credit-worthy, well-diversified, and has a low sensitivity to interest rate variations. Regarding the secondary objective of maintaining sufficient liquidity to meet cash flow needs, the portfolio maintains significant cash reserves in the County's bank and significant holdings in LAIF and CalTrust. The portfolio has the ability to meet its participants' expenditure requirements for the next six months, pursuant to a daily study of projected cash flows. All of the portfolio's assets have a well-developed resale market, although our policy is not to sell. Earning a competitive rate of return is reflected by our performance against our benchmarks, even though they each have less restrictive investment policies than ours. They either have no S&P rating, such as LAIF, or a lower S&P rating, such as CalTrust. Our Investment Work Group continues to evaluate the efficacy of the portfolio's selected performance-measuring benchmarks in order to provide the best risk and return comparison. We have been comparing the investment results to LAIF and CalTrust for some time because of these pools' similarities to our portfolio. While both have provided meaningful comparisons, we have observed that LAIF consistently best resembles our portfolio in duration and asset types. As a result, we will be phasing out the CalTrust comparison effective at the beginning of the fiscal year, July 1, 2023.

The portfolio has been managed for much of the last year, focusing on the challenges of investing in a rising interest rate market without approaching the boundaries imposed by our Investment Policy and Standard & Poor's rating team. We continue to be ever vigilant and watchful of the recent

volatility and financial stress in the market associated with rate increases by the Federal Reserve. We will navigate through this market volatility by maintaining our emphasis on risk management and keeping our focus on safety and liquidity.

Part II: 2023 Fiscal Year Summary and Review of the Investment Program.

During the fiscal year ending June 30, 2023, our portfolio was managed carefully and conservatively as we navigated through:

- Dramatically rising interest rates and inflation.
- A banking crisis that shook the industry and in which three regional banks failed.
- A Federal Government debt ceiling crisis.
- The Fitch downgrade of U.S. Treasury securities' rating and Government Sponsored Agencies' ratings from AAA to AA+.

Two significant statistics of note for the fiscal year are the earnings growth and the portfolio size. The net earnings from the portfolio grew from \$15 million in fiscal year 2022 to \$107 million in fiscal year 2023, a dramatic \$92 million increase, or 613%. The average daily portfolio balance grew 17% from \$3.8 billion in June 2022 to \$4.5 billion in June 2023. The portfolio hit a high balance of \$4.7 billion on April 14, 2023.

Our primary focus during the year was on reducing risk to the portfolio during the challenging financial landscape. That was accomplished by:

- Lowering issuer concentrations except in the Government and Supranational sectors. As of June 30, 2023, all issuer concentrations (except Government and Supranational sectors) have been reduced to well below 5%.
- In addition to reducing the issuer concentrations, we further strengthened and diversified the portfolio by adding U.S. Treasuries to our holdings. On June 30, 2023, the portfolio had nearly 10% invested in U.S. Treasury securities.
- We did not invest in bank securities during the last several months of the fiscal year because of the banking crisis.
- We added a sweep account to the portfolio. The sweep account automatically sweeps any uninvested bank balances into a 100% Treasury money market fund. The sweep account allows us to be more thoughtful and strategic in our investing and removes the urgency to invest daily. Since its inception in late December, the sweep account alone earned \$1.7 million on what would have otherwise been idle funds.
- We employed a highly disciplined approach to managing our cash flow, ensuring that we invested to dates where cash flow was needed.
- We hired Chandler Asset Management as our Investment Advisor. They are a highly regarded firm advising us on investment strategies, credit assessment, economic updates, and specific projects.
- We have full engagement from our Investment Work Group, and our team members continue to increase their investment knowledge and expertise. During the 2023 fiscal year, they earned several new investment certifications.

County of Ventura Board of Supervisors September 26, 2023 Page 4 of 4

The investment pool is well-managed, it is safe, and it is solid. It is well within compliance of California Government Code and our own Investment Policy Statement. We will maintain our emphasis on risk management and continue to focus on the safety and liquidity of the portfolio.

This letter has been reviewed and approved as to form by the County Executive Office, the Auditor-Controller's Office, and County Counsel.

Please contact me at 805-654-3771 if you have any questions or require further information regarding this item.

Sincerely,

Due Horgon

Sue Horgan Treasurer-Tax Collector

- Exhibit 1 Principal Custody Solutions Market Cost Value Comparison Report June 2023
- Exhibit 2 Monthly Transactions Report June 2023
- Exhibit 3 Portfolio Average Monthly Balance Graph June 2021 June 2023
- Exhibit 4 Average Maturity Graph June 2021 June 2023
- Exhibit 5 Yield Comparison Graph June 2022 2023
- Exhibit 6 Rolling 2-Year % Yield Graph June 2021 June 2023
- Exhibit 7 Rolling 2-Year \$ Yield Graph June 2021 June 2023
- Exhibit 8 Portfolio Holdings by Class Graph June 2023
- Exhibit 9 Portfolio Holdings by S&P Credit Ratings Graph June 2023

ACCOUNT: All Accounts Selected * = Trade or Other Activity Pending

Asset ID	Units	Maturity Date	Market Value	Fed Tax Cost	Gain/Loss Amount	%	S & P Rating	Moody`s Rating	Units in Transition	Encumbrd Units
ACCOUNT: 11435100 COUNTY	OF VENTURA				······································			·····		
NET CASH NET CASH										
	.0000 U.S. D	OLLARS	\$.00	\$.00	\$.00	.00			.0000	.00
SUBTOTAL	.0000		\$.00	\$.00	\$.00	.00			.0000	.00
US TREASURY BILLS US TREASURY BILLS										
912796CX5	10,000,000.0000 UNITI	04/18/2024 ED STATES TREA	\$9,584,900.00 SURY BILLS DTD 04	\$9,545,241.67 4/20/2023 DUE 04/18	\$39,658.33 /2024	.42	N/A	N/A	.0000	.00
912797LL9	25,000,000.0000 UNITE	03/21/2024 ED STATES TREA	\$24,068,750.00 ASURY BILLS DTD 0	\$23,989,656.25 3/23/2023 DUE 03/21/	\$79,093.75 /2024	.33	N/A	N/A	.0000	.00
SUBTOTAL	35,000,000.0000		\$33,653,650.00	\$33,534,897.92	\$118,752.08	.35			.0000	.00
COMMERCIAL PAPER DISCOUNT CORPORATE BONDS										
22533UUU5	20,000,000.0000 CRED	07/28/2023 IT AGRICOLE CO	\$19,928,000.00 DRPORATE DISCOUN	\$19,390,427.78 NT COMMERCIAL P	\$537,572.22 APER	2.77			.0000	.00
22533UU35	20,000,000.0000 CRED	07/03/2023 IT AGRICOLE CC	\$20,000,000.00 DRPORATE DISCOUN	\$19,420,308.34 NT COMMERCIAL P	\$579,691.66 APER	2.98			.0000	.00
22533UU76	10,000,000.0000 CRED	07/07/2023 IT AGRICOLE CC	\$9,994,300.00 DRPORATE DISCOUN	\$9,706,944.44 NT COMMERCIAL P	\$287,355.56 APER	2.96			.0000	.00
22533UWK5	20,000,000.0000 CRED	09/19/2023 IT AGRICOLE CC	\$19,765,200.00 DRPORATE DISCOUR	\$19,266,500.00 NT COMMERCIAL P	\$498,700.00 APER	2.59			.0000	.00
22533UW74	10,000,000.0000 CRED	09/07/2023 IT AGRICOLE CO	\$9,900,600.00 DRPORATE & INVT E	\$9,625,641.67 3K DISCOUNT COM	\$274,958.33 IMERCIAL PAPER	2.86			.0000	.00
47816GU56	20,000,000.0000 JOHN:	07/05/2023 SON & JOHNSON	\$19,994,400.00 DISCOUNT COMME	\$19,443,500.00 ERCIAL PAPER	\$550,900.00	2.83			.0000	.00
47816GWF2	30,000,000.0000 JOHN	09/15/2023 SON & JOHNSON	\$29,665,800.00 DISCOUNT COMME	\$29,226,083.40 ERCIAL PAPER	\$439,716.60	1.50			.0000	.00
59157TB28	25,000,000.0000 METL	02/02/2024 IFE SHORT TERN	\$24,173,750.00 A FUNDING DISCOU	\$23,989,916.65 NT COMMERCIAL I	\$183,833.35 PAPER	.77			.0000	.00

ACCOUNT: All Accounts Selected

* = Trade or Other Activity Pending

Asset ID	Units	Maturity Date	Market Value	Fed Tax Cost	Gain/Loss Amount	<u>%</u>	S & P Rating	Moody`s Rating	Units in Transition	Encumbrd Units
59157UUB4	10,000,000.0000 METL	07/11/2023 IFE SHORT TERM	\$9,988,600.00 A FDG LLC DISCOU	\$9,717,466.67 NT COMMERCIAL 1	\$271,133.33 PAPER	2.79			.0000	.00
59157UU32	10,000,000.0000 METL	07/03/2023 IFE SHORT TERM	\$10,000,000.00 A FDG LLC DISCOU	\$9,925,947.20 NT COMMERCIAL I	\$74,052.80 PAPER	.75			.0000	.00
59157UXD7	50,000,000.0000 METL	10/13/2023 IFE SHORT TERM	\$49,221,000.00 A FDG LLC DISCOU	\$48,610,736.25 NT COMMERCIAL 1	\$610,263.75 PAPER	1.26			.0000	.00
59157UYE4	25,000,000.0000 METL	11/14/2023 IFE SHORT TERM	\$24,482,500.00 A DISCOUNT COMN	\$24,274,687.50 IERCIAL PAPER	\$207,812.50	.86			.0000	.00
59157UYF1	25,000,000.0000 METL	11/15/2023 IFE SHORT TERM	\$24,478,750.00 A FDG LLC DISCOU	\$24,273,250.00 NT COMMERCIAL 1	\$205,500.00 PAPER	.85			.0000	.00
59157UYG9	13,950,000.0000 METL	11/16/2023 IFE SHORT TERM	\$13,657,050.00 A FDG LLC DISCOU	\$13,542,892.55 NT COMMERCIAL 1	\$114,157.45 PAPER	.84			.0000	.00
59157UZF0	24,500,000.0000 METL	12/15/2023 IFE SHORT TERM	\$23,875,740.00 A FDG LLC DISCOU	\$23,654,647.84 NT COMMERCIAL 1	\$221,092.16 PAPER	.93			.0000	.00
59166HUK2	10,000,000.0000 METL	07/19/2023 IFE SHORT TERM	\$9,977,000.00 M FDG LLC DISCOU	\$9,721,333.33 NT COMMERCIAL	\$255,666.67 PAPER	2.63			.0000	.00
62479MUD3	10,000,000.0000 MUFC	07/13/2023 BANK LTD DIS	\$9,985,800.00 COUNT COMMERCI	\$9,700,600.00 AL PAPER	\$285,200.00	2.94			.0000	.00
62479MUU5	55,000,000.0000 MUFC	07/28/2023 BK LTD DISCOU	\$54,802,000.00 UNT COMMERCIAL	\$53,274,926.37 PAPER	\$1,527,073.63	2.87			.0000	.00
62479MU35	10,000,000.0000 MUFC	07/03/2023 BK LTD DISCOU	\$10,000,000.00 UNT COMMERCIAL	\$9,706,819.40 PAPER	\$293,180.60	3.02			.0000	.00
62479MWB5	10,000,000.0000 MUFC	09/11/2023 BK LTD NY BRI	\$9,894,600.00 H DISCOUNT COMN	\$9,629,077.80 IERCIAL PAPER	\$265,522.20	2.76			.0000	.00
62479MWF6	10,000,000.0000 MUFC	09/15/2023 BK LTD DISCO	\$9,888,600.00 UNT COMMERCIAL	\$9,622,652.80 PAPER	\$265,947.20	2.76			.0000	.00
62479MWK5	10,000,000.0000 MUFC	09/19/2023 B BK LTD N Y BR	\$9,882,600.00 H DISCOUNT COM	\$9,629,500.00 MERCIAL PAPER	\$253,100.00	2.63			.0000	.00
74154GXD0	25,000,000.0000	10/13/2023	\$24,610,500.00	\$24,259,472.25	\$351,027.75	1.45			.0000	.00

ACCOUNT: All Accounts Selected

* = Trade or Other Activity Pending

Asset ID	Units	Maturity Date	Market Value	Fed Tax Cost	Gain/Loss Amount	<u>%</u>	S & P Rating	Moody`s Rating	Units in Transition	Encumbrd Units
	PRICO	A SHORT TERM	FDG LLC DISCOUN	NT COMMERCIAL P	APER					
74271UXR6	15,000,000.0000 PROCT	10/25/2023 TER & GAMBLE	\$14,738,700.00 CO DISCOUNT COM	\$14,661,825.00 IMERCIAL PAPER	\$76,875.00	.52			.0000	.00
85324UUU5	10,000,000.0000 STANE	07/28/2023 DARD CHARTER	\$9,964,000.00 RED BK DISCOUNT	\$9,679,677.78 COMMERCIAL PAP	\$284,322.22 ER	2.94			.0000	.00
85324UU35	40,000,000.0000 Stane	07/03/2023 DARD CHARTER	\$40,000,000.00 RED BK DISCOUNT	\$38,792,416.70 Commercial Pap	\$1,207,583.30 ER	3.11			.0000	.00
85324UU76	10,000,000.0000 STANE	07/07/2023 DARD CHARTER	\$9,994,300.00 RED BK US DISCOUT	\$9,700,844.44 NT COMMERCIAL F	\$293,455.56 PAPER	3.03			.0000	.00
89116FUD0	20,000,000.0000 TORON	07/13/2023 NTO DOMINION	\$19,971,600.00 HLDGS USA DISCO	\$19,397,222.20 DUNT COMMERCIA	\$574,377.80 L PAPER	2.96			.0000	.00
89116FUU2	70,000,000.0000 TORO1	07/28/2023 NTO DOMINION	\$69,748,000.00 HLDGS USA INC D	\$67,805,877.60 ISCOUNT COMMER	\$1,942,122.40 CIAL PAPER	2.86			.0000	.00
89116FU32	10,000,000.0000 TOROI	07/03/2023 NTO DOMINION	\$10,000,000.00 HLDGS DISCOUNT	\$9,707,400.00 COMMERCIAL PA	\$292,600.00 PER	3.01			.0000	.00
8923A0A52	25,000,000.0000 TOYO	01/05/2024 FA CR DE PUER	\$24,281,750.00 TO RICO INC DISCO	\$24,034,375.00 DUNT COMMERCIA	\$247,375.00 L PAPER	1.03			.0000	.00
8923A1UE9	5,000,000.0000 TOYO	07/14/2023 TA CR DE PUER	\$4,992,150.00 TO RICO INC DISCO	\$4,812,400.00 DUNT COMMERCIA	\$179,750.00 L PAPER	3.74			.0000	.00
SUBTOTAL	658,450,000.0000		\$651,857,290.00	\$638,205,370.96	\$13,651,919.04	2.14			.0000	.00
GOVERNMENT AGENCY DISCOU OTHER GOVERNMENT/AGENC										
313312QS2	25,000,000.0000	12/19/2023 RAL FARM CREI	\$24,413,750.00 DIT BANK DTD 12/1	\$24,177,986.11 9/2022 ZERO CPN 12	\$235,763.89 2/19/2023	.98	N/A	N/A	.0000	.00
313312RK8	15,000,000.0000 FEDER	01/05/2024 RAL FARM CREI	\$14,608,650.00 DIT BANK DTD 01/0	\$14,470,783.33 5/2023 ZERO CPN 01	\$137,866.67 /05/2024	.95	N/A	N/A	.0000	.00
313312RP7	35,000,000.0000 FEDEF	01/09/2024 RAL FARM CREI	\$34,067,600.00 DIT BANK DTD 01/0	\$33,750,354.17 9/2023 ZERO CPN 01	\$317,245.83 /09/2024	.94	N/A	N/A	.0000	.00
313312SM3	50,000,000.0000 FEDEF	01/31/2024 RAL FARM CREI	\$48,516,000.00 DIT BANK DTD 01/3	\$48,158,222.22 1/2023 ZERO CPN 01	\$357,777.78 /31/2024	.74	N/A	N/A	.0000	.00

ACCOUNT: All Accounts Selected * = Trade or Other Activity Pending

Asset ID	Units	Maturity Date	Market Value	Fed Tax Cost	Gain/Loss Amount	%	S & P Rating	Moody`s Rating	Units in Transition	Encumbrd Units
313312SV3	15,000,000.0000 FEDEF	02/08/2024 RAL FARM CREE	\$14,538,150.00 DIT BANK DTD 02/0	\$14,419,466.67 8/2023 ZERO CPN 02	\$118,683.33 /08/2024	.82	N/A	N/A	.0000	.00
313312UN8	25,000,000.0000 FEDEF	03/20/2024 RAL FARM CREE	\$24,120,750.00 DIT BANK DTD 03/2	\$23,884,722.22 0/2023 ZERO CPN 03	\$236,027.78 /20/2024	.99	N/A	N/A	.0000	.00
313312UW8	50,000,000.0000 FEDEF	03/28/2024 RAL FARM CREE	\$48,188,500.00 DIT BANK DTD 03/2	\$47,842,777.78 8/2023 ZERO CPN 03	\$345,722.22 /28/2024	.72	N/A	N/A	.0000	.00
313384HR3	5,000,000.0000 FEDEF	07/03/2023 RAL HOME LOAI	\$5,000,000.00 N BANK DTD 07/05/	\$4,865,165.97 2022 ZERO CPN 07/0	\$134,834.03 3/2023	2.77	N/A	N/A	.0000	.00
313384JR1	5,000,000.0000 FEDEF	07/27/2023 RAL HOME LOAI	\$4,983,900.00 N BANK DTD 07/27/	\$4,841,625.00 2022 ZERO CPN 07/2	\$142,275.00 7/2023	2.94	N/A	N/A	.0000	.00
313384JW0	5,000,000.0000 FEDEF	08/01/2023 RAL HOME LOAI	\$4,979,950.00 N BANK DTD 08/01/	\$4,845,150.00 2022 ZERO CPN 08/0	\$134,800.00 1/2023	2.78	N/A	N/A	.0000	.00
313384PH6	10,000,000.0000 FEDEF	11/16/2023 RAL HOME LOAI	\$9,811,700.00 N BANK DTD 11/16/	\$9,609,916.67 2022 ZERO CPN 11/1	\$201,783.33 6/2023	2.10	N/A	N/A	.0000	.00
313384PM5	10,000,000.0000 FEDEF	11/20/2023 RAL HOME LOAI	\$9,806,200.00 N BANK DTD 11/21/	\$9,610,416.67 /2022 ZERO CPN 11/2	\$195,783.33 0/2023	2.04	N/A	N/A	.0000	.00
313384PX1	10,000,000.0000 FEDEF	11/30/2023 RAL HOME LOAI	\$9,792,600.00 N BANK DTD 11/30/	\$9,599,588.00 /2022 ZERO CPN 11/3	\$193,012.00 0/2023	2.01	N/A	N/A	.0000	.00
313384QS1	10,000,000.0000 FEDEF	12/19/2023 RAL HOME LOAI	\$9,765,500.00 N BANK DTD 12/19/	\$9,585,300.00 /2022 ZERO CPN 12/1	\$180,200.00 9/2023	1.88	N/A	N/A	.0000	.00
313384RK7	10,000,000.0000 FEDEF	01/05/2024 RAL HOME LOAI	\$9,739,100.00 N BANK DTD 01/05/	\$9,538,286.11 /2023 ZERO CPN 01/0	\$200,813.89 5/2024	2.11	N/A	N/A	.0000	.00
313384TB5	10,000,000.0000 FEDEF	02/14/2024 RAL HOME LOA	\$9,690,000.00 N BANK DTD 02/14/	\$9,513,333.33 /2023 ZERO CPN 02/1	\$176,666.67 4/2024	1.86	N/A	N/A	.0000	.00
SUBTOTAL	290,000,000.0000		\$282,022,350.00	\$278,713,094.25	\$3,309,255.75	1.19			.0000	.00
GOVERNMENT - FACTORED OTHER GOVERNMENT/AGENC 3130AJZJ1	8,888,888.8900	08/25/2023 OME LN BK DTI	\$8,818,222.22 0 08/25/20 0.320 08/2	\$8,887,111.11 25/2023	(\$68,888.89)	(.78)	AA+	AAA	.0000	.00
SUBTOTAL	8,888,888.8900		\$8,818,222.22	\$8,887,111.11	(\$68,888.89)	(.78)			.0000	.00

ACCOUNT: All Accounts Selected * = Trade or Other Activity Pending

Asset ID	Units	Maturity Date	Market Value	Fed Tax Cost	Gain/Loss Amount	<u>%</u>	S & P Rating	Moody`s Rating	Units in Transition	Encumbrd Units
US TREASURY NOTES AND BONE US GOVERNMENT NOTES & B(91282CBR1	ONDS 30,000,000.0000	03/15/2024	\$28,940,700.00	\$28,833,984.38	\$106,715.62	.37	N/A	AAA	.0000	.00
91282CBV2	50,000,000.0000	04/15/2024	DTD 03/15/21 0.250 (\$48,068,500.00 DTD 04/15/21 0.375 (\$47,956,650.00	\$111,850.00	.23	N/A	ΑΑΑ	.0000	.00
91282CBW0	25,000,000.0000 US TR	04/30/2026 EASURY NOTE	\$22,511,750.00 DTD 04/30/21 0.750 (\$22,852,539.06)4/30/2026	(\$340,789.06)	(1.49)	N/A	ΑΑΑ	.0000	.00
91282CEG2	25,000,000.0000 UNITI	03/31/2024 ED STATES TREA	\$24,415,000.00 ASURY NOTE DTD (\$24,451,799.50 03/31/2022 2.250% 03	(\$36,799.50) 5/31/2024	(.15)	N/A	AAA	.0000	.00
91282CEH0	10,000,000.0000 UNITI	04/15/2025 ED STATES TRE	\$9,592,200.00 ASURY NOTES DTD	\$9,692,187.50 04/15/2022 2.625% ((\$99,987.50) 04/15/2025	(1.03)	N/A	AAA	.0000	.00
91282CEQ0	20,000,000.0000 UNITI	05/15/2025 ED STATES TRE	\$19,210,200.00 ASURY NOTES DTD	\$19,395,616.60 05/15/2022 2.750% ((\$185,416.60))5/15/2025	(.96)	N/A	AAA	.0000	.00
91282CEU1	10,000,000.0000 UNITI	06/15/2025 ED STATES TRE	\$9,619,100.00 ASURY NOTES DTD	\$9,680,085.00 06/15/2022 2.875% ((\$60,985.00))6/15/2025	(.63)	N/A	AAA	.0000	.00
91282CFN6	25,000,000.0000 UNITI	09/30/2024 ED STATES TRE	\$24,672,000.00 ASURY NOTES DTD	\$25,052,734.38 09/30/2022 4.250% ((\$380,734.38) 09/30/2024	(1.52)	N/A	AAA	.0000	.00
9128284M9	25,000,000.0000 US TR	04/30/2025 EASURY NOTE	\$24,074,250.00 DTD 04/30/18 2.875 (\$24,395,786.25)4/30/2025	(\$321,536.25)	(1.32)	N/A	ΑΑΑ	.0000	.00
9128285C0	25,000,000.0000 US TR	09/30/2025 EASURY NOTE	\$24,061,500.00 DTD 09/30/18 3.000 (\$24,364,795.50 99/30/2025	(\$303,295.50)	(1.24)	N/A	ΑΑΑ	.0000	.00
9128286G0	50,000,000.0000 US TR	02/29/2024 EASURY NOTE	\$49,013,500.00 DTD 02/28/19 2.375 (\$49,014,216.00)2/29/2024	(\$716.00)	.00	N/A	AAA	.0000	.00
9128286R6	75,000,000.0000 US TR	04/30/2024 EASURY NOTE	\$73,063,500.00 DTD 04/30/19 2.250 (\$73,183,593.76)4/30/2024	(\$120,093.76)	(.16)	N/A	AAA	.0000	.00
9128286Z8	25,000,000.0000 US TR	06/30/2024 EASURY NOTE	\$24,112,250.00 DTD 07/01/19 1.750 (\$24,132,783.75 06/30/2024	(\$20,533.75)	(.09)	N/A	AAA	.0000	.00
SUBTOTAL	395,000,000.0000		\$381,354,450.00	\$383,006,771.68	(\$1,652,321.68)	(.43)			.0000	.00
GOVERNMENT AGENCY FHLMC 3134GWX50	25,000,000.0000	10/20/2023	\$24,605,500.00 Pa	\$25,000,000.00 age 5	(\$394,500.00)	(1.58)	N/A	AAA	.0000	.00

General Reporting From Month End 06/30/2023

07/05/2023 01:43:40 PM PDT

ACCOUNT: All Accounts Selected * = Trade or Other Activity Pending

Asset ID	Units	Maturity Date	Market Value	Fed Tax Cost	Gain/Loss Amount	%	S & P Rating	Moody`s Rating	Units in Transition	Encumbrd Units
	FED H	OME LN MTG CO	ORP MED TERM NOT	ГЕ						
3134GW6E1	40,000,000.0000 FED H	11/02/2023 OME LN MTG CO	\$39,320,800.00 DRP DTD 11/02/20 0.3	\$40,000,000.00 320 11/02/2023	(\$679,200.00)	(1.70)	N/A	AAA	.0000	.00
3134GW7K6	20,000,000.0000 FED H	11/03/2023 OME LN MTG CO	\$19,645,000.00 DRP DTD 11/03/20 0.3	\$19,982,349.00 300 11/03/2023	(\$337,349.00)	(1.69)	N/A	AAA	.0000	.00
3134GXAY0	20,000,000.0000 FED H	11/13/2023 OME LN MTG CO	\$19,634,000.00 DRP DTD 11/13/20 0.3	\$19,988,800.00 300 11/13/2023	(\$354,800.00)	(1.77)	N/A	AAA	.0000	.00
3134GXA61	500,000.0000 FEDEI	12/30/2024 RAL HOME LOAN	\$490,695.00 N MORTGAGE CORP	\$500,000.00 MEDIUM TERM N	(\$9,305.00) NOTE	(1.86)	AA+	AAA	.0000	.00
3134GXBL7	5,000,000.0000 FED H	11/16/2023 OME LN MTG CO	\$4,898,800.00 DRP DTD 11/16/20 0.3	\$5,002,500.00 800 11/16/2023	(\$103,700.00)	(2.07)	N/A	AAA	.0000	.00
3134GXE26	20,000,000.0000 FEDEI	09/12/2025 RAL HOME LOAN	\$19,414,800.00 N MORTGAGE CORP	\$20,000,000.00 MEDIUM TERM N	(\$585,200.00) NOTE	(2.93)	AA+	AAA	.0000	.00
3134GXE42	20,000,000.0000 FEDEI	07/07/2025 RAL HOME LOAN	\$19,384,800.00 N MORTGAGE CORP	\$20,000,000.00 MEDIUM TERM N	(\$615,200.00) NOTE	(3.08)	AA+	AAA	.0000	.00
3134GXF58	20,000,000.0000 FEDEI	07/11/2024 RAL HOME LOAN	\$19,568,600.00 N MORTGAGE CORP	\$20,000,000.00 MEDIUM TERM N	(\$431,400.00) NOTE	(2.16)	AA+	AAA	.0000	.00
3134GXQ64	20,000,000.0000 FEDEI	08/08/2025 RAL HOME LOAN	\$19,516,000.00 N MORTGAGE CORF	\$20,000,000.00 MEDIUM TERM N	(\$484,000.00) NOTE	(2.42)	AA+	AAA	.0000	.00
3134GXRG1	20,000,000.0000 FEDEI	05/12/2025 RAL HOME LOAN	\$19,276,000.00 N MORTGAGE CORF	\$19,829,000.00 MEDIUM TERM N	(\$553,000.00) NOTE	(2.79)	AA+	AAA	.0000	.00
3134GXS47	5,000,000.0000 FEDE	08/28/2025 RAL HOME LOAN	\$4,900,350.00 N MORTGAGE CORF	\$5,000,000.00 P DTD 08/31/2022 4.	(\$99,650.00) 200% 08/28/2025	(1.99)	AA+	AAA	.0000	.00
3134GXZA5	2,375,000.0000 FEDE	06/30/2025 RAL HOME LOAN	\$2,297,456.25 N MORTGAGE CORF	\$2,375,000.00 MEDIUM TERM N	(\$77,543.75) NOTE	(3.27)	AA+	AAA	.0000	.00
3134GX2C7	10,000,000.0000 FEDE	09/29/2025 RAL HOME LOAN	\$9,790,500.00 N MORTGAGE CORF	\$10,000,000.00 MEDIUM TERM N	(\$209,500.00) NOTE	(2.10)	AA+	AAA	.0000	.00
3134GX5M2	4,250,000.0000 FEDE	07/25/2024 RAL HOME LOAN	\$4,218,337.50 N MORTGAGE CORF	\$4,250,000.00 MEDIUM TERM N	(\$31,662.50) NOTE	(.75)	AA+	AAA	.0000	.00
3134GX6T6	5,000,000.0000	10/25/2024	\$4,955,300.00	\$5,000,000.00	(\$44,700.00)	(.89)	AA+	AAA	.0000	.00

ACCOUNT: All Accounts Selected

* = Trade or Other Activity Pending

Asset ID	Units	Maturity Date	Market Value	Fed Tax Cost	Gain/Loss Amount	%	S & P Rating	Moody`s Rating	Units in Transition	Encumbrd Units
	FEDER	AL HOME LOAN	MORTGAGE CORP	MEDIUM TERM N	OTE					
3134GX6U3	5,000,000.0000 FEDER	10/17/2024 AL HOME LOAN	\$4,952,800.00 MORTGAGE CORP	\$5,000,000.00 MEDIUM TERM N	(\$47,200.00) OTE	(.94)	AA+	AAA	.0000	.00
3134GY4B5	5,000,000.0000 FEDER	08/26/2024 AL HOME LOAN	\$4,958,600.00 I MORTGAGE CORP	\$5,000,000.00 MEDIUM TERM N	(\$41,400.00) OTE	(.83)	AA+	AAA	.0000	.00
3134GY6Z0	1,770,000.0000 FEDER	03/22/2024 AL HOME LOAN	\$1,761,327.00 MORTGAGE CORP	\$1,770,000.00 MEDIUM TERM N	(\$8,673.00) OTE	(.49)	AA+	AAA	.0000	.00
3134GY7F3	10,000,000.0000 FEDER	09/27/2024 AL HOME LOAN	\$9,929,100.00 I MORTGAGE CORP	\$10,000,000.00 MEDIUM TERM N	(\$70,900.00) OTE	(.71)	AA+	AAA	.0000	.00
3137EAEV7	1,405,000.0000 FED H0	08/24/2023 DME LN MTG CC	\$1,395,165.00 DRP DTD 08/21/20 0.2	\$1,357,723.16 50 08/24/2023	\$37,441.84	2.76	AA+	AAA	.0000	.00
3137EAEZ8	10,000,000.0000 FED H0	11/06/2023 DME LN MTG CC	\$9,827,100.00 DRP DTD 11/05/20 0.2	\$9,599,410.00 50 11/06/2023	\$227,690.00	2.37	AA+	ААА	.0000	.00
3137EAFA2	2,538,000.0000 FED H0	12/04/2023 OME LN MTG CC	\$2,483,179.20 DRP DTD 12/04/20 0.2	\$2,434,525.74 50 12/04/2023	\$48,653.46	2.00	AA+	AAA	.0000	.00
FNMA 3135GADD0	775,000.0000 FEDER	12/20/2023 AL NATIONAL N	\$772,589.75 MORTGAGE ASSN D	\$775,000.00 TD 12/20/2022 5.000	(\$2,410.25))% 12/20/2023	(.31)	N/A	N/A	.0000	.00
3135GADK4	3,315,000.0000 FEDER	12/27/2023 AL NATIONAL N	\$3,305,684.85 MORTGAGE ASSN D	\$3,315,000.00 TD 12/27/2022 5.000	(\$9,315.15) 0% 12/27/2023	(.28)	N/A	N/A	.0000	.00
3135GADP3	10,000,000.0000 FEDER	12/15/2023 AL NATIONAL N	\$9,965,200.00 MORTGAGE ASSN D	\$10,000,000.00 TD 12/15/2022 5.000	(\$34,800.00) 0% 12/15/2023	(.35)	N/A	N/A	.0000	.00
3135G03U5	10,391,000.0000 FED NA	04/22/2025 ATL MTG ASSN I	\$9,609,804.62 DTD 04/24/20 0.625 0	\$9,706,077.24 4/22/2025	(\$96,272.62)	(.99)	AA+	AAA	.0000	.00
3135G06V0	5,000,000.0000 FEDER	08/28/2025 AL NATIONAL N	\$4,886,900.00 MORTGAGE ASSN D	\$4,923,750.00 TD 08/30/2022 4.125	(\$36,850.00) 5% 08/28/2025	(.75)	AA+	AAA	.0000	.00
OTHER GOVERNMENT/AGENC 3130AJTN9	10,000,000.0000	07/21/2023 DME LN BK DTD	\$9,972,000.00 07/21/20 0.430 07/21/	\$10,000,000.00 /2023	(\$28,000.00)	(.28)	AA+	ΑΑΑ	.0000	.00
3130ALJ70	35,000,000.0000	03/12/2024	\$33,723,550.00	\$34,999,000.00	(\$1,275,450.00)	(3.64)	AA+	AAA	.0000	.00

General Reporting From Month End 06/30/2023

07/05/2023 01:43:40 PM PDT

ACCOUNT: All Accounts Selected * = Trade or Other Activity Pending

Asset ID	Units	Maturity Date	Market Value	Fed Tax Cost	Gain/Loss Amount	%	S & P Rating	Moody`s Rating	Units in Transition	Encumbrd Units
	FED H	OME LN BK DTE	0 03/12/21 0.400 03/1	2/2024						
3130ALTJ3	10,000,000.0000 FED H	04/08/2024 OME LN BK DTE	\$9,607,500.00 0 04/08/21 0.375 04/0	\$10,000,000.00 8/2024	(\$392,500.00)	(3.93)	AA+	AAA	.0000	.00
3130ALTY0	25,000,000.0000 FED H	05/17/2024 OME LN BK DTE	\$23,853,000.00 0 04/08/21 0.400 05/1	\$25,000,000.00 7/2024	(\$1,147,000.00)	(4.59)	AA+	AAA	.0000	.00
3130ALVY7	10,000,000.0000 FED H	04/15/2024 OME LN BK DTE	\$9,600,300.00 0 04/15/21 0.400 04/1	\$10,000,000.00 5/2024	(\$399,700.00)	(4.00)	AA+	AAA	.0000	.00
3130ALXQ2	10,000,000.0000 FED H	04/29/2024 OME LN BK DTE	\$9,575,700.00 0 04/29/21 0.500 04/2	\$10,000,000.00 9/2024	(\$424,300.00)	(4.24)	AA+	AAA	.0000	.00
3130ALX74	4,450,000.0000 FED H	04/22/2024 OME LN BK DTE	\$4,269,864.00 0 04/22/21 0.450 04/2	\$4,449,876.88 2/2024	(\$180,012.88)	(4.05)	AA+	AAA	.0000	.00
3130AMHH8	7,105,000.0000 FED H	08/01/2024 Ome ln BK dte	\$6,723,106.25 0 06/01/21 0.410 08/0	\$7,105,000.00 1/2024	(\$381,893.75)	(5.38)	AA+	AAA	.0000	.00
3130AMPY2	10,000,000.0000 FED H	08/14/2024 Ome ln BK dte	\$9,458,300.00 0 06/21/21 0.510 08/1	\$10,000,000.00 4/2024	(\$541,700.00)	(5.42)	AA+	AAA	.0000	.00
3130AMP55	20,000,000.0000 FED H	08/08/2024 OME LN BK DTE	\$18,928,600.00 0 06/15/21 0.505 08/0	\$20,000,000.00 8/2024	(\$1,071,400.00)	(5.36)	AA+	AAA	.0000	.00
3130AMP63	10,000,000.0000 FED H	06/21/2024 OME LN BK SER	\$9,523,000.00 .0000	\$10,000,000.00	(\$477,000.00)	(4.77)	AA+	AAA	.0000	.00
3130AMSF0	10,000,000.0000 FED H	06/28/2024 OME LN BK SER	\$9,505,600.00 .0000	\$10,000,000.00	(\$494,400.00)	(4.94)	AA+	AAA	.0000	.00
3130AMT85	5,000,000.0000 FED H	06/28/2024 OME LN BK SER	\$4,752,800.00 .0001	\$5,000,000.00	(\$247,200.00)	(4.94)	AA+	AAA	.0000	.00
3130AMVJ8	5,000,000.0000 FED H	06/28/2024 OME LN BK SER	\$4,750,400.00 .0000	\$5,000,000.00	(\$249,600.00)	(4.99)	AA+	AAA	.0000	.00
3130AMXL1	10,000,000.0000 FED H	07/15/2024 OME LN BK DTE	\$9,495,100.00 0 07/15/21 0.500 07/1	\$10,000,000.00 5/2024	(\$504,900.00)	(5.05)	AA+	AAA	.0000	.00
3130AM3L4	10,000,000.0000 FED H	07/05/2024 OME LN BK DTE	\$9,507,300.00 0 05/12/21 0.500 07/0	\$10,000,000.00 5/2024	(\$492,700.00)	(4.93)	AA+	AAA	.0000	.00
3130ANGW4	14,685,000.0000	11/15/2024	\$13,732,384.05	\$13,442,913.33	\$289,470.72	2.15	AA+	AAA	.0000	.00

ACCOUNT: All Accounts Selected * = Trade or Other Activity Pending

Asset ID	Units	Maturity Date	Market Value	Fed Tax Cost	Gain/Loss Amount	%	S & P Rating	Moody`s Rating	Units in Transition	Encumbrd Units
	FEDE	RAL HOME LOA	N BANK DTD 08/16/2	2021 0.500% 11/15/2	024					
3130ANPS3	20,000,000.0000 FED F	10/25/2024 IOME LN BK DTI	\$18,765,600.00 D 09/01/21 0.575 10/2	\$20,000,000.00 5/2024	(\$1,234,400.00)	(6.17)	AA+	ΑΑΑ	.0000	.00
3130ANQF0	20,000,000.0000 FED H	10/30/2024 IOME LN BK SER	\$18,760,200.00 0000	\$20,000,000.00	(\$1,239,800.00)	(6.20)	AA+	AAA	.0000	.00
3130ANS84	20,000,000.0000 FED F	11/01/2024 IOME LN BK DTI	\$18,745,000.00 D 09/08/21 0.550 11/0	\$20,000,000.00 1/2024	(\$1,255,000.00)	(6.28)	AA+	AAA	.0000	.00
3130ANUE8	25,000,000.0000 FED F	11/08/2024 IOME LN BK DTI	\$23,412,500.00 D 09/16/21 0.550 11/0	\$25,000,000.00 8/2024	(\$1,587,500.00)	(6.35)	AA+	AAA	.0000	.00
3130ANV49	20,000,000.0000 FED F	11/15/2024 IOME LN BK DTI	\$18,732,800.00 D 09/22/21 0.615 11/1:	\$20,000,000.00 5/2024	(\$1,267,200.00)	(6.34)	AA+	AAA	.0000	.00
3130ANV56	20,000,000.0000 FED H	11/15/2024 IOME LN BK DTI	\$18,735,400.00 0 09/22/21 0.625 11/1:	\$20,000,000.00 5/2024	(\$1,264,600.00)	(6.32)	AA+	AAA	.0000	.00
3130AN2S8	20,000,000.0000 FED H	09/03/2024 IOME LN BK DTI	\$18,880,400.00 0 07/12/21 0.570 09/01	\$20,000,000.00 3/2024	(\$1,119,600.00)	(5.60)	AA+	AAA	.0000	.00
3130AN3M0	25,000,000.0000 FED F	09/06/2024 IOME LN BK DTI	\$23,595,750.00 0 07/14/21 0.580 09/00	\$25,000,000.00 5/2024	(\$1,404,250.00)	(5.62)	AA+	AAA	.0000	.00
3130AN3N8	15,000,000.0000 FED H	09/11/2024 IOME LN BK DTI	\$14,151,750.00 0 07/20/21 0.600 09/1	\$15,000,000.00 1/2024	(\$848,250.00)	(5.66)	AA+	AAA	.0000	.00
3130APAN5	25,000,000.0000 FED H	12/13/2024 IOME LN BK DTI	\$23,343,750.00 0 10/21/21 0.610 12/11	\$25,000,000.00 3/2024	(\$1,656,250.00)	(6.63)	AA+	AAA	.0000	.00
3130APNN1	20,000,000.0000 FED H	11/01/2024 IOME LN BK DTI	\$18,833,600.00 D 11/01/21 0.900 11/0	\$20,000,000.00 1/2024	(\$1,166,400.00)	(5.83)	AA+	AAA	.0000	.00
3130APQU2	5,000,000.0000 FED H	11/22/2023 IOME LN BK DTI	\$4,904,850.00 0 11/22/21 0.650 11/22	\$5,000,000.00 2/2023	(\$95,150.00)	(1.90)	AA+	AAA	.0000	.00
3130APQ81	5,000,000.0000 FED H	11/08/2024 IOME LN BK DTI	\$4,711,400.00 0 11/08/21 1.000 11/08	\$5,000,000.00 8/2024	(\$288,600.00)	(5.77)	AA+	AAA	.0000	.00
3130APU29	10,835,000.0000 FED F	11/09/2023 IOME LN BK DTI	\$10,644,954.10 0 11/12/21 0.500 11/09	\$10,420,951.31 9/2023	\$224,002.79	2.15	AA+	AAA	.0000	.00
3130APXH3	15,000,000.0000	11/27/2023	\$14,713,800.00	\$14,624,000.00	\$89,800.00	.61	AA+	AAA	.0000	.00

ACCOUNT: All Accounts Selected * = Trade or Other Activity Pending

Asset ID	Units	Maturity Date	Market Value	Fed Tax Cost	Gain/Loss Amount	%	S & P Rating	Moody`s Rating	Units in Transition	Encumbrd Units
	FED H	IOME LN BK DTE	0 11/29/21 0.800 11/27	7/2023						
3130AQ6F5	20,000,000.0000 FED H	12/28/2023 IOME LN BK DTE	\$19,539,000.00 0 12/28/21 0.800 12/28	\$20,000,000.00 8/2023	(\$461,000.00)	(2.31)	AA+	AAA	.0000	.00
3130ARHG9	24,470,000.0000 FEDE	02/28/2024 RAL HOME LOAN	\$23,939,735.10 N BANK DTD 03/25/2	\$23,912,301.78 2022 2.125% 02/28/20	\$27,433.32 24	.11	AA+	AAA	.0000	.00
3130ARYU9	10,000,000.0000 FEDE	02/23/2024 RAL HOME LOAN	\$9,832,900.00 N BANK DTD 05/23/2	\$10,000,000.00 2022 3.000% 02/23/20	(\$167,100.00)	(1.67)	AA+	AAA	.0000	.00
3130ASHB8	10,000,000.0000 FEDE	06/30/2025 RAL HOME LOAN	\$9,764,600.00 N BANK DTD 06/30/2	\$10,000,000.00 2022 4.000% 06/30/20	(\$235,400.00)	(2.35)	AA+	AAA	.0000	.00
3130ASKE8	15,000,000.0000 FEDE	12/28/2023 RAL HOME LOAN	\$14,834,700.00 N BANK DTD 06/28/2	\$15,000,000.00 2022 3.300% 12/28/20	(\$165,300.00)	(1.10)	AA+	AAA	.0000	.00
3130AST33	10,000,000.0000 FEDE	08/01/2023 RAL HOME LOAN	\$9,981,000.00 N BANK DTD 07/29/2	\$10,000,000.00 2022 3.125% 08/01/20	(\$19,000.00)	(.19)	AA+	AAA	.0000	.00
3130ASXD6	5,000,000.0000 FEDE	08/28/2023 RAL HOME LOAN	\$4,983,000.00 N BANK DTD 08/30/2	\$5,000,000.00 2022 3.350% 08/28/20	(\$17,000.00)	(.34)	N/A	AAA	.0000	.00
3130ASYL7	240,000.0000 FEDE	08/28/2024 RAL HOME LOAN	\$235,156.80 N BANK DTD 08/30/2	\$235,800.00 2022 3.750% 08/28/20	(\$643.20)	(.27)	AA+	AAA	.0000	.00
3130AS7E3	1,000,000.0000 FEDE	12/16/2024 RAL HOME LOAN	\$969,570.00 N BANK DTD 06/16/2	\$965,488.00 2022 3.250% 12/16/20	\$4,082.00	.42	AA+	AAA	.0000	.00
3130ATMF1	3,530,000.0000 FEDE	10/28/2024 RAL HOME LOAN	\$3,497,594.60 N BANK DTD 10/28/2	\$3,530,000.00 2022 5.050% 10/28/20	(\$32,405.40)	(.92)	AA+	AAA	.0000	.00
3130ATTN7	10,000,000.0000 FEDE	10/17/2024 RAL HOME LOAN	\$9,903,900.00 N BANK DTD 11/02/2	\$10,000,000.00 2022 5.000% 10/17/20	(\$96,100.00)	(.96)	AA+	AAA	.0000	.00
3130ATT31	33,840,000.0000 FEDE	10/03/2024 RAL HOME LOAN	\$33,487,048.80 N BANK DTD 10/28/2	\$33,966,561.60 2022 4.500% 10/03/20	(\$479,512.80) 124	(1.41)	AA+	AAA	.0000	.00
3130ATVJ3	10,000,000.0000 FEDE	12/06/2023 RAL HOME LOAN	\$9,981,800.00 N BANK DTD 11/07/2	\$10,000,000.00 2022 5.000% 12/06/20	(\$18,200.00)	(.18)	AA+	AAA	.0000	.00
3130ATVP9	5,560,000.0000 FEDE	11/09/2023 RAL HOME LOAN	\$5,545,655.20 N BANK DTD 11/09/2	\$5,561,134.24 2022 4.875% 11/09/20	(\$15,479.04)	(.28)	N/A	AAA	.0000	.00
3130ATYA9	5,000,000.0000	12/15/2023	\$4,986,650.00	\$5,000,000.00	(\$13,350.00)	(.27)	N/A	AAA	.0000	.00

Page 10

Exhibit 1

ACCOUNT: All Accounts Selected

* = Trade or Other Activity Pending

Asset ID	Units	Maturity Date	Market Value	Fed Tax Cost	Gain/Loss Amount	%	S & P Rating	Moody`s Rating	Units in Transition	Encumbrd Units
	FEDE	RAL HOME LOAN	N BANK DTD 12/15/2	022 5.000% 12/15/202:	3					
3130AT5Y9	10,000,000.0000 FEDE	08/28/2023 RAL HOME LOAN	\$9,971,100.00 N BANK DTD 08/29/2	\$9,919,530.00 022 3.510% 08/28/202	\$51,570.00 3	.52	N/A	AAA	.0000	.00
3130AUDH4	7,000,000.0000 FEDE	12/22/2023 RAL HOME LOAN	\$6,979,280.00 N BANK DTD 12/22/2	\$7,000,000.00 022 4.750% 12/22/202:	(\$20,720.00)	(.30)	N/A	AAA	.0000	.00
3130AUU28	10,000,000.0000 FEDE	02/08/2024 RAL HOME LOAN	\$9,956,400.00 N BANK DTD 02/08/2	\$10,000,000.00 023 5.000% 02/08/2024	(\$43,600.00) 4	(.44)	N/A	AAA	.0000	.00
3130AU2H6	5,000,000.0000 FEDE	12/01/2023 RAL HOME LOAN	\$4,987,050.00 N BANK DTD 12/01/2	\$4,999,750.00 022 4.875% 12/01/2023	(\$12,700.00) 3	(.25)	N/A	AAA	.0000	.00
3130AU2Q6	5,000,000.0000 FEDE	12/19/2023 RAL HOME LOAN	\$4,989,750.00 N BANK DTD 12/19/2	\$5,003,993.30 022 5.000% 12/19/202:	(\$14,243.30) 3	(.28)	N/A	AAA	.0000	.00
3130AU4F8	8,610,000.0000 FEDE	09/27/2023 RAL HOME LOAN	\$8,595,449.10 N BANK DTD 12/27/2	\$8,610,000.00 022 4.875% 09/27/202:	(\$14,550.90) 3	(.17)	N/A	N/A	.0000	.00
3130A3DL5	1,025,000.0000 FED H	09/08/2023 IOME LN BK DTI	\$1,019,096.00 0 10/17/14 2.375 09/08	\$1,005,709.50 /2023	\$13,386.50	1.33	AA+	AAA	.0000	.00
3133EL3E2	10,000,000.0000 FED F	08/10/2023 ARM CREDIT BK	\$9,941,600.00 DTD 08/10/20 0.320	\$10,000,000.00 08/10/2023	(\$58,400.00)	(.58)	AA+	AAA	.0000	.00
3133EMCQ3	10,000,000.0000 FED F	10/13/2023 ARM CREDIT BK	\$9,850,700.00 DTD 10/13/20 0.280	\$9,993,500.00 10/13/2023	(\$142,800.00)	(1.43)	AA+	AAA	.0000	.00
3133EMMN9	5,000,000.0000 FED F	01/11/2024 ARM CREDIT BK	\$4,858,550.00 DTD 01/11/21 0.190	\$4,993,900.00 01/11/2024	(\$135,350.00)	(2.71)	AA+	AAA	.0000	.00
3133EM6N7	3,540,000.0000 FED F	09/27/2023 ARM CREDIT BK	\$3,496,847.40 DTD 09/27/21 0.170	\$3,512,830.50 09/27/2023	(\$15,983.10)	(.45)	AA+	AAA	.0000	.00
3133ENYF1	900,000.0000 FEDE	12/07/2023 RAL FARM CRED	\$888,903.00 DIT BANK DTD 06/07.	\$879,525.00 /2022 2.720% 12/07/20	\$9,378.00	1.07	AA+	AAA	.0000	.00
3133EN2X7	10,000,000.0000 FEDE	02/23/2024 RAL FARM CRED	\$9,955,900.00 DIT BANK DTD 11/23	\$10,000,000.00 /2022 5.040% 02/23/20	(\$44,100.00) 024	(.44)	AA+	AAA	.0000	.00
3133EPBH7	35,000,000.0000 FEDE	02/21/2025 RAL FARM CRED	\$34,779,500.00 DIT BANK DTD 02/21	\$35,245,760.00 /2023 4.750% 02/21/20	(\$466,260.00) 025	(1.32)	AA+	AAA	.0000	.00
3133EPCW3	15,000,000.0000	03/10/2025	\$14,972,700.00	\$15,207,750.00	(\$235,050.00)	(1.55)	AA+	AAA	.0000	.00

ACCOUNT: All Accounts Selected * = Trade or Other Activity Pending

Asset ID	Units	Maturity Date	Market Value	Fed Tax Cost	Gain/Loss Amount	%	S & P Rating	Moody`s Rating	Units in Transition	Encumbrd Units
	FEDER	AL FARM CRE	DIT BANK DTD 03/	10/2023 5.000% 03/10	/2025					
3133EPDW2	25,000,000.0000 FEDER	03/21/2025 AL FARM CRE	\$24,575,250.00 DIT BANK DTD 03/2	\$24,991,950.00 21/2023 4.125% 03/21	(\$416,700.00) /2025	(1.67)	AA+	AAA	.0000	.00
3133EPMU6	10,000,000.0000 FEDER	06/15/2026 AL FARM CRE	\$9,909,700.00 DIT BANK DTD 06/	\$9,985,200.00 15/2023 4.250% 06/15	(\$75,500.00) 5/2026	(.76)	AA+	AAA	.0000	.00
SUBTOTAL	1,109,109,000.0000		\$1,074,884,733.57	\$1,105,371,560.58	(\$30,486,827.01)	(2.76)			.0000	.00
MUNICIPAL - TAX EXEMPT GENERAL OBLIGATION 073851FR3	210,000.0000 BEARD	05/01/2024 SLEY CA SCH	\$206,776.50 DIST REF	\$219,263.10	(\$12,486.60)	(5.69)	AA	N/A	.0000	.00
413198BN1	25,000.0000 HARMO	08/01/2023 ONY CA UN SC	\$25,015.25 H DIST SER C	\$27,305.50	(\$2,290.25)	(8.39)	AA+	N/A	.0000	.00
54438CWX6	100,000.0000 LOS AN	08/01/2023 NGELES CA CM	\$99,996.00 NTY CLG DIST 200	\$103,504.00 8 ELECTION-SER J	(\$3,508.00)	(3.39)	AA+	AAA	.0000	.00
713575VK1	170,000.0000 PERAL	08/01/2023 TA CA CMNTY	\$170,207.40 CLG DIST REF-SE	\$188,239.30 R B	(\$18,031.90)	(9.58)	AA-	A3	.0000	.00
713575WU8	100,000.0000 PERAL	08/01/2023 TA CA CMNTY	\$100,128.00 CLG DIST SER E-1	\$110,740.00	(\$10,612.00)	(9.58)	AA-	N/A	.0000	.00
75845MEA6	80,000.0000 REEF-S	08/01/2023 SUNSET CA UN	\$79,965.60 IF SCH DIST CIBS	\$85,025.60	(\$5,060.00)	(5.95)	AA	N/A	.0000	.00
799038LN2	100,000.0000 SAN M	09/01/2023 ATEO CNTY C	\$100,280.00 ALIFORNIA CMNT	\$103,981.00 Y CLG GENERAL O	(\$3,701.00) BLIGATION	(3.56)	AAA	AAA	.0000	.00
799055PA0	110,000.0000 SAN M	08/01/2023 ATEO CA FOST	\$110,155.10 TER CITY SCH D RE	\$116,983.90 EF	(\$6,828.80)	(5.84)	AA+	AAA	.0000	.00
836407CP9	135,000.0000 S BAY	08/01/2023 CA UNION SCH	\$134,981.10 I DIST HUMBOL SI	\$143,155.35 ER A	(\$8,174.25)	(5.71)	AA	N/A	.0000	.00
OTHER REVENUE 17132EAH7	100,000.0000 CHULA	05/01/2024 VISTA CA MU	\$100,715.00 INI FING AUTH RE	\$110,320.00 F	(\$9,605.00)	(8.71)	AA-	N/A	.0000	.00
317075FB0	125,000.0000	05/01/2024	\$127,150.00	\$142,336.25	(\$15,186.25)	(10.67)	AA	A2	.0000	.00

ACCOUNT: All Accounts Selected * = Trade or Other Activity Pending

Asset ID	Units	Maturity Date	Market Value	Fed Tax Cost	Gain/Loss Amount	%	S & P Rating	Moody`s Rating	Units in Transition	Encumbrd Units
	FILLN	IORE CA PUBLIC I	FING AUTH FILLMC	RE WTR RECYCLI	NG FING					
378451AJ7	110,000.0000 GLEN	12/01/2023 DALE CA REDEV A	\$110,344.30 AGY SUCCESSO RE	\$120,231.10 F-SUB-CENT GLEN	(\$9,886.80) DALE REDEV PF	(8.22)	AA	N/A	.0000	.00
50420BBU5	255,000.0000 LA QU	09/01/2023 JINTA CA REDEV .	\$255,742.05 AGY SUCCESS REF	\$283,718.10 -LA QUINTA REDE	(\$27,976.05) V PROJ AREAS	(9.86)	N/R	N/A	.0000	.00
544445QN2	115,000.0000 LOS A	05/15/2024 NGELES CA DEPT	\$116,472.00 OF ARPTS A AMT-	\$130,374.35 SENIOR-SER C	(\$13,902.35)	(10.66)	AA	AA2	.0000	.00
544552A44	330,000.0000 LOS A	08/01/2023 NGELES CA HARE	\$330,343.20 BOR DEPT AMT-REF	\$356,915.40 F-PRIVATE ACTIVI	(\$26,572.20) TY-SER A	(7.44)	AA+	AA2	.0000	.00
564547MS3	100,000.0000 MANT	09/01/2023 TECA CA UNIF SCH	\$100,127.00 H DIST SPL T REF-C	\$108,182.00 MNTY FACS DIST #	(\$8,055.00) ¢2000-3	(7.45)	AA	N/A	.0000	.00
59266TNC1	100,000.0000 MET V	07/01/2023 WTR DIST OF STHE	\$100,000.00 RN CA WTRWK REF	\$103,652.00 F-REV-SUB-SER A	(\$3,652.00)	(3.52)	AA+	N/A	.0000	.00
59266TNR8	100,000.0000 MET V	08/01/2023 WTR DIST OF STHE	\$100,000.00 RN CA REF-SUB-SEI	\$105,878.00 R B	(\$5,878.00)	(5.55)	AA+	N/A	.0000	.00
671890AG6	125,000.0000 OAKE	08/01/2023 DALE CA IRR DIST	\$124,837.50 WTR REVENU REF-	\$129,462.50 -SER A	(\$4,625.00)	(3.57)	AA	N/A	.0000	.00
77539WAF4	100,000.0000 ROHN	08/01/2023 ERT PARK CA CM	\$100,108.00 NTY DEV COMM R	\$110,453.00 EF-SER A	(\$10,345.00)	(9.37)	A+	N/A	.0000	.00
797299LF9	450,000.0000 SAN E	10/15/2023 DIEGO CA PUBLIC	\$452,376.00 FACS FINGA REF-B	\$500,845.50 ALLPARK	(\$48,469.50)	(9.68)	AA-	N/A	.0000	.00
79904NFX3	180,000.0000 SAN N	07/15/2023 1ATEO CNTY CA J	\$180,082.80 T PWRS FING CAPI	\$190,818.00 TAL PROJS-SER A	(\$10,735.20)	(5.63)	AA+	AA1	.0000	.00
801577LD7	125,000.0000 SANT	11/15/2023 A CLARA CNTY C.	\$125,880.00 A FING AUTH REF-5	\$134,612.50 SER A	(\$8,732.50)	(6.49)	AA+	N/A	.0000.	.00
80263KAA7	150,000.0000 SANT	08/01/2023 A ROSA CA REDEV	\$150,085.50 V AGY SUCCES REF	\$161,655.00 S-SER A	(\$11,569.50)	(7.16)	AA	N/A	.0000	.00
86460CCC7	190,000.0000 SUCC	04/01/2024 ESSOR AGY RANC	\$192,397.80 CHO MIRAGE RE RE	\$216,033.80 F-MERGED REDEV	(\$23,636.00) PROJ NORTHSI	(10.94) D	AA	N/A	.0000	.00
870474AK9	100,000.0000	09/01/2023	\$100,241.00	\$110,495.00	(\$10,254.00)	(9.28)	AA	N/A	.0000	.00

ACCOUNT: All Accounts Selected

* = Trade or Other Activity Pending

Asset ID	Units	Maturity Date	Market Value	Fed Tax Cost	Gain/Loss Amount	%	S & P Rating	Moody`s Rating	Units in Transition	Encumbrd Units
	SWEE	TWATER CA UN	HIGH SCH DIST REF	2						
89137CAQ5	100,000.0000 TORR	09/01/2023 ANCE CA REDEV	\$100,238.00 AGY SUCCESSO RI	\$110,920.00 EF-TAX ALLOCATI	(\$10,682.00) ON-SER B	(9.63)	A+	N/A	.0000	.00
94274AAH2	100,000.0000 WATS	08/01/2023 ONVILLE CA RE	\$100,115.00 DEV AGY SUCCE RI	\$110,061.00 EF-SER A	(\$9,946.00)	(9.04)	AA	N/A	.0000	.00
CERTIFICATES OF PARTICIPAT	ION									
23884PAY3	100,000.0000	08/01/2023 S CA JT UNIF SCH	\$100,051.00 I DIST YOLO DTD 0	\$108,117.00 8/07/14 4.000 08/01/2	(\$8,066.00) 023	(7.46)	AA	N/A	.0000	.00
428061DJ1	100,000.0000 HESPI	02/01/2024 ERIA CA UNIF SC	\$100,929.00 H DIST COPS REF	\$112,768.00	(\$11,839.00)	(10.50)	AA	N/A	.0000	.00
472467AG4	110,000.0000 JEFFE	08/01/2023 RSON CA UNION	\$110,047.30 HIGH SCH DI COPS	\$120,931.80 -TEACHER AND ST	(\$10,884.50) AFF HSG PRO	(9.00)	AA	N/A	.0000	.00
796815YZ5	100,000.0000 SAN E	10/01/2023 ERNARDINO CN	\$100,469.00 TY CA COPS ARRO	\$111,735.00 WHEAD PROJ-REF-3	(\$11,266.00) SER A	(10.08)	AA	AA2	.0000	.00
79765DW55	100,000.0000 SAN F	04/01/2024 RANCISCO CITY	\$101,380.00 & CNTY CA C MOS	\$113,543.00 CONE CONVENTIO	(\$12,163.00) N CTR EXPANSI	(10.71)	AA+	AA2	.0000	.00
SUBTOTAL	4,495,000.0000		\$4,507,636.40	\$4,902,256.05	(\$394,619.65)	(8.05)			.0000	.00
MUNICIPAL - TAXABLE										
GENERAL OBLIGATION 022555WR3	615,000.0000 ALVO	08/01/2023 RD CA UNIF SCH	\$612,945.90 I DIST TXBL-REF	\$615,000.00	(\$2,054.10)	(.33)	AA	N/A	.0000	.00
13063DJ82	10,000,000.0000 CALIF	10/01/2023 FORNIA ST TXBL	\$9,895,200.00 -BID GROUP A	\$10,145,200.00	(\$250,000.00)	(2.46)	AA-	AA2	.0000	.00
134159ZH8	240,000.0000 CAMF	08/01/2023 BELL CA UNION	\$239,080.80 HIGH SCH DIS TXB	\$240,000.00 SL-REF	(\$919.20)	(.38)	AAA	N/A	.0000	.00
161285RY9	200,000.0000 CHAR	08/01/2023 TER OAK CA UN	\$199,228.00 IIF SCH DIST TXBL-I	\$200,000.00 REF	(\$772.00)	(.39)	AA	N/A	.0000	.00
190335HH5	100,000.0000 COAS	08/01/2023 T CA CMNTY CL	\$99,727.00 G DIST TXBL-ELEC	\$103,606.00 TION 2012-SER C	(\$3,879.00)	(3.74)	AA+	AAl	.0000	.00
190335KX6	715,000.0000	08/01/2023	\$712,304.45	\$715,000.00	(\$2,695.55)	(.38)	AA+	AA1	.0000	.00

ACCOUNT: All Accounts Selected * = Trade or Other Activity Pending

Asset ID	Units	Maturity Date	Market Value	Fed Tax Cost	Gain/Loss Amount	%	S & P Rating	Moody`s Rating	Units in Transition	Encumbrd Units
	COAS	r ca cmnty clo	G DIST TXBL-REF			_				
190335LM9	2,000,000.0000 COAS	08/01/2024 Г CALIFORNIA CI	\$1,912,480.00 MNTY CLG DIST GE	\$1,907,080.00 NERAL OBLIGATION	\$5,400.00	.28	AA+	AA1	.0000	.00
223093VY8	200,000.0000 COVIN	08/01/2023 NA-VLY CA UNIF	\$199,260.00 SCH DIST TXBL-RE	\$200,000 .00 F	(\$740.00)	(.37)	AA	AA3	.0000	.00
231237Q84	465,000.0000 CUPEI	08/01/2023 RTINO CA UNION	\$463,242.30 SCH DIST TXBL-RE	\$465,000.00 F	(\$1,757.70)	(.38)	AA+	N/A	.0000	.00
250375JT0	200,000.0000 DESEF	08/01/2023 RT CMNTY CLG E	\$199,240.00 DIST CA TXBL-REF	\$200,000.00	(\$760.00)	(.38)	AA	AA2	.0000	.00
292533GA8	200,000.0000 ENCIN	08/01/2023 IITAS CA UNION	\$199,282.00 SCH DIST TXBL-REI	\$200,000.00 F-SER A	(\$718.00)	(.36)	AA+	N/A	.0000	.00
345102NR4	1,475,000.0000 FOOTI	08/01/2023 HILL-DE ANZA CA	\$1,469,350.75 ALIFORNIA CMNTY	\$1,435,691.25 GENERAL OBLIGAT	\$33,659.50 ION	2.34	AAA	AAA	.0000	.00
345102PF8	2,215,000.0000 FOOTI	08/01/2024 HILL-DE ANZA CA	\$2,101,879.95 ALIFORNIA CMNTY	\$2,074,214.05 GENERAL OBLIGAT	\$27,665.90 ION	1.33	AAA	AAA	.0000	.00
345102PG6	425,000.0000 FOOTI	08/01/2025 HILL-DE ANZA CA	\$390,439.00 A CMNTY CLGD TXI	\$384,221.30 BL-REF-SER B	\$6,217.70	1.62	AAA	AAA	.0000	.00
357172B53	695,000.0000 FREM	08/01/2023 ONT CA UNION H	\$692,296.45 IIGH SCH DIST TXBI	\$695,000.00 L-REF	(\$2,703.55)	(.39)	AAA	AAA	.0000	.00
359796JT7	150,000.0000 FULLE	08/01/2023 ERTON CA JT UNI	\$149,836.50 ON HIGH SCH TXBL	\$162,523.50 -REF	(\$12,687.00)	(7.81)	AA	N/A	.0000	.00
373385JC8	11,135,000.0000 GEOR	07/01/2024 GIA ST TXBL-SEF	\$10,578,806.75 R B-1	\$11,135,000.00	(\$556,193.25)	(5.00)	AAA	AAA	.0000	.00
378394JE1	310,000.0000 GLEN	08/01/2023 DALE CA CMNTY	\$308,970.80 ' CLG DIST TXBL-RE	\$313,038.00 EF	(\$4,067.20)	(1.30)	AA-	AA2	.0000	.00
378460YU7	930,000.0000 GLEN	09/01/2023 DALE CA UNIF SC	\$922,392.60 CH DIST TXBL-REF	\$930,000.00	(\$7,607.40)	(.82)	AA	AAI	.0000	.00
4212905U7	295,000.0000 HAYW	08/01/2023 /ARD CA UNIF SC	\$294,584.05 CH DIST TXBL-REF	\$322,995.50	(\$28,411.45)	(8.80)	AA	A1	.0000	.00
432272FT4	230,000.0000	09/01/2024	\$218,311.40	\$216,425.40	\$1,886.00	.87	AAA	N/A	.0000	.00

ACCOUNT: All Accounts Selected * = Trade or Other Activity Pending

General Reporting From Month End 06/30/2023 07/05/2023 01:43:40 PM PDT

Asset ID	Units	Maturity Date	Market Value	Fed Tax Cost	Gain/Loss Amount	%	S & P Rating	Moody`s Rating	Units in Transition	Encumbrd Units
	HILLS	BOROUGH CALI	FORNIA SCH DIST (GENERAL OBLIGA	TION					
439413GA7	45,000.0000 HOPE	08/01/2023 CA ELEM SCH D	\$44,831.25 IST TXBL-REF	\$45,000.00	(\$168.75)	(.38)	AA	N/A	.0000	.00
439413GB5	155,000.0000 HOPE	08/01/2024 CA ELEM SCH D	\$147,358.50 IST TXBL-REF	\$155,000.00	(\$7,641.50)	(4.93)	AA	N/A	.0000	.00
444258HQ3	100,000.0000 HUEN	08/01/2024 EME CALIFORNI	\$95,098.00 A ELEM SCH DIST (\$95,170.00 GENERAL OBLIGA	(\$72.00) TION	(.08)	AA	N/A	.0000	.00
542411NY5	450,000.0000 LONG	05/01/2024 BEACH CA CMN	\$436,873.50 ITY CLG DIST TXBI	\$470,605.50 REF	(\$33,732.00)	(7.17)	AA	AA2	.0000	.00
544290JH3	100,000.0000 LOS A	10/01/2024 LTOS CA SCH DI	\$94,581.00 IST TXBL	\$95,380.00	(\$799.00)	(.84)	AA+	N/A	.0000	.00
56781RGR2	550,000.0000 MARI	08/01/2024 N CA CMNTY CL	\$534,666.00 G DIST GENERAL C	\$534,413.00 DBLIGATION	\$253.00	.05	AAA	AAA	.0000	.00
574193TQ1	5,030,000.0000 MARY	08/01/2024 /LAND ST TXBL-	\$4,775,381.40 REF-SER C	\$5,028,658.50	(\$253,277.10)	(5.04)	AAA	AAA	.0000	.00
574193UG1	17,765,000.0000 MARY	03/01/2024 (LAND ST TXBL-	\$17,178,577.35 SER B	\$17,765,000.00	(\$586,422.65)	(3.30)	AAA	AAA	.0000	.00
574193UV8	7,040,000.0000 MARY	08/01/2024 (LAND ST TXBL-	\$6,680,044.80 SECOND SER B	\$7,040,000.00	(\$359,955.20)	(5.11)	AAA	AAA	.0000	.00
586752EU7	100,000.0000 MENI	08/01/2023 OOTA CA UNIF SO	\$99,632.00 CH DIST TXBL-REF	\$100,000.00	(\$368.00)	(.37)	AA	A1	.0000	.00
608406GC2	800,000.0000 MOJA	08/01/2023 VE CA UNIF SCH	\$797,160.00 DIST SCH FA TXBI	\$800,000.00 L-REF-SCH FACS IN	(\$2,840 .00) APT DT 1	(.36)	AA	N/A	.0000	.00
623040NR9	150,000.0000 MOUN	08/01/2024 NT SAN ANTONIC	\$142,459.50 CA CMNTY CLG T	\$150,309.00 XBL-REF	(\$7,849.50)	(5.22)	AA	AA1	.0000	.00
6712054H2	360,000.0000 OAK (08/01/2023 GROVE CA SCH I	\$358,556.40 DIST TXBL-REF	\$360,000.00	(\$1,443.60)	(.40)	AA	AA3	.0000	.00
6712054J8	600,000.0000 OAK (08/01/2024 GROVE CA SCH I	\$567,792.00 DIST TXBL-REF	\$600,000.00	(\$32,208.00)	(5.37)	AA	AA3	.0000	.00
677765GU7	2,050,000.0000	08/01/2023	\$2,044,649.50	\$2,120,630.50	(\$75,981.00)	(3.58)	AA+	AA1	.0000	.00

ACCOUNT: All Accounts Selected

* = Trade or Other Activity Pending

General Reporting From Month End 06/30/2023 07/05/2023 01:43:40 PM PDT

Asset ID	Units	Maturity Date	Market Value	Fed Tax Cost	Gain/Loss Amount	%	S & P Rating	Moody`s Rating	Units in Transition	Encumbrd Units
	OHLC	NE CA CMNTY C	LG DIST TXBL-REF							
677765GV5	115,000.0000 OHLC	08/01/2024 NE CA CMNTY C	\$110,796.75 CLG DIST TXBL-REF	\$117,413.85	(\$6,617.10)	(5.64)	AA+	AA1	.0000	.00
692020T34	550,000.0000 OXNA	08/01/2023 ARD CA SCH DIST	\$547,959.50 TXBL-REF	\$550,000.00	(\$2,040.50)	(.37)	AA	N/A	.0000	.00
697511FA6	400,000.0000 PALO	08/01/2023 MAR CA CMNTY	\$398,476.00 CLG DIST TXBL-RE	\$400,000.00 F	(\$1,524.00)	(.38)	AA	AA2	.0000	.00
724581VZ3	1,145,000.0000 PITTS	08/01/2023 BURG CA UNIF S	\$1,140,442.90 CH DIST TXBL-REF	\$1,145,000.00	(\$4,557.10)	(.40)	AA	N/A	.0000	.00
767032HY4	125,000.0000 RIO C	08/01/2023 A ELEM SCH DIS	\$124,545.00 T TXBL-REF	\$125,000.00	(\$455.00)	(.36)	AA	N/A	.0000	.00
796839BP2	175,000.0000 SAN E	08/01/2023 BERNARDINO CN	\$174,998.25 TY CALIF TXBL	\$176,169.00	(\$1,170.75)	(.66)	AA+	AA1	.0000	.00
797272QN4	1,540,000.0000 SAN E	08/01/2023 DIEGO CA CMNTY	\$1,535,811.20 Y CLG DIST TXBL-RI	\$1,516,809.50 EF-SER A	\$19,001.70	1.25	AAA	AAA	.0000	.00
797272QQ7	255,000.0000 SAN I	08/01/2025 DIEGO CA CMNTY	\$240,908.70 Y CLG DIST TXBL-RI	\$239,557.20 EF-SER A	\$1,351.50	.56	AAA	AAA	.0000	.00
797272RK9	1,000,000.0000 SAN E	08/01/2023 DIEGO CA CMNTY	\$996,360.00 Y CLG DIST TXBL-RI	\$993,105.00 EF	\$3,255.00	.33	AAA	AAA	.0000	.00
797272RL7	130,000.0000 SAN E	08/01/2024 DIEGO CALIFORN	\$123,996.60 NA CMNTY CLG DIS	\$122,112.90 T GENERAL OBLI	\$1,883.70 GATION	1.54	AAA	AAA	.0000	.00
798135E88	100,000.0000 SAN J	09/01/2025 OSE CA TXBL-SE	\$94,512.00 R B	\$93,160.00	\$1,352.00	1.45	AA+	AA1	.0000	.00
799408Z77	2,870,000.0000 SAN F	08/01/2024 AMON VLY CA U	\$2,722,166.30 UNIF SCH DIST TXBI	\$2,706,480.80 L-REF	\$15,685.50	.58	AA+	AA1	.0000	.00
801546QU9	990,000.0000 SANT	08/01/2024 A CLARA CNTY (\$952,934.40 CA TXBL-SER B	\$1,005,922.00	(\$52,987.60)	(5.27)	AAA	N/A	.0000	.00
802385RN6	150,000.0000 SANT	08/01/2023 A MONICA CA CI	\$149,410.50 MNTY CLG DIST TXI	\$150,000.00 BL-REF	(\$589.50)	(.39)	AA+	AA2	.0000	.00
802385RP1	125,000.0000	08/01/2024	\$118,423.75	\$116,176.25	\$2,247.50	1.93	AA+	AA2	.0000	.00

ACCOUNT: All Accounts Selected

* = Trade or Other Activity Pending

Gain/Loss S & P Moody's Units in Encumbrd Maturity Market Fed % Rating Rating Transition Units Date Value Tax Cost Amount Asset ID Units SANTA MONICA CALIFORNIA CMNT CLG DIS GENERAL OBLIGATION \$144,898.50 (\$7,712.55) (5.32)AA+ AA1 .0000 .00 08/01/2024 \$137,185.95 802498YY5 145,000.0000 SANTA MONICA-MALIBU CA UNIF SC TXBL-REF .0000 .00 08/01/2023 \$722,114.50 \$725.000.00 (\$2.885.50) (.40) AA AA3 802598NT5 725,000.0000 SANTA ROSA CA ELEM SCH DIST TXBL-REF-SER B (.40) .0000 .00 08/01/2023 \$722,114.50 \$725,000.00 (\$2,885.50) AA AA2 802615J62 725.000.0000 SANTA ROSA CA HIGH SCH DIST TXBL-REF .0000 .00 \$1.363,080.00 (\$108,593.00) (7.97)AA AA2 1,300,000.0000 08/01/2024 \$1,254,487.00 835569GR9 SONOMA CNTY CA JNR CLG DIST TXBL-REF .00 08/01/2023 \$99,612.00 \$97,602.00 \$2.010.00 2.06 AA-AA2 .0000 845389LN3 100,000.0000 SOUTHWESTERN CALIFORNIA CMNTY CLG GENERAL OBLIGATION .0000 (5.88)AA1 .00 923040GU7 350,000.0000 08/01/2024 \$337,050.00 \$358.113.00 (\$21,063.00) AA+ VENTURA CNTY CA CMNTY CLG DIST TXBL-REF .0000 .00 923040GV5 175,000.0000 08/01/2025 \$164.818.50 \$163,784.25 \$1,034.25 .63 AA+ AA1 VENTURA CNTY CALIFORNIA CMNTY CLG GENERAL OBLIGATION \$572,317.20 \$632,326.50 (\$60,009.30) (9.49) AAA AAA .0000 .00 585,000.0000 06/01/2024 9281097H4 VIRGINIA ST TXBL-REF-SER B (.59) N/A .0000 .00 928346PU3 105.000.0000 08/01/2023 \$104,616.75 \$105,234.15 (\$617.40) AA VISTA CA UNIF SCH DIST TXBL-REF .0000 .00 \$2,361,397.50 (\$130,378.00) (5.52) AA N/A 928346PV1 2,350,000.0000 08/01/2024 \$2,231,019.50 VISTA CA UNIF SCH DIST TXBL-REF \$510,500.00 (2.35)A1 .0000 .00 \$498,510.00 (\$11,990.00) AA-9523472D3 500.000.0000 08/01/2023 W CONTRA COSTA CA UNIF SCH DIS TXBL-REF .0000 .00 \$1,960,000.00 (.39) N/A 08/01/2023 \$1,952,454.00 (\$7,546.00)AA 9523474T6 1,960,000.0000 W CONTRA COSTA CA UNIF SCH DIS TXBL-REF-SER B \$4,149,425.00 \$4.375.000.00 (\$225,575.00) (5.16)AA N/A .0000 .00 9523474U3 4,375,000.0000 08/01/2024 W CONTRA COSTA CA UNIF SCH DIS TXBL-REF-SER B TRANSPORTATION REVENUE (2.49) .0000 .00 115,000.0000 05/15/2025 \$109,258.05 \$112,044.50 (\$2,786.45) AA N/A 683042AJ4 ONTARIO CALIFORNIA INTL AIRPORT AIRPORT REVENUE

General Reporting

From Month End 06/30/2023 07/05/2023 01:43:40 PM PDT

ACCOUNT: All Accounts Selected

* = Trade or Other Activity Pending

Asset ID	Units	Maturity Date	Market Value	Fed Tax Cost	Gain/Loss Amount	<u>%</u>	S & P Rating	Moody`s Rating	Units in Transition	Encumbrd Units
UTILITY REVENUE 088013FF9	125,000.0000 BEVE	06/01/2024 RLY HILLS CALIF	\$119,777.50 ORNIA PUBLIC FING	\$117,882.50 3 WATER REVENUE	\$1,895.00	1.61	AAA	N/A	.0000	.00
088013FG7	205,000.0000 BEVE	06/01/2025 RLY HILLS CALIF	\$188,368.35 ORNIA PUBLIC FING	\$185,966.50 3 WATER REVENUE	\$2,401.85	1.29	AAA	N/A	.0000	.00
283062FD4	690,000.0000 EL DC	01/01/2025 RADO CALIFORN	\$667,581.90 VIA IRR DIST WATER	\$687,302.10 REVENUE	(\$19,720.20)	(2.87)	AA	N/A	.0000	.00
683050BT4	200,000.0000 ONTA	08/01/2023 RIO CALIFORNIA	\$199,310.00 WTR REVENUE WA	\$195,016.00 TER REVENUE	\$4,294.00	2.20	AA	N/A	.0000	.00
77735AAE7	140,000.0000 ROSE	01/01/2025 DALE-RIO BRAVO	\$131,392.80 CALIFORNIA WTR 1	\$133,756.00 WATER REVENUE	(\$2,363.20)	(1.77)	AA	N/A	.0000.	.00
797412DL4	150,000.0000 SAN E	05/01/2024 DIEGO CNTY CALI	\$144,013.50 FORNIA WTR AUTH	\$140,857.50 WATER REVENUE	\$3,156.00	2.24	AAA	AA2	.0000.	.00
916544ES4	435,000.0000 UPPEF	08/01/2023 R SANTA CLARA (\$433,399.20 CALIFORNIA WATER	\$426,108.75 R REVENUE	\$7,290.45	1.71	AA	N/A	.0000	.00
933002AB3	100,000.0000 WALN	06/01/2025 IUT VLY CALIFOI	\$91,541.00 RNIA WTR DIST WTR	\$89,777.00 WATER REVENUE	\$1,764.00	1.96	AA+	N/A	.0000	.00
OTHER REVENUE 010831DS1	100,000.0000 ALAM	06/01/2025 EDA CNTY CALII	\$96,449.00 Fornia revenue be	\$100,550.00 ONDS	(\$4,101.00)	(4.08)	AA+	AA1	.0000	.00
03255LJA8	500,000.0000 ANAH	07/01/2024 EIM CA PUBLIC F	\$476,670.00 FING AUTH LE TXBL	\$501,975.00 -WORKING CAPITAI	(\$25,305.00) L FINANCE-S	(5.04)	AA	Al	.0000	.00
072024WQ1	320,000.0000 BAY A	04/01/2025 AREA CA TOLL AU	\$303,571.20 JTH TOLL BRI TXBL	\$311,392.00 -REF-SAN FRANCIS((\$7,820.80) CO BAY ARE	(2.51)	AA	AA3	.0000	.00
106293CH4	100,000.0000 BREA	08/01/2023 CA REDEV AGY S	\$99,767.00 SUCCESSOR AG TXB	\$102,449.00 L-REF-TAX ALLOCA	(\$2,682.00) ATION-REDEV	(2.62)	AA-	N/A	.0000	.00
119174AB6	1,025,000.0000 BUEN	07/01/2023 A CALIFORNIA PI	\$1,025,000.00 ENSION OBLIG REVE	\$998,153.00 ENUE BONDS	\$26,847.00	2.69	AA+	N/A	.0000	.00
13034AL40	625,000.0000 CALIF	10/01/2023 ORNIA STATE IN	\$617,093.75 FRASTR & ECON DE'	\$603,418.75 V REVENUE BONDS	\$13,675.00	2.27	AAA	N/A	.0000	.00

ACCOUNT: All Accounts Selected

* = Trade or Other Activity Pending

Asset ID	Units	Maturity Date	Market Value	Fed Tax Cost	Gain/Loss Amount	%	S & P Rating	Moody`s Rating	Units in Transition	Encumbrd Units
13034AL57	315,000.0000 CALIF	10/01/2024 FORNIA STATE IN	\$296,969.40 IFRASTRUCTURE RI	\$293,913.75 EVENUE BONDS	\$3,055.65	1.04	AAA	N/A	.0000	.00
13034AL65	1,110,000.0000 CALIF	10/01/2025 FORNIA ST INFRA	\$1,009,744.80 ASTRUCTURE & TXB	\$989,960.00 BL-REF-SER A	\$19,784.80	2.00	AAA	N/A	.0000	.00
13057EEA8	1,010,000.0000 CALIF	10/15/2023 FORNIA PUBLIC F	\$993,880.40 FIN AUTH REV TXBL	\$1,015,858.00 L-REF-HENRY MAY	(\$21,977.60) O NEWHALL HO	(2.16)	AA	N/A	.0000	.00
13067WRC8	325,000.0000 CALIF	12/01/2025 FORNIA ST DEPT	\$293,816.25 OF WTR RESO TXBL	\$290,335.00 L-REF-CENTRAL VA	\$3,481.25 ALLEY PROJEC	1.20	AAA	AA1	.0000	.00
13080SZK3	750,000.0000 CALII	02/01/2024 FORNIA STWD CM	\$726,067.50 ANTYS DEV AUT TX	\$750,000.00 BL-REF-GREEN BO	(\$23,932.50) ND-CALIFORNIA	(3.19)	A+	A1	.0000	.00
14055RCA1	180,000.0000 CAPIT	10/01/2023 FOL AREA DEV A	\$177,919.20 UTH CA TAX A TXB	\$183,956.40 BL	(\$6,037.20)	(3.28)	AA	N/A	.0000	.00
14916YBZ1	200,000.0000 CATH	08/01/2023 EDRAL CITY CA	\$199,752.00 REDEV AGY SU TXI	\$211,146.00 BL-REF-HSG-MERG	(\$11,394.00) ED REDEV PROJ	(5.40)	A+	N/A	.0000	.00
14916YCY3	195,000.0000 CATH	08/01/2023 EDRAL CITY CA	\$194,282.40 REDEV AGY SU TXI	\$195,000.00 BL-REF-HSG-MERG	(\$717.60) ED REDEV PROJ	(.37)	AA	N/A	.0000	.00
154070AD8	105,000.0000 CENT	02/01/2025 RAL MARIN POL	\$97,679.40 ICE AUTH CALIFOR	\$95,424.00 NIA REVENUE BON	\$2,255.40 IDS	2.36	AAA	N/A	.0000	.00
169548FJ8	1,805,000.0000 CHIN	09/01/2023 O CA PUBLIC FIN	\$1,790,650.25 G AUTH REVE TXBI	\$1,805,000.00 L-REF-SER A	(\$14,349.75)	(.80)	AA	N/A	.0000	.00
19021EGB4	310,000.0000 COAL	04/01/2024 INGA CA PUBLIC	\$297,922.40 C FING AUTH TXBL-	\$312,191.70 REF-SER A	(\$14,269.30)	(4.57)	AA	N/A	.0000	.00
20056UAU8	1,755,000.0000 COMM	08/01/2023 MERCE CA CMNT	\$1,751,103.90 Y DEV COMMISSI T	\$1,861,335.45 XBL-REF-SER B	(\$110,231.55)	(5.92)	AA	N/A	.0000	.00
20056XAA6	500,000.0000 COMI	08/01/2024 MERCE CA PENSI	\$472,475.00 N OBLIG DTD 08/31/2	\$500,000.00 21 0.667 08/01/2024	(\$27,525.00)	(5.51)	AA-	N/A	.0000	.00
204713AN1	130,000.0000 COMI	08/01/2024 PTON CALIFORNI	\$127,250.50 A CMNTY REDEV A	\$127,315.50 GY REVENUE BON	(\$65.00) DS	(.05)	AA	A1	.0000	.00
21969AAC6	3,490,000.0000	05/01/2024	\$3,349,946.30	\$3,269,815.90	\$80,130.40	2.45	AA+	N/A	.0000	.00

ACCOUNT: All Accounts Selected * = Trade or Other Activity Pending

Asset ID	Units	Maturity Date	Market Value	Fed Tax Cost	Gain/Loss Amount	%	S & P Rating	Moody`s Rating	Units in Transition	Encumbrd Units
	CORC	NA CALIFORNIA	PENSN OBLIG REVE	NUE BONDS						
260888AC6	130,000.0000 DOWI	06/01/2025 NEY CALIFORNIA	\$118,588.60 PENSN OBLIG REVE	\$120,159.00 NUE BONDS	(\$1,570.40)	(1.31)	AA	N/A	.0000	.00
282659AW1	135,000.0000 EL CA	04/01/2024 JON CALIFORNIA	\$130,141.35 A REVENUE BONDS	\$129,438.00	\$703.35	.54	AA	N/A	.0000	.00
306427AP0	370,000.0000 FALL	09/01/2023 BROOK CA PUBL	\$367,151.00 IC UTIL DIST TXBL-R	\$371,503.40 EF-GREEN BOND	(\$4,352.40) S-SER B	(1.17)	AA	N/A	.0000	.00
350805AF4	300,000.0000 FOUN	09/01/2023 TAIN VLY CALIF	\$298,779.00 ORNIA PENSN OBLIG	\$299,739.00 REVENUE BONE	(\$960.00) DS	(.32)	AAA	N/A	.0000	.00
359806AQ9	445,000.0000 FULLI	04/01/2024 ERTON CA JUDGN	\$428,383.70 MENT OBLIG TXBL-R	\$445,890.00 EF	(\$17,506.30)	(3.93)	AA	N/A	.0000	.00
420514AF8	130,000.0000 HAWT	06/01/2024 THORNE CA PENS	\$125,980.40 SN OBLG TXBL	\$127,855.00	(\$1,874.60)	(1.47)	AA-	AA3	.0000	.00
446201AC9	1,000,000.0000 HUNT	06/15/2024 INGTON BEACH	\$951,050.00 CA PENSN OBLI TXBI	\$991,490.00	(\$40,440.00)	(4.08)	AA+	N/A	.0000	.00
45656RCP5	250,000.0000 INDUS	01/01/2024 STRY CA SALES 1	\$246,407.50 FAX REVENUE TXBL-	\$267,597.50 REF-SENIOR-SER	(\$21,190.00) A	(7.92)	AA	Al	.0000	.00
50962CBA1	1,190,000.0000 LAKE	09/01/2024 ELSINORE CA FA	\$1,119,992.30 ACS FING AUT TXBL-1	\$1,192,249.10 REF	(\$72,256.80)	(6.06)	AA	N/A	.0000	.00
51203PAC6	415,000.0000 LAKE	06/01/2024 PORT CA PENSIO	\$396,262.75 N OBLIG TXBL	\$414,784.20	(\$18,521.45)	(4.47)	AA	N/A	.0000	.00
5445872R8	370,000.0000 LOS A	11/01/2023 NGELES CA MUN	\$363,665.60 NI IMPT CORPL TXBL-	\$369,637.40 -REF-SER A	(\$5,971.80)	(1.62)	AA-	N/A	.0000	.00
54465AGQ9	125,000.0000 LOS A	09/01/2024 NGELES CNTY C	\$119,910.00 ALIFORNIA REDEV R	\$122,512.50 EVENUE BONDS	(\$2,602.50)	(2.12)	AA	AA2	.0000	.00
54473ERV8	185,000.0000 LOS A	12/01/2023 NGELES CNTY C	\$183,381.25 A PUBLIC WKS TXBL	\$195,193.50 -REF-SER C	(\$11,812.25)	(6.05)	AA+	AA2	.0000	.00
562784AD0	375,000.0000 MANI	01/01/2024 IATTAN BEACH (\$365,598.75 CA PENSN OBLG TXB	\$376,020.00 L	(\$10,421.25)	(2.77)	AAA	N/A	.0000	.00
607802BY0	130,000.0000	11/01/2023	\$128,017.50	\$130,657.80	(\$2,640.30)	(2.02)	AA	N/A	.0000	.00

General Reporting From Month End 06/30/2023

07/05/2023 01:43:40 PM PDT

ACCOUNT: All Accounts Selected * = Trade or Other Activity Pending

Asset ID	Units	Maturity Date	Market Value	Fed Tax Cost	Gain/Loss Amount	%	S & P Rating	Moody`s Rating	Units in Transition	Encumbrd Units
	MODE	ESTO CA WSTWTR	R REVENUE TXBL-S	ER A						
611581AQ2	110,000.0000 MONF	05/01/2025 ROVIA CALIFORN	\$104,904.80 IA PENSN OBLG RE	\$110,286.00 VENUE BONDS	(\$5,381.20)	(4.88)	AA+	N/A	.0000	.00
612414EC2	120,000.0000 MONT	04/01/2025 TEREY CALIFORN	\$112,152.00 IA REGL WST MGM	\$113,916.00 T POLLUTION REV	(\$1,764.00) VENUE	(1.55)	AA+	N/A	.0000	.00
61741GAC4	130,000.0000 MORC	09/01/2024 GAN HILL CA RED	\$123,033.30 EV AGY SUCCE TX	\$128,954.80 BL-REF	(\$5,921.50)	(4.59)	AA	N/A	.0000	.00
63540QAB3	1,655,000.0000 NATIO	11/01/2023 DNAL CITY CA PE	\$1,626,865.00 NSN OBLIG TXBL	\$1,657,548.70	(\$30,683.70)	(1.85)	AA-	N/A	.0000	.00
672319CE8	100,000.0000 OAKL	12/15/2023 AND CA PENSN O	\$99,311.00 BLG TXBL	\$108,686.00	(\$9,375.00)	(8.63)	AA	AA1	.0000	.00
69511AAR5	150,000.0000 PACIF	06/01/2024 FICA CA PENSN OI	\$145,293.00 BLG TXBL-REF	\$155,250.00	(\$9,957.00)	(6.41)	AA+	N/A	.0000	.00
696624AW5	3,500,000.0000 PALM	10/01/2023 DESERT CA RED	\$3,475,500.00 EV AGY SUCCE TXI	\$3,650,150.00 BL-REF-SER B	(\$174,650.00)	(4.78)	AA	N/A	.0000	.00
69671TEW5	100,000.0000 PALM	08/01/2024 DALE CA ELEM S	\$97,061.00 CH DIST SPLT TXB	\$106,690.00 L-REF-CMNTY FAC	(\$9,629.00) CS DIST #90-1	(9.03)	AA	A2	.0000	.00
70227RAV2	180,000.0000 PASA	05/01/2024 DENA CA PENSIO	\$174,256.20 N OBLIG TXBL-REF	\$186,658.20 -SER A	(\$12,402.00)	(6.64)	AAA	N/A	.0000	.00
73208PBD2	100,000.0000 POMC	08/01/2023 NA CA PENSN OE	\$99,836.00 BLG SER BJ-TXBL-R	\$107,533.00 EV	(\$7,697.00)	(7.16)	AA-	N/A	.0000	.00
738769AC2	675,000.0000 POWA	06/01/2025 Y CALIFORNIA P	\$625,596.75 ENSION OBLIG REV	\$638,077.50 /ENUE BONDS	(\$12,480.75)	(1.96)	AAA	N/A	.0000	.00
752096AC1	255,000.0000 RANC	08/01/2024 HO ADOBE FIRE I	\$242,568.75 PROT DIST CA TXBI	\$254,701.65 L-CALPERS UAL P	(\$12,132.90) REPAYMENT PR	(4.76)	AA	N/A	.0000	.00
75213EAZ7	200,000.0000 RANC	05/01/2024 HO CUCAMONGA	\$195,210.00 CALIFORNIA PUBI	\$197,436.00 LIC REVENUE BON	(\$2,226.00) NDS	(1.13)	AA	N/A	.0000	.00
767027DX0	30,000.0000 RIO C	09/01/2023 A ELEM SCH DIST	\$29,734.80 CCMNTY FAC TXBL	\$30,000.00 -REF	(\$265.20)	(.88)	AA	N/A	.0000	.00
785840JW0	285,000.0000	10/01/2023	\$283,019.25	\$301,735.20	(\$18,715.95)	(6.20)	AA	AA3	.0000	.00

ACCOUNT: All Accounts Selected * = Trade or Other Activity Pending

Asset ID	Units	Maturity Date	Market Value	Fed Tax Cost	Gain/Loss Amount	%	S & P Rating	Moody`s Rating	Units in Transition	Encumbrd Units
	SACR	AMENTO CA ARE	EA FLOOD CONTR TX	BL-REF-CONSOL C	CAPITAL ASSM	Т				
786056BB6	120,000.0000 SACR	08/01/2023 AMENTO CA PEN	\$120,042.00 ISN OBLG TXBL-SER	\$134,578.80 A	(\$14,536.80)	(10.80)	AA	A1	.0000	.00
79730WBM1	470,000.0000 SAN E	09/01/2024 DIEGO CA REDEV	\$455,491.10 AGY SUCCESS TXBI	\$503,092.70 REF-SUB-SER B	(\$47,601.60)	(9.46)	AA	N/A	.0000	.00
797330AH0	150,000.0000 SAN I	06/01/2024 DIEGO CA TOBAC	\$146,979.00 CO SETTLEMEN TXE	\$160,470.00 BL-REF-SER A	(\$13,491.00)	(8.41)	Α	N/A	.0000	.00
797400LC0	255,000.0000 SAN E	04/01/2025 DIEGO CNTY CAL	\$241,349.85 IFORNIA REGL TRAN	\$241,961.85 NS REVENUE BOND	(\$612.00) DS	(.25)	AAA	N/A	.0000	.00
797400MQ8	105,000.0000 SAN E	04/01/2025 DIEGO CNTY CAL	\$97,231.05 IFORNIA REGL TRAN	\$97,698.30 NS REVENUE BOND	(\$467.25) DS	(.48)	AAA	N/A	.0000	.00
797412DM2	200,000.0000 SAN E	05/01/2025 DIEGO CNTY CA V	\$184,436.00 WTR AUTH TXBL-GR	\$181,005.00 EEN BOND-REF-SE	\$3,431.00 R A	1.90	AAA	AA2	.0000	.00
79765DT83	410,000.0000 SAN F	04/01/2024 RANCISCO CITY	\$402,603.60 & CNTY CALIFORNI	\$409,889.30 A REVENUE BOND	(\$7,285.70) S	(1.78)	AA+	AA1	.0000	.00
797686EL2	1,350,000.0000 SAN F	03/01/2024 RANCISCO CA M	\$1,301,359.50 IUNI TRANSPRT TXB	\$1,350,000.00 L-REF	(\$48,640.50)	(3.60)	A+	AA3	.0000	.00
79771FAW7	175,000.0000 SAN F	11/01/2023 RANCISCO CA CI	\$172,130.00 ITY & CNTY P TXBL-	\$174,811.00 REF-SER EFGH-SUI	(\$2,681.00) BSER G	(1.53)	AA-	AA2	.0000	.00
798712DD4	210,000.0000 SAN I	11/15/2023 JUIS OBISPO CNT	\$209,445.60 Y CALIFORNIA FING	\$210,546.00 REVENUE BONDS	(\$1,100.40)	(.52)	AA+	N/A	.0000	.00
798712DE2	1,300,000.0000 SAN I	11/15/2024 JUIS OBISPO CNT	\$1,289,288.00 Y CALIFORNIA FING	\$1,298,687.00 REVENUE BONDS	(\$9,399.00)	(.72)	AA+	N/A	.0000	.00
801096AR9	145,000.0000 SANT	09/01/2023 A ANA CA CMNT	\$144,562.10 Y REDEV AGY S TXE	\$147,102.50 BL-REF-TAX ALLOO	(\$2,540.40) CATION-SER B	(1.73)	AA	N/A	.0000	.00
80182AAC3	1,000,000.0000 SANT	06/01/2024 A CRUZ CNTY CA	\$953,910.00 Alifornia pensn ri	\$938,770.00 EVENUE BONDS	\$15,140.00	1.61	AAA	N/A	.0000	.00
80182AAD1	365,000.0000 SANT	06/01/2025 A CRUZ CNTY CA	\$335,259.80 Alifornia pensn ri	\$331,514.90 EVENUE BONDS	\$3,744.90	1.13	AAA	N/A	.0000	.00
80218YAG0	200,000.0000	09/01/2023	\$198,892.00	\$206,788.00	(\$7,896.00)	(3.82)	A+	N/A	.0000	.00

ACCOUNT: All Accounts Selected * = Trade or Other Activity Pending

Asset ID	Units	Maturity Date	Market Value	Fed Tax Cost	Gain/Loss Amount	%	S & P Rating	Moody`s Rating	Units in Transition	Encumbrd Units
	SANT	A FE SPRINGS CA	A CMNTY DEV TXI	BL-REF-SUB						
82707BDL0	4,545,000.0000 SILICO	08/01/2024 ON VLY CA CLEA	\$4,302,751.50 AN WTR WSTWT T	\$4,543,863.75 XBL-REF-SER A	(\$241,112.25)	(5.31)	AA	AA2	.0000	.00
854434AB3	265,000.0000 STAN	04/01/2024 ISLAUS CA CONS	\$255,226.80 SOL FIRE PROT TX	\$266,232.25 BL-PENSION OBLIC	(\$11,005.45) GATION BONDS	(4.13)	AA-	N/A	.0000	.00
86460ECC3	400,000.0000 SUCC	09/01/2023 ESSOR AGY TO T	\$396,800.00 THE RICHMONDC T	\$400,000.00 TXBL-SER B	(\$3,200.00)	(.80)	AA	N/A	.0000	.00
865483GS4	685,000.0000 SULPI	09/01/2023 HUR SPRINGS CA	\$679,246.00 UNION SCH D TX	\$686,726.20 BL-REF-CFD NO. 20	(\$7,480.20) 002-1 -SER B	(1.09)	AA	N/A	.0000	.00
891371AC0	1,830,000.0000 TORR	10/01/2023 ANCE CA JT PWR	\$1,810,071.30 RS FING AUTH TXE	\$1,844,470.35 BL	(\$34,399.05)	(1.86)	AA	N/A	.0000	.00
923078CT4	1,250,000.0000 VENT	11/01/2023 URA CNTY CA PU	\$1,231,062.50 UBLIC FING AU TX	\$1,259,850.00 BL-REF-A	(\$28,787.50)	(2.28)	AA+	AA1	.0000	.00
923078CV9	175,000.0000 VENT	11/01/2025 URA CNTY CALII	\$159,778.50 FORNIA PUBLIC FI	\$158,725.00 N FACILITIES REV	\$1,053.50 ENUE	.66	AA+	AA1	.0000	.00
96062CBM7	170,000.0000 WEST	11/01/2023 MINSTER CA REI	\$167,002.90 DEV AGY SUCCE 1	\$171,213.80 XBL-REF-SUB-WE	(\$4,210.90) STMINSTER COMN	(2.46)	AA	N/A	.0000	.00
CERTIFICATES OF PARTICIPA										
420507CK9	200,000.0000 HAWT	08/01/2023 HORNE CA COPS	\$199,618.00 S REF-SER B-TXBL	\$211,176.00	(\$11,558.00)	(5.47)	AA	N/A	.0000	.00
498423CQ3	145,000.0000 KLAM	08/01/2023 ATH & TRINITY	\$144,520.05 CA JT UNIF S TXB	\$145,000.00 L-COPS-SER B	(\$479.95)	(.33)	AA	N/A	.0000	.00
797010MW2	100,000.0000 SAN B	10/01/2023 UENAVENTURA	\$98,752.00 CA COPS TXBL-R	\$100,504.00 EF-COPS-SER B	(\$1,752.00)	(1.74)	AA	N/A	.0000	.00
SUBTOTAL	137,525,000.0000		\$133,192,100.30	\$137,083,930.35	(\$3,891,830.05)	(2.84)			.0000	.00
MUNICIPAL ZERO COUPON										
OTHER REVENUE 171314JY4	2,000,000.0000 CHUL	08/01/2023 A VISTA CA ELEI	\$1,994,600.00 M SCH DIS ZERO C	\$1,987,300.00 PN BANS-CABS	\$7,300.00	.37	AA-	N/A	.0000	.00
SUBTOTAL	2,000,000.0000		\$1,994,600.00	\$1,987,300.00	\$7,300.00	.37			.0000	.00
CORRORATE BONDS										

CORPORATE BONDS

ACCOUNT: All Accounts Selected

* = Trade or Other Activity Pending

General Reporting From Month End 06/30/2023 07/05/2023 01:43:40 PM PDT

Asset ID	Units	Maturity Date	Market Value	Fed Tax Cost	Gain/Loss Amount	<u>%</u>	S & P Rating	Moody`s Rating	Units in Transition	Encumbrd Units
FOREIGN GOVERNMENT BONDS 4581X0CC0	8,651,000.0000	10/04/2023 -AMERICAN DE	\$8,599,007.49 VEL BK DTD 10/04/1	\$9,233,047.93 3 3.000 10/04/2023	(\$634,040.44)	(6.87)	N/A	ΑΑΑ	.0000	.00
4581X0CF3	39,010,000.0000 INTER	02/21/2024 -AMERICAN DE	\$38,365,944.90 VEL BK DTD 02/21/1	\$41,910,890.93 4 3.000 02/21/2024	(\$3,544,946.03)	(8.46)	AAA	AAA	.0000	.00
4581X0DF2	39,000,000.0000 INTER	01/16/2024 -AMERICAN DE	\$38,422,410.00 VEL BK DTD 01/16/1	\$41,036,360.00 9 2.625 01/16/2024	(\$2,613,950.00)	(6.37)	AAA	AAA	.0000	.00
4581X0DK1	30,000,000.0000 INTER	03/14/2025 -AMERICAN DE	\$28,368,300.00 VEL BK DTD 01/16/2	\$28,685,794.81 0 1.750 03/14/2025	(\$317,494.81)	(1.11)	AAA	AAA	.0000	.00
4581X0DP0	5,000,000.0000 INTER	11/15/2023 -AMERICAN DE	\$4,906,700.00 VEL BK DTD 09/02/2	\$4,992,600.00 0 0.250 11/15/2023	(\$85,900.00)	(1.72)	AAA	AAA	.0000	.00
4581X0DV7	20,000,000.0000 INTER	04/20/2026 -AMERICAN DE	\$18,042,200.00 VEL BK DTD 04/20/2	\$18,351,200.00 1 0.875 04/20/2026	(\$309,000.00)	(1.68)	AAA	AAA	.0000	.00
459058GL1	70,700,000.0000 INTL E	09/27/2023 K RECON & DE	\$70,294,889.00 VELOP DTD 09/27/18	\$72,173,394.00 3 3.000 09/27/2023	(\$1,878,505.00)	(2.60)	AAA	AAA	.0000	.00
459058GQ0	5,000,000.0000 INTL E	03/19/2024 K RECON & DE	\$4,895,950.00 VELOP DTD 03/19/19	\$5,352,100.00 9 2.500 03/19/2024	(\$456,150.00)	(8.52)	AAA	AAA	.0000	.00
459058JM6	51,693,000.0000 INTL E	11/24/2023 3K RECON & DE	\$50,667,410.88 VELOP DTD 11/24/20	\$51,321,169.11 0.250 11/24/2023	(\$653,758.23)	(1.27)	AAA	AAA	.0000	.00
45906M2X8	10,000,000.0000 INTL E	11/25/2024 3K RECON & DE	\$9,387,600.00 VELOP DTD 11/30/21	\$10,000,000.00 1.000 11/25/2024	(\$612,400.00)	(6.12)	N/A	N/A	.0000	.00
45950KCP3	7,919,000.0000 INTL F	07/31/2023 INANCE CORP	\$7,905,696.08 DTD 07/31/18 2.875 0'	\$7,881,622.32 7/31/2023	\$24,073.76	.31	AAA	AAA	.0000	.00
45950VQD1	30,000,000.0000 INTL F	09/03/2024 INANCE CORP	\$28,262,700.00 MED TERM NOTE	\$30,000,000.00	(\$1,737,300.00)	(5.79)	AAA	AAA	.0000	.00
45950VQK5	20,000,000.0000 INTL F	10/20/2023 INANCE CORP	\$19,692,000.00 MED TERM NOTE	\$19,992,000.00	(\$300,000.00)	(1.50)	N/A	N/A	.0000	.00
FINANCIALS 06406RAJ6	3,500,000.0000 BANK	08/11/2023 OF NY MELLOI	\$3,491,600.00 N CORP MED TERM 1	\$3,661,105.00 NOTE	(\$169,505.00)	(4.63)	A	A1	.0000	.00
06406RAP2	3,962,000.0000	12/07/2023	\$3,876,183.08	\$3,925,945.80	(\$49,762.72)	(1.27)	А	A1	.0000	.00

General Reporting From Month End 06/30/2023

07/05/2023 01:43:40 PM PDT

ACCOUNT: All Accounts Selected * = Trade or Other Activity Pending

Asset ID	Units	Maturity Date	Market Value	Fed Tax Cost	Gain/Loss Amount	%	S & P Rating	Moody`s Rating	Units in Transition	Encumbrd Units
	BANK	OF NY MELLON	CORP DTD 12/07/20	0.350 12/07/2023						
89236THU2	31,000,000.0000 TOYO	01/11/2024 TA MOTOR CREE	\$30,181,600.00 DIT CORP MED TERM	\$30,717,750.00 M NOTE	(\$536,150.00)	(1.75)	A+	A1	.0000	.00
90331HNV1	3,000,000.0000 US BA	07/24/2023 NK NA CINCINN	\$2,995,950.00 ATI DTD 07/24/18 3.4	\$3,171,600.00 00 07/24/2023	(\$175,650.00)	(5.54)	A+	A2	.0000	.00
91159HHX1	20,000,000.0000 US BA	07/30/2024 NCORP DTD 07/2	\$19,291,000.00 9/19 2.400 07/30/2024	\$21,178,800.00	(\$1,887,800.00)	(8.91)	Α	A3	.0000	.00
CORPORATE BONDS										
24422EWF2	5,362,000.0000 JOHN	06/06/2025 DEERE CAPITAL	\$5,191,917.36 CORP DTD 06/06/202	\$5,230,668.53 22 3.400% 06/06/20	(\$38,751.17) 25	(.74)	A	A2	.0000	.00
4581X0EE4	15,000,000.0000 INTER	07/01/2024 R-AMERICAN DEV	\$14,670,900.00 / BANK DTD 07/01/2	\$15,085,350.00 022 3.250% 07/01/2	(\$414,450.00) 2024	(2.75)	AAA	AAA	.0000	.00
45950VRR9	10,000,000.0000 INTER	03/20/2026 RNATIONAL FIN C	\$9,812,800.00 CORP 12/30/2022 4.03	\$9,878,970.00 0% 03/20/2026	(\$66,170.00)	(.67)	AAA	AAA	.0000	.00
69371RR81	1,000,000.0000 PACC	06/13/2024 AR FINANCIAL C	\$978,750.00 ORP MEDIUM TERM	\$984,250.00 1 NOTE	(\$5,500.00)	(.56)	A+	A1	.0000	.00
INDUSTRIAL										
02079KAB3	5,000,000.0000 ALPH	02/25/2024 ABET INC DTD 02	\$4,936,600.00 2/25/16 3.375 02/25/20	\$5,068,000.00 24	(\$131,400.00)	(2.59)	AA+	AA2	.0000	.00
023135AZ9	5,000,000.0000 AMAZ	08/22/2024 CON.COM INC DT	\$4,861,500.00 D 02/22/18 2.800 08/2	\$4,906,600.00 2/2024	(\$45,100.00)	(.92)	AA	A1	.0000	.00
023135BW5	5,000,000.0000 AMAZ	05/12/2024 CON.COM INC DT	\$4,793,650.00 D 05/12/21 0.450 05/12	\$4,800,300.00 2/2024	(\$6,650.00)	(.14)	AA	A1	.0000	.00
023135BX3	20,000,000.0000 AMAZ	05/12/2026 CON.COM INC DT	\$17,980,600.00 D 05/12/21 1.000 05/11	\$18,162,000.00 2/2026	(\$181,400.00)	(1.00)	AA	A1	.0000	.00
037833AS9	5,793,000.0000 APPLI	05/06/2024 E INC DTD 05/06/1	\$5,706,916.02 4 3.450 05/06/2024	\$5,823,702.90	(\$116,786.88)	(2.01)	AA+	AAA	.0000	.00
037833CG3	1,000,000.0000 APPLI	02/09/2024 E INC DTD 02/09/1	\$986,010.00 7 3.000 02/09/2024	\$999,550.00	(\$13,540.00)	(1.35)	AA+	AAA	.0000	.00
110122DT2	1,965,000.0000	11/13/2023	\$1,929,669.30	\$1,958,181.45	(\$28,512.15)	(1.46)	A+	A2	.0000	.00

ACCOUNT: All Accounts Selected

* = Trade or Other Activity Pending

General Reporting From Month End 06/30/2023 07/05/2023 01:43:40 PM PDT

Asset ID	Units	Maturity Date	Market Value	Fed Tax Cost	Gain/Loss Amount	%	S & P Rating	Moody`s Rating	Units in Transition	Encumbrd Units
	BRIST	FOL-MYERS SQU	/IBB CO DTD 11/13/2	20 0.537 11/13/2023						
166756AJ5	11,000,000.0000 CHEV	08/11/2023 /RON USA INC D	\$10,946,100.00 TD 08/12/20 0.426 08	\$10,967,740.00 /11/2023	(\$21,640.00)	(.20)	AA-	AA2	.0000	.00
166764BD1	15,000,000.0000 CHEV	11/17/2025 RON CORP DTD	\$14,485,500.00 11/17/15 3.326 11/17/	\$14,761,740.00 /2025	(\$276,240.00)	(1.87)	AA-	AA2	.0000	.00
166764BW9	2,500,000.0000 CHEV	05/11/2025 /RON CORP DTD	\$2,342,550.00 05/11/20 1.554 05/11/	\$2,365,900.00 /2025	(\$23,350.00)	(.99)	AA-	AA2	.0000	.00
22160KAL9	7,999,000.0000 COST	05/18/2024 CO WHOLESALE	\$7,814,063.12 E CORP DTD 05/18/17	\$7,890,533.56 7 2.750 05/18/2024	(\$76,470.44)	(.97)	A+	AA3	.0000	.00
24422EUX5	1,678,000.0000 JOHN	03/07/2024 DEERE CAPITA	\$1,644,591.02 L CORP MED TERM	\$1,781,465.48 NOTE	(\$136,874.46)	(7.68)	Α	A2	.0000	.00
24422EVQ9	1,000,000.0000 JOHN	06/07/2024 DEERE CAPITA	\$954,510.00 L CORP MED TERM	\$955,250.00 NOTE	(\$740.00)	(.08)	Α	A2	.0000	.00
478160BH6	3,472,000.0000 JOHN	12/05/2023 SON & JOHNSON	\$3,444,015.68 N DTD 12/05/13 3.375	\$3,437,392.74 12/05/2023	\$6,622.94	.19	AAA	AAA	.0000	.00
478160CJ1	5,000,000.0000 JOHN	01/15/2025 SON & JOHNSON	\$4,841,850.00 N DTD 11/10/17 2.625	\$4,841,600.00 01/15/2025	\$250.00	.01	ΑΑΑ	AAA	.0000	.00
594918AW4	44,420,000.0000 MICR	12/15/2023 OSOFT CORP DT	\$44,159,254.60 TD 12/06/13 3.625 12/3	\$44,485,295.20 15/2023	(\$326,040.60)	(.73)	ΑΑΑ	AAA	.0000	.00
594918BQ6	9,403,000.0000 MICR	08/08/2023 OSOFT CORP DT	\$9,375,261.15 D 08/08/16 2.000 08/0	\$9,382,762.35 08/2023	(\$7,501.20)	(.08)	ΑΑΑ	AAA	.0000	.00
594918BX1	21,955,000.0000 MICR	02/06/2024 OSOFT CORP DT	\$21,623,040.40 D 02/06/17 2.875 02/0	\$21,566,627.70 06/2024	\$56,412.70	.26	AAA	AAA	.0000	.00
69371RQ25	1,500,000.0000 PACC	08/15/2024 CAR FINANCIAL (\$1,443,900.00 CORP MED TERM N	\$1,451,160.00 OTE	(\$7,260.00)	(.50)	A+	A1	.0000	.00
69371RR40	1,354,000.0000 PACC	08/09/2024 CAR FINANCIAL	\$1,281,818.26 CORP MED TERM N	\$1,284,323.16 OTE	(\$2,504.90)	(.20)	A+	A1	.0000	.00
742718EB1	3,100,000.0000 PROC	08/15/2023 CTER & GAMBLE	\$3,094,637.00 CO/THE DTD 08/13/	\$3,227,720.00 (13 3.100 08/15/2023	(\$133,083.00)	(4.12)	AA-	AA3	.0000	.00
89236TFN0	7,786,000.0000	09/20/2023	\$7,746,057.82	\$8,268,568.00	(\$522,510.18)	(6.32)	A +	A1	.0000	.00

General Reporting From Month End 06/30/2023

07/05/2023 01:43:40 PM PDT

ACCOUNT: All Accounts Selected * = Trade or Other Activity Pending

Asset ID	Units	Maturity Date	Market Value	Fed Tax Cost	Gain/Loss Amount	%	S & P Rating	Moody`s Rating	Units in Transition	Encumbrd Units
	ΤΟΥΟ	TA MOTOR CRI	EDIT CORP DTD 09/2	20/18 3.450 09/20/202	23					
89236THA6	41,500,000.0000 TOYO	08/25/2023 TA MOTOR CRI	\$41,282,125.00 EDIT CORP MED TEI	\$42,257,682.00 RM NOTE	(\$975,557.00)	(2.31)	A+	A1	.0000	.00
89236THF5	21,976,000.0000 TOYO	08/14/2023 TA MOTOR CRI	\$21,856,230.80 EDIT CORP MED TEI	\$22,031,205.87 RM NOTE	(\$174,975.07)	(.79)	A+	A1	.0000	.00
PRIVATE PLACEMENT 637639AG0	1,695,000.0000 NATIC	11/21/2024 NAL SECS CLE	\$1,681,863.75 Aring corp dtd 1	\$1,702,458.00 11/21/2022 5.050% 1	(\$20,594.25) 1/21/2024	(1.21)	AA+	ААА	.0000	.00
SUBTOTAL	675,893,000.0000		\$659,513,822.71	\$679,142,376.84	(\$19,628,554.13)	(2.89)			.0000	.00
CORPORATE STRIPPED/ZERO C CORPORATE BONDS	OUPON									
459052MP8	25,000,000.0000 INTL E	10/05/2023 3K RECON & DI	\$24,677,750.00 EVELOP DTD 10/05/2	\$24,381,250.00 2022 ZERO CPN 10/0	\$296,500.00 05/2023	1.22	N/A	N/A	.0000	.00
459052MU7	10,000,000.0000 INTL E	10/10/2023 3K RECON & DI	\$9,864,300.00 EVELOP DTD 10/11/2	\$9,747,833.33 2022 ZERO CPN 10/2	\$116,466.67 10/2023	1.19	N/A	N/A	.0000	.00
459052NH5	10,000,000.0000 INTL E	10/23/2023 3K RECON & DI	\$9,846,600.00 EVELOP DTD 10/24/2	\$9,728,750.00 2022 ZERO CPN 10/2	\$117,850.00 23/2023	1.21	N/A	N/A	.0000	.00
459052QS8	25,000,000.0000 INTL E	12/19/2023 3K RECON & DI	\$24,413,750.00 EVELOP DTD 12/19/2	\$24,171,875.00 2022 ZERO CPN 12/2	\$241,875.00 19/2023	1.00	N/A	N/A	.0000	.00
459052SF4	25,000,000.0000 INTL E	01/25/2024 3K RECON & DI	\$24,271,000.00 EVELOP DTD 01/25/2	\$24,080,277.78 2023 ZERO CPN 01/0	\$190,722.22 05/2024	.79	N/A	N/A	.0000	.00
459052TY2	25,000,000.0000 INTL E	03/06/2024 3K RECON & DI	\$24,158,500.00 EVELOP DTD 03/06/2	\$23,966,875.00 2023 ZERO CPN 03/0	\$191,625.00 06/2024	.80	N/A	N/A	.0000	.00
459516QT0	75,000,000.0000 INTER	12/20/2023 NATIONAL FIN	\$73,230,750.00 CORP DTD 12/20/20	\$72,701,083.20 022 ZERO CPN 12/20	\$529,666.80 0/2023	.73	N/A	N/A	.0000	.00
459516SK7	25,000,000.0000 INTER	01/29/2024 NATIONAL FIN	\$24,264,750.00 CORP DTD 01/30/20	\$24,083,333.33 23 ZERO CPN 01/29	\$181,416.67 9/2024	.75	N/A	N/A	.0000	.00
459516TZ3	25,000,000.0000 INTER	03/07/2024 NATIONAL FIN	\$24,164,250.00 CORP DTD 03/07/20	\$24,020,000.00 23 ZERO CPN 03/07	\$144,250.00 7/2024	.60	N/A	N/A	.0000	.00
SUBTOTAL	245,000,000.0000		\$238,891,650.00	\$236,881,277.64	\$2,010,372.36	.85			.0000	.00

OTHER ASSETS

ACCOUNT: All Accounts Selected

* = Trade or Other Activity Pending

Asset ID	Units	Maturity Date	Market Value	Fed Tax Cost	Gain/Loss Amount	%	S & P Rating	Moody`s Rating	Units in Transition	Encumbrd Units
OTHER MISCELLANEOUS MS6232818	55,000,000.0000 CA La	AIF STATE OF CA	\$55,000,000.00 ALIFORNIA INVESTN	\$55,000,000.00 AENT FD	\$.00	.00			.0000	.00
MS6615459	25,000,000.0000 CALT	RUST SHORT TE	\$24,940,150.00 ERM ACCT	\$25,000,000.00	(\$59,850.00)	(.24)			.0000	.00
SUBTOTAL	80,000,000.0000		\$79,940,150.00	\$80,000,000.00	(\$59,850.00)	(.07)			.0000	.00
TIME DEP & MARKETABLE CDS CORPORATE BONDS 23344NK62	25,000,000.0000 DNB	11/06/2023 BANK ASA CERT	\$24,954,000.00 FIFICATE OF DEPOSI	\$25,003,905.00 T	(\$49,905.00)	(.20)	N/A	N/A	.0000	.00
23344NM78	25,000,000.0000 DNB	12/20/2023 BANK CERTIFIC	\$24,920,000.00 ATE OF DEPOSIT	\$25,008,675.00	(\$88,675.00)	(.35)	N/A	N/A	.0000	.00
23344NP59	25,000,000.0000 DNB	12/20/2023 NOR BANK CER	\$24,920,250.00 TIFICATE OF DEPOS	\$25,006,264.00 IT	(\$86,014.00)	(.34)	N/A	N/A	.0000	.00
50066BZD6	30,000,000.0000 KORI	09/07/2023 EA DEVELOPME	\$29,989,800.00 NT BANK CERTIFICA	\$30,004,278.00 ATE OF DEPOSIT	(\$14,478.00)	(.05)	N/A	N/A	.0000	.00
63376D3Z6	20,000,000.0000 BANI	07/05/2023 KUWAIT CERT	\$19,996,200.00 IFICATE OF DEPOSI	\$20,003,901.67 Г	(\$7,701.67)	(.04)	N/A	N/A	.0000	.00
63376D5T8	10,000,000.0000 NATI	08/17/2023 ONAL BANK KU	\$9,982,200.00 WAIT CERTIFICATE	\$10,000,000.00 OF DEPOSIT	(\$17,800.00)	(.18)	N/A	N/A	.0000	.00
63376FAJ9	20,000,000.0000 NATI	12/21/2023 ONAL BANK OF	\$19,994,400.00 KUWAIT CERTIFICA	\$20,007,656.00 ATE OF DEPOSIT	(\$13,256.00)	(.07)	N/A	N/A	.0000	.00
63376FAM2	5,000,000.0000 NATI	09/15/2023 ONAL BANK OF	\$4,999,700.00 KUWAIT CERTIFICA	\$5,000,355.00 TE OF DEPOSIT	(\$655.00)	(.01)	N/A	N/A	.0000	.00
63376FAP5	10,000,000.0000 NATI	12/22/2023 ONAL BANK KU	\$9,995,100.00 WAIT CERTIFICATE	\$10,000,954.00 OF DEPOSIT	(\$5,854.00)	(.06)	N/A	N/A	.0000	.00
63376F6X3	10,000,000.0000 NATI	07/03/2023 ONAL BANK KU	\$10,000,300.00 WAIT CERTIFICATE	\$10,001,718.00 OF DEPOSIT	(\$1,418.00)	(.01)	N/A	N/A	.0000	.00
63376F6Z8	10,000,000.0000 NATI	07/03/2023 ONAL BANK KU	\$10,000,300.00 WAIT CERTIFICATE	\$10,001,129.00 OF DEPOSIT	(\$829.00)	(.01)	N/A	N/A	.0000	.00
63376F7E4	10,000,000.0000	07/17/2023	\$10,001,300.00	\$10,001,772.67	(\$472.67)	.00	N/A	N/A	.0000	.00

ACCOUNT: All Accounts Selected * = Trade or Other Activity Pending

Asset ID	Units	Maturity Date	Market Value	Fed Tax Cost	Gain/Loss Amount	%	S & P Rating	Moody`s Rating	Units in Transition	Encumbrd Units
	NATI	BANK KUWAIT	CERTIFICATE OF DI	EPOSIT						
63376F7G9	10,000,000.0000 NATI	07/28/2023 ONAL BANK KUV	\$10,001,600.00 VAIT CERTIFICATE	\$10,000,611.49 OF DEPOSIT	\$988.51	.01	N/A	N/A	.0000	.00
69033MW60	20,000,000.0000 OVEF	07/27/2023 RSEA-CHINESE BA	\$19,999,800.00 ANKING CORPORAT	\$20,004,946.00 TION CERTIFICATE	(\$5,146.00) OF DEPOSIT	(.03)	N/A	N/A	.0000	.00
69033MW94	20,000,000.0000 OVEF	09/07/2023 RSEA-CHINESE BA	\$19,994,600.00 ANK CERTIFICATE (\$20,002,854.00 DF DEPOSIT	(\$8,254.00)	(.04)	N/A	N/A	.0000	.00
69033MX51	20,000,000.0000 OVEF	07/28/2023 SEA-CHINESE BA	\$19,998,400.00 ANK CERTIFICATE (\$20,002,410.00 DF DEPOSIT	(\$4,010.00)	(.02)	N/A	N/A	.0000	.00
78015JA23	20,000,000.0000 ROYA	08/04/2023 AL BANK OF CAN	\$19,975,800.00 ADA CERTIFICATE	\$20,000,000.00 OF DEPOSIT	(\$24,200.00)	(.12)	N/A	N/A	.0000	.00
78015JEJ2	25,000,000.0000 ROYA	09/15/2023 AL BANK CERTIFI	\$24,947,500.00 ICATE OF DEPOSIT	\$25,000,000.00	(\$52,500.00)	(.21)	N/A	N/A	.0000	.00
85325VDR8	20,000,000.0000 STAN	12/22/2023 DARD CHARTER	\$19,962,000.00 ED BANK CERTIFIC.	\$20,003,832.00 ATE OF DEPOSIT	(\$41,832.00)	(.21)	N/A	N/A	.0000	.00
85325VDY3	25,000,000.0000 STAN	10/04/2023 DARD CHARTER	\$24,977,750.00 ED BK CERTIFICATI	\$25,003,555.00 E OF DEPOSIT	(\$25,805.00)	(.10)	N/A	N/A	.0000	.00
85325VEA4	25,000,000.0000 STAN	10/05/2023 DARD CHARTER	\$24,975,250.00 ED CERTIFICATE OI	\$25,000,000.00 F DEPOSIT	(\$24,750.00)	(.10)	N/A	N/A	.0000	.00
89115BBT6	15,000,000.0000 TORC	11/01/2023 INTO DOMINION	\$14,985,750.00 BANK CERTIFICATI	\$15,001,440.92 E OF DEPOSIT	(\$15,690.92)	(.10)	N/A	N/A	.0000	.00
89115BFJ4	15,000,000.0000 TORC	08/09/2023 INTO DOMINION	\$14,979,150.00 BANK CERTIFICATI	\$15,005,844.00 E OF DEPOSIT	(\$26,694.00)	(.18)	N/A	N/A	.0000	.00
89115BGB0	10,000,000.0000 TORC	11/17/2023 NTO DOMINION	\$9,988,100.00 BANK CERTIFICATI	\$10,000,000.00 E OF DEPOSIT	(\$11,900.00)	(.12)	N/A	N/A	.0000	.00
89115BJP6	10,000,000.0000 TORC	12/01/2023 NTO DOMINION	\$9,984,700.00 BANK CERTIFICATI	\$10,000,000.00 E OF DEPOSIT	(\$15,300.00)	(.15)	N/A	N/A	.0000	.00
89115BWN6	20,000,000.0000 TORC	09/21/2023 NTO DOMINION 1	\$19,969,600.00 BANK CERTIFICATE	\$20,000,000.00 E OF DEPOSIT	(\$30,400.00)	(.15)	N/A	N/A	.0000	.00
89115B3T5	5,000,000.0000	10/19/2023	\$4,995,800.00	\$5,001,440.00	(\$5,640.00)	(.11)	N/A	N/A	.0000	.00

ACCOUNT: All Accounts Selected

4,183,710,888.8900

* = Trade or Other Activity Pending

GRAND TOTAL

	·3									
Asset ID	Units	Maturity Date	Market Value	Fed Tax Cost	Gain/Loss Amount	<u>%</u>	S & P Rating	Moody`s Rating	Units in Transition	Encumbrd Units
	TORC	NTO DOMINION	BANK CERTIFICA	ATE OF DEPOSIT						
96130ARD2	25,000,000.0000 WEST	07/12/2023 PAC BANKING 0	\$24,999,750.00 CERTIFICATE OF I	\$25,002,850.00 DEPOSIT	(\$3,100.00)	(.01)	N/A	N/A	.0000	.00
96130ARE0	20,000,000.0000 WEST	08/14/2023 PAC BANKING C	\$19,999,400.00 CORP CERTIFICAT	\$20,000,000.00 E OF DEPOSIT	(\$600.00)	.00	N/A	N/A	.0000	.00
96130ASD1	10,000,000.0000 WEST	02/16/2024 PAC BKG CORP	\$9,965,300.00 CERTIFICATE OF	\$10,000,000.00 DEPOSIT	(\$34,700.00)	(.35)	N/A	N/A	.0000	.00
SUBTOTAL	515,000,000.0000		\$514,453,800.00	\$515,070,391.75	(\$616,591.75)	(.12)			.0000	.00
PRIVATE PLACEMENTS PRIVATE PLACEMENTS 637639AC9	27,350,000.0000 NATI	12/07/2023 ONAL SECS CLE.	\$26,775,376.50 ARING 144A PRIV	\$27,215,144.55 PLCMT 0.400 12/07/2	(\$439,768.05) 2023	(1.62)	AA+	AAA	.0000	.00
SUBTOTAL	27,350,000.0000		\$26,775,376.50	\$27,215,144.55	(\$439,768.05)	(1.62)			.0000	.00
ACCOUNT 11435100 TOTAL	4,183,710,888.8900		\$4,091,859,831.70	\$4,130,001,483.68	(\$38,141,651.98)	(.92)			.0000	.00

General Reporting From Month End 06/30/2023 07/05/2023 01:43:40 PM PDT

.0000

.00

END OF REPORT

(\$38,141,651.98)

(.92)

\$4,091,859,831.70 \$4,130,001,483.68

MONTHLY TRANSACTIONS REPORT - JUNE 2023

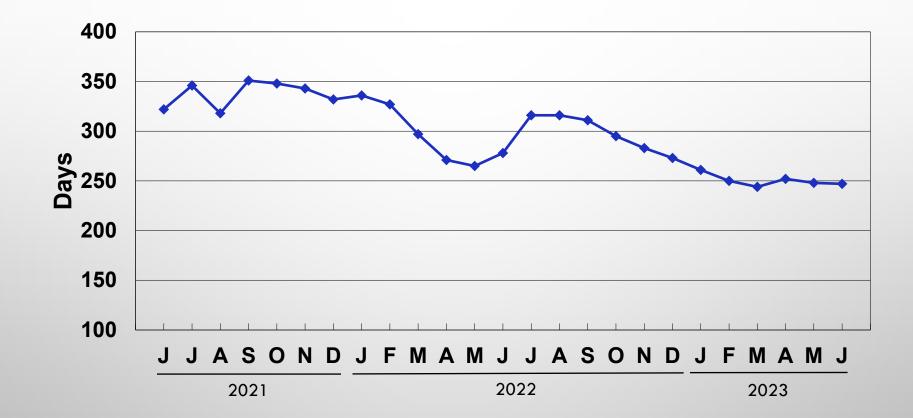
Transaction	Purchase/	Par	Security	Security	Maturity	
Date	Sale	Amount	Туре	Name	Date	Yield
06/01/23	Purchase	\$ 20,000,000.00	TREASURY	US TREASURY NOTE	05/15/25	4.380
06/06/23	Purchase	\$ 5,000,000.00	SUPRANATIONAL	INTER-AMERICAN DEVEL BK	03/14/25	4.600
06/06/23	Purchase	\$ 5,362,000.00	MTN	JOHN DEERE CAPITAL CORP	06/06/25	4.697
06/12/23	Purchase	\$ 10,000,000.00	TREASURY	US TREASURY NOTE	06/15/25	4.560
06/15/23	Purchase	\$ 10,000,000.00	GA	FFCB	06/15/26	4.303
06/23/23	Purchase	\$ 25,000,000.00	TREASURY	US TREASURY NOTE	06/30/24	5.290

PORTFOLIO AVERAGE MONTHLY BALANCE

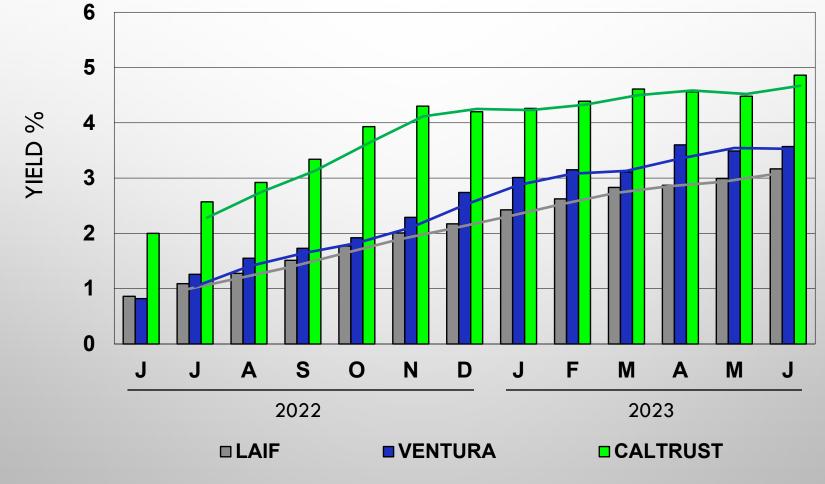


EXHIBIT 3

AVERAGE MATURITY



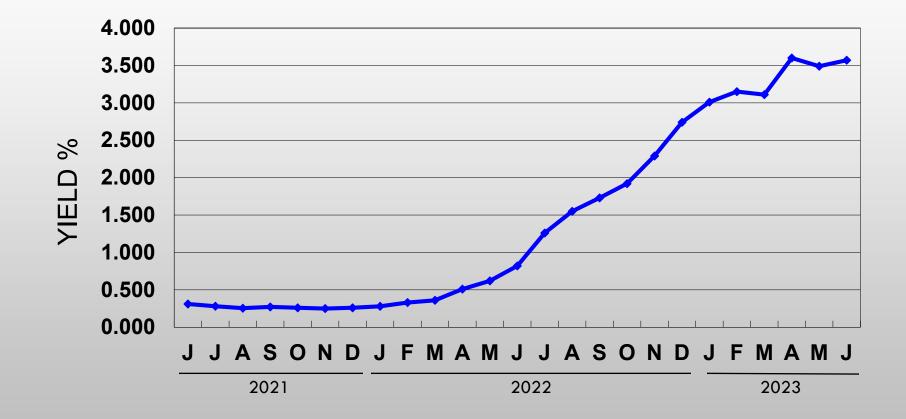
YIELD COMPARISON





The Ventura County annualized percentage yield is reported net of the administrative fee.

ROLLING 2-YEAR % YIELD



The Ventura County annualized percentage yield is net of the administrative fee.

EXHIBIT 6

ROLLING 2-YEAR \$ YIELD

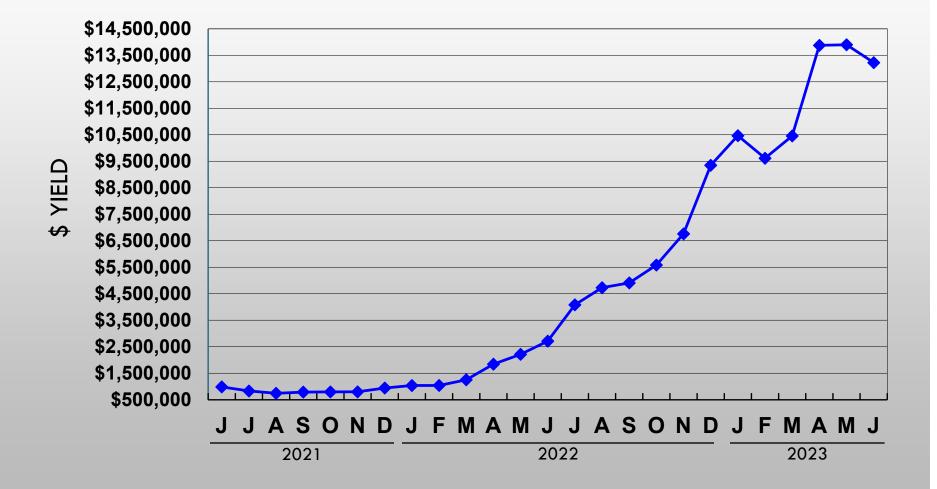
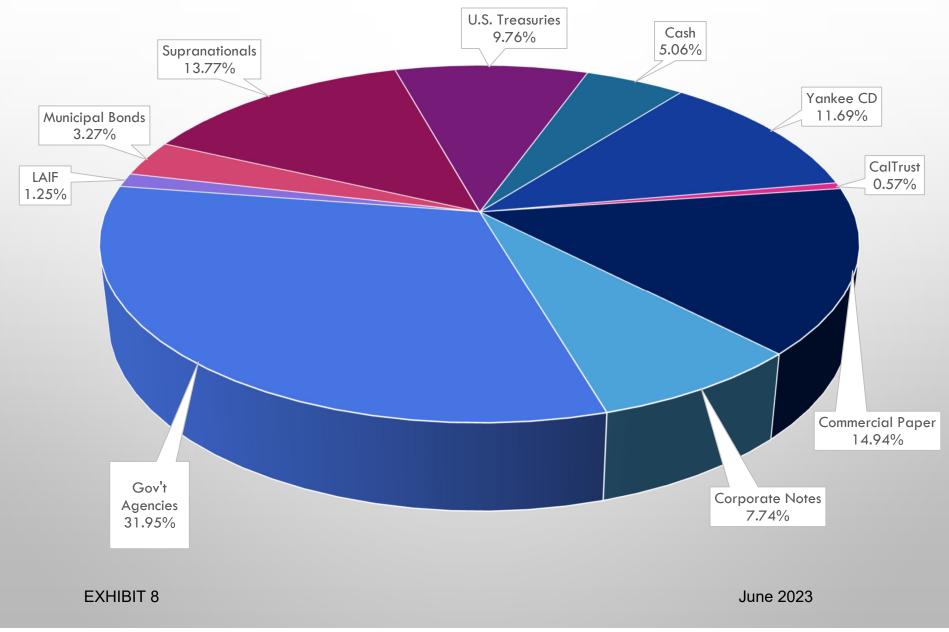


EXHIBIT 7

PORTFOLIO HOLDINGS BY CLASS



PORTFOLIO HOLDINGS BY S&P CREDIT RATINGS

