

SUE HORGAN TREASURER-TAX COLLECTOR

Marilou Tan Assistant Treasurer-Tax Collector

October 17, 2023

Ventura County Board of Supervisors 800 South Victoria Avenue Ventura, CA 93009

SUBJECT: Receive and File Report of Investments, Including Market Values for Investments for the Month Ending August 31, 2023.

RECOMMENDATION: Receive and File

FISCAL/MANDATES IMPACT: None

DISCUSSION:

This report covers the one-month period ending August 31, 2023.

The **average daily portfolio balance** for August was \$3.956 billion, a \$238 million or 5.67% decrease from July. Exhibit 3 shows the cyclical pattern of the portfolio balance. The balance will show a decline for the next several months until the next heavy property tax collection cycle begins in October.

The **Effective Rate of Return**, net of administrative fees, for August was 3.53% compared to the 3.50% earned in July. We expect yields to continue to rise slightly during the next few months since the Federal Open Market Committee has signaled a likely increase in the federal funds rate before year-end.

Going forward, if the current portfolio investments were all held to maturity, the portfolio's gross **approximate yield to maturity** would be 3.63%.

The **net earnings** for August were \$12,012,360, a decrease of \$638,070 or 5.04% from July. That decrease in earnings is reflective of the portfolio's decreased size.

The **weighted average days to maturity** decreased slightly to 258 days. The interest-rate sensitivity measure of **effective duration** decreased to 0.503. Both numbers are comfortably within expectations for LGIP programs like ours.

We are continuing our focus on risk management, high credit quality, and diversification. Exhibit 8 is a valuable pie chart that graphically illustrates the portfolio holdings by S&P ratings. More than 48% of the portfolio is in the highest short-term and long-term rating categories (A-1+ and AAA). In addition, U.S. Treasury securities represent 13.61% of the portfolio balance. U.S. Treasury securities are rated AA+ by S&P and Fitch, so they are not included in the 48% mentioned above but are still considered the safest of investments.

The **three largest sectors**, by percentage, were: U.S. Treasuries/Government Agencies (47.94%), Supranationals (18.98%), and Commercial Paper (10.58%). The **three largest issuers**, by percentage, were: Federal Home Loan Bank (17.82%), U.S. Treasuries (13.61%), and Federal Farm Credit Bank (8.93%). The **three highest-yielding sectors**, by annualized percentage yield, were: Commercial Paper (5.33%), Yankee Certificates of Deposit (5.26%), and U.S. Treasuries (4.62%).

The portfolio has been managed with the stated objectives of safety, liquidity, and earning a competitive return, as outlined in the Statement of Investment Policy. In striving to maintain the **primary objective, safety of principal**, the County of Ventura has continuously maintained a rating of AAAf/S1+ by Standard & Poor's, the highest rating given by that agency. The rating was reaffirmed in November 2022 and reflects the results of the very thorough audit and review conducted by Standard & Poor's. The rating reflects S&P's opinion that the portfolio is well-managed, credit-worthy, well-diversified, and has a low sensitivity to interest rate variations. Regarding **the secondary objective of maintaining sufficient liquidity** to meet cash flow needs, the portfolio maintains significant cash reserves in the County's bank, as well as significant holdings in LAIF and CalTrust. The portfolio has the ability to meet its participants' expenditure requirements for the next six months, pursuant to a daily study of projected cash flows. All of the portfolio's assets have a well-developed resale market, although, of course, it is our policy not to sell. **Earning a competitive rate of return** is reflected by our performance against our benchmark, LAIF, even though LAIF has a less restrictive investment policy than ours and has no S&P rating.

The portfolio has been managed for much of the last year, with a focus on the challenges of investing in a rising interest rate market without approaching the boundaries imposed by our Investment Policy and by Standard & Poor's rating team. We continue to be ever vigilant and watchful of the recent volatility and financial stress in the market. We will navigate through this market volatility by maintaining our emphasis on risk management and keeping our focus on safety and liquidity.

County of Ventura Board of Supervisors October 17, 2023 Page 3 of 3

This letter has been reviewed and approved as to form by the County Executive Office, the Auditor-Controller's Office, and County Counsel.

Please contact me at 805-654-3771 if you have any questions or require further information regarding this item.

Sincerely,

Tue Horgan

Sue Horgan Treasurer-Tax Collector

- Exhibit 1 Principal Custody Solutions Market Cost Value Comparison Report August 2023
- Exhibit 2 Monthly Transactions Report August 2023
- Exhibit 3 Portfolio Average Monthly Balance Graph August 2021 August 2023
- Exhibit 4 Average Maturity Graph August 2021 August 2023
- Exhibit 5 Rolling 2-Year % Yield Graph August 2021 August 2023
- Exhibit 6 Rolling 2-Year \$ Yield Graph August 2021 August 2023
- Exhibit 7 Portfolio Holdings by Class Graph August 2023
- Exhibit 8 Portfolio Holdings by S&P Credit Ratings Graph August 2023

General Reporting From Month End 08/31/2023 09/06/2023 09:54:06 AM PDT

ACCOUNT: 11435100 COUNTY OF VENTURA * = Trade or Other Activity Pending

Asset ID	Units	Maturity Date	Market Value	Fed Tax Cost	Gain/Loss Amount	%	S & P Rating	Moody`s Rating	Units in Transition	Encumbrd Units
NET CASH NET CASH	.0000 U.S. DC	DLLARS	\$.00	\$.00	\$.00	.00			.0000	.00
SUBTOTAL	.0000		\$.00	\$.00	\$.00	.00			.0000	.00
US TREASURY BILLS US TREASURY BILLS 912796CX5	60,000,000.0000 UNITEI	04/18/2024 O STATES TREAS	\$58,006,200.00 SURY BILLS DTD 04/	\$57,512,325.00 /20/2023 DUE 04/18/20	\$493,875.00 024	.86	N/A	N/A	.0000	.00
912797GC5	10,000,000.0000 UNITE	01/11/2024 O STATES TREAS	\$9,806,100.00 SURY BILLS DTD 07/	\$9,736,544.44 /13/2023 DUE 01/11/20	\$69,555.56 024	.71	N/A	N/A	.0000	.00
912797LL9	25,000,000.0000 UNITEI	03/21/2024 O STATES TREAS	\$24,279,500.00 SURY BILLS DTD 03/	\$23,989,656.25 /23/2023 DUE 03/21/20	\$289,843.75 024	1.21	N/A	N/A	.0000	.00
SUBTOTAL	95,000,000.0000		\$92,091,800.00	\$91,238,525.69	\$853,274.31	.94			.0000	.00
COMMERCIAL PAPER DISCOUNT CORPORATE BONDS 22533UWK5	20,000,000.0000	09/19/2023 FAGRICOLE COI	\$19,947,400.00 RPORATE DISCOUN	\$19,266,500.00 T COMMERCIAL PAI	\$680,900.00 PER	3.53			.0000	.00
22533UW74	10,000,000.0000 CREDI	09/07/2023 AGRICOLE COI	\$9,991,300.00 RPORATE & INVT BI	\$9,625,641.67 K DISCOUNT COMM	\$365,658.33 IERCIAL PAPER	3.80			.0000	.00
47816GWF2	30,000,000.0000 JOHNS	09/15/2023 ON & JOHNSON I	\$29,939,100.00 DISCOUNT COMMEI	\$29,226,083.40 RCIAL PAPER	\$713,016.60	2.44			.0000	.00
59157TB28	25,000,000.0000 METLII	02/02/2024 FE SHORT TERM	\$24,406,500.00 FUNDING DISCOUN	\$23,989,916.65 VT COMMERCIAL PA	\$416,583.35 PER	1.74			.0000	.00
59157UXD7	50,000,000.0000 METLII	10/13/2023 FE SHORT TERM	\$49,687,500.00 FDG LLC DISCOUN	\$48,610,736.25 T COMMERCIAL PAI	\$1,076,763.75 PER	2.22			.0000	.00
59157UYE4	25,000,000.0000 METLII	11/14/2023 FE SHORT TERM	\$24,719,000.00 DISCOUNT COMME	\$24,274,687.50 ERCIAL PAPER	\$444,312.50	1.83			.0000	.00
59157UYF1	25,000,000.0000 METLII	11/15/2023 FE SHORT TERM	\$24,715,000.00 FDG LLC DISCOUN	\$24,273,250.00 T COMMERCIAL PAI	\$441,750.00 PER	1.82			.0000	.00
59157UYG9	13,950,000.0000	11/16/2023	\$13,788,877.50	\$13,542,892.55	\$245,984.95	1.82			.0000	.00

Page 1

General Reporting From Month End 08/31/2023 09/06/2023 09:54:06 AM PDT

ACCOUNT: 11435100 COUNTY OF VENTURA

* = Trade or Other Activity Pending

Asset ID	Units	Maturity Date	Market Value	Fed Tax Cost	Gain/Loss Amount	%	S & P Rating	Moody`s Rating	Units in Transition	Encumbrd Units
	METLIF	E SHORT TERM	FDG LLC DISCOUN	T COMMERCIAL PA	PER					
59157UZF0	24,500,000.0000 METLIF	12/15/2023 E SHORT TERM	\$24,105,550.00 FDG LLC DISCOUN	\$23,654,647.84 T COMMERCIAL PA	\$450,902.16 PER	1.91			.0000	.00
62479MWB5	10,000,000.0000 MUFG E	09/11/2023 BK LTD NY BRH 1	\$9,985,500.00 DISCOUNT COMME	\$9,629,077.80 RCIAL PAPER	\$356,422.20	3.70			.0000	.00
62479MWF6	10,000,000.0000 MUFG E	09/15/2023 BK LTD DISCOUM	\$9,979,700.00 VT COMMERCIAL P	\$9,622,652.80 APER	\$357,047.20	3.71			.0000	.00
62479MWK5	10,000,000.0000 MUFG E	09/19/2023 BK LTD N Y BRH	\$9,973,700.00 DISCOUNT COMMI	\$9,629,500.00 ERCIAL PAPER	\$344,200.00	3.57			.0000	.00
63763PE62	10,000,000. 0000 NATL S	05/06/2024 ECS CLEARING	\$9,617,700.00 CORP DISCOUNT CO	\$9,601,847.22 OMMERCIAL PAPER	\$15,852.78 R	.17			.0000	.00
63763PE70	10,000,000.0000 NATION	05/07/2024 JAL SECS CLEAF	\$9,616,100.00 RING DISCOUNT CC	\$9,600,333.33 MMERCIAL PAPER	\$15,766.67	.16			.0000	.00
74154GXD0	25,000,000.0000 PRICOA	10/13/2023 SHORT TERM F	\$24,843,750.00 DG LLC DISCOUNT	\$24,259,472.25 COMMERCIAL PAP	\$584,277.75 PER	2.41			.0000	.00
74271UXR6	15,000,000.0000 PROCTI	10/25/2023 ER & GAMBLE C	\$14,878,950.00 O DISCOUNT COMM	\$14,661,825.00 MERCIAL PAPER	\$217,125.00	1.48			.0000	.00
8923A0A52	25,000,000.0000 TOYOT	01/05/2024 A CR DE PUERTO	\$24,514,500.00 O RICO INC DISCOU	\$24,034,375.00 INT COMMERCIAL 1	\$480,125.00 PAPER	2.00			.0000	.00
8923A0E25	10,000,000.0000 TOYOT	05/02/2024 A CR DE PUERTO	\$9,623,800.00 O RICO INC DISCOU	\$9,605,486.11 INT COMMERCIAL 1	\$18,313.89 PAPER	.19			.0000	.00
89233GCU8	21,500,000.0000 TOYOT	03/28/2024 A MOTOR CRED	\$20,807,270.00 IT CORP DISCOUNT	\$20,638,972.78 COMMERCIAL PAI	\$168,297.22 PER	.82			.0000	.00
89233GDG8	10,000,000.0000 TOYOT	04/16/2024 A MTR CR CORP	\$9,648,500.00 DISCOUNT COMM	\$9,592,075.00 ERCIAL PAPER	\$56,425.00	.59			.0000	.00
89233GDJ2	10,000,000.0000 TOYOT	04/18/2024 A MOTOR CRED	\$9,645,400.00 IT CORP DISCOUNT	\$9,584,438.89 COMMERCIAL PAI	\$60,961.11 PER	.64			.0000	.00
89233GE28	20,000,000.0000 TOYOT	05/02/2024 A MTR CR CORP	\$19,247,600.00 DISCOUNT COMM	\$19,190,900.00 ERCIAL PAPER	\$56,700.00	.30			.0000	.00
89233GE77	10,000,000.0000	05/07/2024	\$9,616,100.00	\$9,604,500.00	\$11,600.00	.12			.0000	.00

General Reporting From Month End 08/31/2023 09/06/2023 09:54:06 AM PDT

ACCOUNT: 11435100 COUNTY OF VENTURA

* = Trade or Other Activity Pending

Asset ID	Units	Maturity Date	Market Value	Fed Tax Cost	Gain/Loss Amount	%	S & P Rating	Moody`s Rating	Units in Transition	Encumbrd Units
	тоуот	A MTR CR COR	P DISCOUNT COMM	ERCIAL PAPER						
SUBTOTAL	419,950,000.0000		\$413,298,797.50	\$405,719,812.04	\$7,578,985.46	1.87			.0000	.00
GOVERNMENT AGENCY DISCOU OTHER GOVERNMENT/AGEN										
313312QS2	25,000,000.0000	12/19/2023 AL FARM CRED	\$24,612,750.00 IT BANK DTD 12/19/	\$24,177,986.11 /2022 ZERO CPN 12/2	\$434,763.89 19/2023	1.80	N/A	N/A	.0000	.00
313312RK8	15,000,000.0000 FEDERA	01/05/2024 AL FARM CRED	\$14,732,100.00 IT BANK DTD 01/05/	\$14,470,783.33 /2023 ZERO CPN 01/0	\$261,316.67 05/2024	1.81	N/A	N/A	.0000	.00
313312RP7	35,000,000.0000 FEDERA	01/09/2024 AL FARM CRED	\$34,354,950.00 IT BANK DTD 01/09/	\$33,750,354.17 /2023 ZERO CPN 01/(\$604,595.83 09/2024	1.79	N/A	N/A	.0000	.00
313312SM3	50,000,000.0000 FEDER	01/31/2024 AL FARM CRED	\$48,924,500.00 IT BANK DTD 01/31/	\$48,158,222.22 /2023 ZERO CPN 01/3	\$766,277.78 31/2024	1.59	N/A	N/A	.0000	.00
313312SV3	15,000,000.0000 FEDERA	02/08/2024 AL FARM CRED	\$14,661,450.00 IT BANK DTD 02/08/	\$14,419,466.67 /2023 ZERO CPN 02/(\$241,983.33 08/2024	1.68	N/A	N/A	.0000	.00
313312UN8	25,000,000.0000 FEDERA	03/20/2024 AL FARM CRED	\$24,304,250.00 IT BANK DTD 03/20/	\$23,884,722.22 /2023 ZERO CPN 03/2	\$419,527.78 20/2024	1.76	N/A	N/A	.0000	.00
313312UW8	50,000,000.0000 FEDERA	03/28/2024 AL FARM CRED	\$48,554,500.00 IT BANK DTD 03/28/	\$47,842,777.78 2023 ZERO CPN 03/2	\$711,722.22 28/2024	1.49	N/A	N/A	.0000	.00
313384PH6	10,000,000.0000 FEDERA	11/16/2023 AL HOME LOAN	\$9,891,600.00 BANK DTD 11/16/20	\$9,609,916.67 022 ZERO CPN 11/16	\$281,683.33 //2023	2.93	N/A	N/A	.0000	.00
313384PM5	10,000,000.0000 FEDERA	11/20/2023 AL HOME LOAN	\$9,885,900.00 BANK DTD 11/21/20	\$9,610,416.67 022 ZERO CPN 11/20	\$275,483.33 /2023	2.87	N/A	N/A	.0000	.00
313384PX1	10,000,000.0000 FEDERA	11/30/2023 AL HOME LOAN	\$9,871,700.00 BANK DTD 11/30/20	\$9,599,588.00 022 ZERO CPN 11/30	\$272,112.00 //2023	2.83	N/A	N/A	.0000	.00
313384QS1	10,000,000.0000 FEDERA	12/19/2023 AL HOME LOAN	\$9,845,100.00 BANK DTD 12/19/2	\$9,585,300.00 022 ZERO CPN 12/19	\$259,800.00 /2023	2.71	N/A	N/A	.0000	.00
313384RK7	10,000,000.0000 FEDERA	01/05/202∠ AL HOME LOAN	\$9,821,400.00 BANK DTD 01/05/20	\$9,538,286.11 023 ZERO CPN 01/05	\$283,113.89 /2024	2.97	N/A	N/A	.0000	.00
313384TB5	10,000,000.0000 FEDERA	02/14/2024 AL HOME LOAN	\$9,766,000.00 BANK DTD 02/14/20	\$9,513,333.33 023 ZERO CPN 02/14	\$252,666.67 /2024	2.66	N/A	N/A	.0000	.00

Page 3

General Reporting From Month End 08/31/2023 09/06/2023 09:54:06 AM PDT

ACCOUNT: 11435100 COUNTY OF VENTURA * = Trade or Other Activity Pending

Asset ID	Units	Maturity Date	Market Value	Fed Tax Cost	Gain/Loss Amount	<u>%</u>	S & P Rating	Moody`s Rating	Units in Transition	Encumbrd Units
SUBTOTAL	275,000,000.0000		\$269,226,200.00	\$264,161,153.28	\$5,065,046.72	1.92			.0000	.00
US TREASURY NOTES AND BONE US GOVERNMENT NOTES & BO 91282CBR1	ONDS 30,000,000.0000	03/15/2024 ASURY NOTE D	\$29,187,900.00 TD 03/15/21 0.250 03	\$28,833,984.38 3/15/2024	\$353,915.62	1.23	N/A	AAA	.0000	.00
91282CBV2	50,000,000.0000 US TRE	04/15/2024 ASURY NOTE D	\$48,455,000.00 TD 04/15/21 0.375 04	\$47 , 956,650.00 1/15/2024	\$498,350.00	1.04	N/A	AAA	.0000	.00
91282CBW0	25,000,000.0000 US TRE	04/30/2026 ASURY NOTE D	\$22,609,500.00 TD 04/30/21 0.750 04	\$22,852,539.06 \$/30/2026	(\$243,039.06)	(1.06)	N/A	AAA	.0000	.00
91282CDZ1	10,000,000.0000 US TRE	02/15/2025 ASURY NOTE D	\$9,494,500.00 TD 02/15/22 1.5 02/1	\$9,486,345.00 5/2025	\$8,155.00	.09	N/A	AAA	.0000	.00
91282CEG2	25,000,000.0000 UNITEI	03/31/2024 O STATES TREA:	\$24,548,750.00 SURY NOTE DTD 03	\$24,451,799.50 3/31/2022 2.250% 03/3	\$96,950.50 31/2024	.40	N/A	AAA	.0000	.00
91282CEH0	10,000,000.0000 UNITEI	04/15/2025 O STATES TREA:	\$9,625,800.00 SURY NOTES DTD (\$9,692,187.50 04/15/2022 2.625% 04/	(\$66,387.50) /15/2025	(.68)	N/A	AAA	.0000	.00
91282CEQ0	20,000,000.0000 UNITEI	05/15/2025 O STATES TREA:	\$19,271,200.00 SURY NOTES DTD (\$19,395,616.60 05/15/2022 2.750% 05	(\$124,416.60) /15/2025	(.64)	N/A	AAA	.0000	.00
91282CEU1	10,000,000.0000 UNITEI	06/15/2025 O STATES TREA:	\$9,645,700.00 SURY NOTES DTD (\$9,680,085.00 06/15/2022 2.875% 06	(\$34,385.00) /15/2025	(.36)	N/A	AAA	.0000	.00
91282CEY3	25,000,000.0000 UNITEI	07/15/2025 O STATES TREA:	\$24,146,500.00 SURY NOTES DTD (\$24,096,439.50 07/15/2022 3.000% 07	\$50,060.50 /15/2025	.21	N/A	AAA	.0000	.00
91282CFN6	25,000,000.0000 UNITEI	09/30/2024 O STATES TREA	\$24,719,750.00 SURY NOTES DTD (\$25,052,734.38 09/30/2022 4.250% 09	(\$332,984.38) /30/2024	(1.33)	N/A	AAA	.0000	.00
91282CGE5	15,000,000.0000 UNITEI	01/15/2026 D STATES TREA:	\$14,716,350.00 SURY NOTES DTD (\$14,725,165.50 01/15/2023 3.875% 01	(\$8,815.50) /15/2026	(.06)	N/A	AAA	.0000	.00
9128284M9	25,000,000.0000 US TRE	04/30/2025 ASURY NOTE D	\$24,147,500.00 TD 04/30/18 2.875 04	\$24,395,786.25 \$/30/2025	(\$248,286.25)	(1.02)	N/A	AAA	.0000	.00
9128285C0	25,000,000.0000 US TRE	09/30/2025 ASURY NOTE D	\$24,097,750.00 TD 09/30/18 3.000 09	\$24,364,795.50 9/30/2025	(\$267,045.50)	(1.10)	N/A	AAA	.0000	.00
9128286G0	50,000,000.0000	02/29/2024	\$49,252,000.00	\$49,014,216.00	\$237,784.00	.49	N/A	AAA	.0000	.00

General Reporting From Month End 08/31/2023 09/06/2023 09:54:06 AM PDT

ACCOUNT: 11435100 COUNTY OF VENTURA

* = Trade or Other Activity Pending

Asset ID	Units	Maturity Date	Market Value	Fed Tax Cost	Gain/Loss Amount	%	S & P Rating	Moody`s Rating	Units in Transition	Encumbrd Units
	US TRE	ASURY NOTE D	TD 02/28/19 2.375 02	/29/2024						
9128286R6	75,000,000.0000 US TRE.	04/30/2024 ASURY NOTE D	\$73,450,500.00 TD 04/30/19 2.250 04	\$73,183,593.76 //30/2024	\$266,906.24	.36	N/A	AAA	.0000	.00
9128286Z8	25,000,000.0000 US TRE.	06/30/2024 ASURY NOTE D	\$24,265,750.00 TD 07/01/19 1.750 06	\$24,132,783.75 5/30/2024	\$132,966.25	.55	N/A	AAA	.0000	.00
SUBTOTAL	445,000,000.0000		\$431,634,450.00	\$431,314,721.68	\$319,728.32	.07			.0000	.00
GOVERNMENT AGENCY FHLMC										
3134GWX50	25,000,000.0000 FED HO	10/20/2023 ME LN MTG CO	\$24,823,000.00 RP MED TERM NOT	\$25,000,000.00 TE	(\$177,000.00)	(.71)	N/A	AAA	.0000	.00
3134GW6E1	40,000,000.0000 FED HO	11/02/2023 ME LN MTG CO	\$39,650,800.00 RP DTD 11/02/20 0.3	\$40,000,000.00 20 11/02/2023	(\$349,200.00)	(.87)	N/A	AAA	.0000	.00
3134GW7K6	20,000,000.0000 FED HO	11/03/2023 ME LN MTG CO	\$19,815,000.00 RP DTD 11/03/20 0.3	\$19,982,349.00 00 11/03/2023	(\$167,349.00)	(.84)	N/A	AAA	.0000	.00
3134GXAY0	20,000,000.0000 FED HO	11/13/2023 ME LN MTG CO	\$19,793,600.00 RP DTD 11/13/20 0.3	\$19,988,800.00 00 11/13/2023	(\$195,200.00)	(.98)	N/A	AAA	.0000	.00
3134GXA61	500,000.0000 FEDERA	12/30/2024 L HOME LOAN	\$491,480.00 MORTGAGE CORP	\$500,000.00 MEDIUM TERM NO	(\$8,520.00) DTE	(1.70)	AA+	AAA	.0000	.00
3134GXBL7	5,000,000.0000 FED HO	11/16/2023 ME LN MTG CO	\$4,946,300.00 RP DTD 11/16/20 0.3	\$5,002,500.00 00 11/16/2023	(\$56,200.00)	(1.12)	N/A	AAA	.0000	.00
3134GXE26	20,000,000.0000 FEDERA	09/12/2025 L HOME LOAN	\$19,405,600.00 MORTGAGE CORP	\$20,000,000.00 MEDIUM TERM NC	(\$594,400.00) DTE	(2.97)	AA+	AAA	.0000	.00
3134GXE42	20,000,000.0000 FEDERA	07/07/2025 L HOME LOAN	\$19,451,200.00 MORTGAGE CORP	\$20,000,000.00 MEDIUM TERM NO	(\$548,800.00) DTE	(2.74)	AA+	AAA	.0000	.00
3134GXF58	20,000,000.0000 FEDERA	07/11/2024 L HOME LOAN	\$19,682,600.00 MORTGAGE CORP	\$20,000,000.00 MEDIUM TERM NO	(\$317,400.00))TE	(1.59)	AA+	AAA	.0000	.00
3134GXQ64	20,000,000.0000 FEDERA	08/08/2025 L HOME LOAN	\$19,509,400.00 MORTGAGE CORP	\$20,000,000.00 MEDIUM TERM NO	(\$490,600.00) DTE	(2.45)	AA+	AAA	.0000	.00
3134GXRG1	20,000,000.0000 FEDERA	05/12/2025 L HOME LOAN	\$19,284,800.00 MORTGAGE CORP	\$19,829,000.00 MEDIUM TERM NO	(\$544,200.00) DTE	(2.74)	AA+	AAA	.0000	.00

General Reporting From Month End 08/31/2023

09/06/2023 09:54:06 AM PDT

ACCOUNT: 11435100 COUNTY OF VENTURA

* = Trade or Other Activity Pending

Asset ID	Units	Maturity Date	Market Value	Fed Tax Cost	Gain/Loss Amount	%	S & P Rating	Moody`s Rating	Units in Transition	Encumbrd Units
3134GXS47	5,000,000. 0000 FEDERA	08/28/2025 L HOME LOAN I	\$4,907,600.00 MORTGAGE CORP I	\$5,000,000.00 DTD 08/31/2022 4.2009	(\$92,400.00) % 08/28/2025	(1.85)	AA+	AAA	.0000	.00
3134GXZA5	2,375,000.0000 FEDERA	06/30/2025 L HOME LOAN I	\$2,306,932.50 MORTGAGE CORP 1	\$2,375,000.00 MEDIUM TERM NOT	(\$68,067.50) E	(2.87)	AA+	AAA	.0000	.00
3134GX2C7	10,000,000. 0000 FEDERA	09/29/2025 L HOME LOAN I	\$9,816,700.00 MORTGAGE CORP !	\$10,000,000.00 MEDIUM TERM NOT	(\$183,300.00) E	(1.83)	AA+	AAA	.0000	.00
3134GX5M2	4,250,000. 0000 FEDERA	07/25/2024 L HOME LOAN	\$4,224,967.50 MORTGAGE CORP I	\$4,250,000.00 MEDIUM TERM NOT	(\$25,032.50) E	(.59)	AA+	AAA	.0000	.00
3134GX6T6	5,000,000. 0000 FEDERA	10/25/2024 AL HOME LOAN	\$4,967,300.00 MORTGAGE CORP 1	\$5,000,000.00 MEDIUM TERM NOT	(\$32,700.00) E	(.65)	AA+	AAA	.0000	.00
3134GX6U3	5,000,000.0000 FEDERA	10/17/2024 L HOME LOAN	\$4,963,850.00 MORTGAGE CORP I	\$5,000,000.00 MEDIUM TERM NOT	(\$36,150.00) E	(.72)	AA+	AAA	.0000	.00
3134GY4B5	5,000,000.0000 FEDERA	08/26/2024 AL HOME LOAN 1	\$4,968,150.00 MORTGAGE CORP I	\$5,000,000.00 MEDIUM TERM NOT	(\$31,850.00) E	(.64)	AA+	AAA	.0000	.00
3134GY6Z0	1,770,000.0000 FEDERA	03/22/2024 L HOME LOAN	\$1,764,336.00 MORTGAGE CORP 1	\$1,770,000.00 MEDIUM TERM NOT	(\$5,664.00) E	(.32)	AA+	AAA	.0000	.00
3134GY7F3	10,000,000.0000 FEDERA	09/27/2024 AL HOME LOAN	\$9,945,300.00 MORTGAGE CORP I	\$10,000,000.00 MEDIUM TERM NOT	(\$54,700.00) E	(.55)	AA+	AAA	.0000	.00
3137EAEZ8	10,000,000. 0000 FED HO	11/06/2023 ME LN MTG COI	\$9,911,700.00 RP DTD 11/05/20 0.25	\$9,599,410.00 50 11/06/2023	\$312,290.00	3.25	AA+	AAA	.0000	.00
3137EAFA2	2,538,000.0000 FED HO	12/04/2023 ME LN MTG COI	\$2,501,199.00 RP DTD 12/04/20 0.25	\$2,434,525.74 50 12/04/2023	\$66,673.26	2.74	AA+	AAA	.0000	.00
FNMA 3135GADD0	775,000.0000 FEDERA	12/20/2023 AL NATIONAL M	\$773,481.00 ORTGAGE ASSN DT	\$775,000.00 TD 12/20/2022 5.000%	(\$1,519.00) 12/20/2023	(.20)	N/A	N/A	.0000	.00
3135GADK4	3,315,000.0000 FEDERA	12/27/2023 AL NATIONAL M	\$3,308,171.10 ORTGAGE ASSN D1	\$3,315,000.00 FD 12/27/2022 5.000%	(\$6,828.90) 12/27/2023	(.21)	N/A	N/A	.0000	.00
3135GADP3	10,000,000.0000 FEDERA	12/15/2023 AL NATIONAL M	\$9,980,400.00 ORTGAGE ASSN D	\$10,000,000.00 TD 12/15/2022 5.000%	(\$19,600.00) 12/15/2023	(.20)	N/A	N/A	.0000	.00
3135G03U5	10,391,000.0000	04/22/2025	\$9,678,696.95	\$9,706,077.24	(\$27,380.29)	(.28)	AA+	AAA	.0000	.00

General Reporting From Month End 08/31/2023 09/06/2023 09:54:06 AM PDT

ACCOUNT: 11435100 COUNTY OF VENTURA * = Trade or Other Activity Pending

Asset ID	Units	Maturity Date	Market Value	Fed Tax Cost	Gain/Loss Amount	%	S & P Rating	Moody`s Rating	Units in Transition	Encumbrd Units
	FED NA	TL MTG ASSN DTI	04/24/20 0.625 04	/22/2025						
3135G06V0	5,000,000.0000 FEDERA	08/28/2025 L NATIONAL MOI	\$4,884,950.00 RTGAGE ASSN DI	\$4,923,750.00 TD 08/30/2022 4.125%	(\$38,800.00) 5 08/28/2025	(.79)	AA+	AAA	.0000	.00
OTHER GOVERNMENT/AGENCY 3130ALJ70	35,000,000.0000	03/12/2024 ME LN BK DTD 03/	\$34,068,650.00 /12/21 0.400 03/12/2	\$34,999,000.00 2024	(\$930,350.00)	(2.66)	AA+	AAA	.0000	.00
3130ALTJ3	10,000,000.0000 FED HO	04/08/2024 ME LN BK DTD 04/	\$9,695,300.00 /08/21 0.375 04/08/2	\$10,000,000.00 2024	(\$304,700.00)	(3.05)	AA+	AAA	.0000	.00
3130ALTY0	25,000,000.0000 FED HO	05/17/2024 ME LN BK DTD 04/	\$24,110,500.00 /08/21 0.400 05/17/2	\$25,000,000.00 2024	(\$889,500.00)	(3.56)	AA+	AAA	.0000	.00
3130ALVY7	10,000,000.0000 FED HOI	04/15/2024 ME LN BK DTD 04/	\$9,687,800.00 /15/21 0.400 04/15/2	\$10,000,000.00 2024	(\$312,200.00)	(3.12)	AA+	AAA	.0000	.00
3130ALXQ2	10,000,000.0000 FED HO	04/29/2024 ME LN BK DTD 04/	\$9,674,700.00 /29/21 0.500 04/29/2	\$10,000,000.00 2024	(\$325,300.00)	(3.25)	AA+	AAA	.0000	.00
3130ALX74	4,450,000.0000 FED HO	04/22/2024 ME LN BK DTD 04/	\$4,308,045.00 /22/21 0.450 04/22/2	\$4,449,876.88 2024	(\$141,831.88)	(3.19)	AA+	AAA	.0000	.00
3130AMHH8	7,105,000.0000 FED HOI	08/01/2024 ME LN BK DTD 06/	\$6,784,280.30 /01/21 0.410 08/01/2	\$7,105,000.00 2024	(\$320,719.70)	(4.51)	AA+	AAA	.0000	.00
3130AMPY2	10,000,000.0000 FED HOI	08/14/2024 ME LN BK DTD 06/	\$9,541,800.00 /21/21 0.510 08/14/2	\$10,000,000.00 2024	(\$458,200.00)	(4.58)	AA+	AAA	.0000	.00
3130AMP55	20,000,000.0000 FED HOI	08/08/2024 ME LN BK DTD 06/	\$19,096,600.00 /15/21 0.505 08/08/2	\$20,000,000.00 2024	(\$903,400.00)	(4.52)	AA+	AAA	.0000	.00
3130AMP63	10,000,000.0000 FED HOI	06/21/2024 ME LN BK SER 000	\$9,606,600.00 0	\$10,000,000.00	(\$393,400.00)	(3.93)	AA+	AAA	.0000	.00
3130AMSF0	10,000,000.0000 FED HOI	06/28/2024 ME LN BK SER 000	\$9,596,200.00 0	\$10,000,000.00	(\$403,800.00)	(4.04)	AA+	AAA	.0000	.00
3130AMT85	5,000,000.0000 FED HOI	06/28/2024 ME LN BK SER 000	\$4,795,150.00	\$5,000,000.00	(\$204,850.00)	(4.10)	AA+	AAA	.0000	.00
3130AMVJ8	5,000,000.0000 FED HOI	06/28/2024 ME LN BK SER 000	\$4,793,150.00 0	\$5,000,000.00	(\$206,850.00)	(4.14)	AA+	AAA	.0000	.00

Page 7

General Reporting From Month End 08/31/2023 09/06/2023 09:54:06 AM PDT

ACCOUNT: 11435100 COUNTY OF VENTURA

* = Trade or Other Activity Pending

Asset ID	Units	Maturity Date	Market Value	Fed Tax Cost	Gain/Loss Amount	<u>%</u>	S & P Rating	Moody`s Rating	Units in Transition	Encumbrd Units
3130AMXL1	10,000,000.0000 FED HC	07/15/2024 ME LN BK DTD	\$9,577, 800 .00 07/15/21 0.500 07/15/	\$10,000,000.00 2024	(\$422,200.00)	(4.22)	AA+	AAA	.0000	.00
3130AM3L4	10,000,000.0000 FED HC	07/05/2024 ME LN BK DTD	\$9,589,500.00 05/12/21 0.500 07/05/	\$10,000,000.00 2024	(\$410,500.00)	(4.11)	AA+	AAA	.0000	.00
3130ANGW4	14,685,000. 0000 FEDER.	11/15/2024 AL HOME LOAN	\$13,843,843.20 BANK DTD 08/16/20	\$13,442,913.33 21 0.500% 11/15/202	\$400,929.87 24	2.98	AA+	AAA	.0000	.00
3130ANPS3	20,000,000.0000 FED HC	10/25/2024 ME LN BK DTD	\$18,934,600.00 09/01/21 0.575 10/25/	\$20,000,000.00 2024	(\$1,065,400.00)	(5.33)	AA+	AAA	.0000	.00
3130ANQF0	20,000,000.0000 FED HC	10/30/2024 ME LN BK SER (\$18,930,200.00	\$20,000,000.00	(\$1,069,800.00)	(5.35)	AA+	AAA	.0000	.00
3130ANS84	20,000,000.0000 FED HC	11/01/2024 ME LN BK DTD	\$18,897,000.00 09/08/21 0.550 11/01/	\$20,000,000.00 2024	(\$1,103,000.00)	(5.52)	AA+	AAA	.0000	.00
3130ANUE8	25,000,000.0000 FED HC	11/08/2024 ME LN BK DTD	\$23,603,250.00 09/16/21 0.550 11/08/	\$25,000,000.00 2024	(\$1,396,750.00)	(5.59)	AA+	AAA	.0000	.00
3130ANV49	20,000,000.0000 FED HC	11/15/2024 ME LN BK DTD	\$18,881,000.00 09/22/21 0.615 11/15/	\$20,000,000.00 2024	(\$1,119,000.00)	(5.60)	AA+	AAA	.0000	.00
3130ANV56	20,000,000.0000 FED HC	11/15/2024 ME LN BK DTD	\$18,883,400.00 09/22/21 0.625 11/15/	\$20,000,000.00 2024	(\$1,116,600.00)	(5.58)	AA+	AAA	.0000	.00
3130AN2S8	20,000,000.0000 FED HC	09/03/2024 DME LN BK DTD	\$19,048,600.00 07/12/21 0.570 09/03/	\$20,000,000.00 2024	(\$951,400.00)	(4.76)	AA+	AAA	.0000	.00
3130AN3M0	25,000,000.0000 FED HC	09/06/2024 DME LN BK DTD	\$23,805,000.00 07/14/21 0.580 09/06/	\$25,000,000.00 2024	(\$1,195,000.00)	(4.78)	AA+	AAA	.0000	.00
3130AN3N8	15,000,000.0000 FED HC	09/11/2024 DME LN BK DTD	\$14,276,550.00 07/20/21 0.600 09/11/	\$15,000,000.00 2024	(\$723,450.00)	(4.82)	AA+	AAA	.0000	.00
3130APAN5	25,000,000.0000 FED HC	12/13/2024 DME LN BK DTD	\$23,480,500.00 10/21/21 0.610 12/13/	\$25,000,000.00 2024	(\$1,519,500.00)	(6.08)	AA+	AAA	.0000	.00
3130APNN1	20,000,000.0000 FED HC	11/01/2024 ME LN BK DTD	\$18,943,000.00 11/01/21 0.900 11/01/	\$20,000,000.00 2024	(\$1,057,000.00)	(5.29)	AA+	AAA	.0000	.00
3130APQU2	5,000,000.0000	11/22/2023	\$4,943,650.00	\$5,000,000.00	(\$56,350.00)	(1.13)	AA+	AAA	.0000	.00

General Reporting From Month End 08/31/2023 09/06/2023 09:54:06 AM PDT

ACCOUNT: 11435100 COUNTY OF VENTURA

* = Trade or Other Activity Pending

Asset ID	Units	Maturity Date	Market Value	Fed Tax Cost	Gain/Loss Amount	%	S & P Rating	Moody`s Rating	Units in Transition	Encumbrd Units
	FED HO	ME LN BK DTD 1	11/22/21 0.650 11/22/20	023						
3130APQ81	5,000,000.0000 FED HO	11/08/2024 ME LN BK DTD 1	\$4,739,050.00 11/08/21 1.000 11/08/24	\$5,000,000.00 024	(\$260,950.00)	(5.22)	AA+	AAA	.0000	.00
3130APU29	10,835,000.0000 FED HO	11/09/2023 ME LN BK DTD 1	\$10,733,151.00 11/12/21 0.500 11/09/20	\$10,420,951.31 023	\$312,199.69	3.00	AA+	AAA	.0000	.00
3130APXH3	15,000,000.0000 FED HO	11/27/2023 ME LN BK DTD 1	\$14,827,350.00 11/29/21 0.800 11/27/24	\$14,624,000.00 023	\$203,350.00	1.39	AA+	AAA	.0000	.00
3130AQ6F5	20,000,000.0000 FED HO	12/28/2023 ME LN BK DTD 1	\$19,695,000.00 12/28/21 0.800 12/28/20	\$20,000,000.00 023	(\$305,000.00)	(1.53)	AA+	AAA	.0000	.00
3130ARHG9	24,470,000.0000 FEDERA	02/28/2024 L HOME LOAN	\$24,083,129.30 BANK DTD 03/25/202	\$23,912,301.78 2 2.125% 02/28/2024	\$170,827.52	.71	AA+	AAA	.0000	.00
3130ARYU9	10,000,000.0000 FEDERA	02/23/2024 L HOME LOAN 1	\$9,878,800.00 BANK DTD 05/23/202	\$10,000,000.00 2 3.000% 02/23/2024	(\$121,200.00)	(1.21)	AA+	AAA	.0000	.00
3130ASHB8	10,000,000.0000 FEDERA	06/30/2025 L HOME LOAN 1	\$9,763,800.00 BANK DTD 06/30/202	\$10,000,000.00 2 4.000% 06/30/2025	(\$236,200.00)	(2.36)	AA+	AAA	.0000	.00
3130ASKE8	15,000,000.0000 FEDERA	12/28/2023 L HOME LOAN 1	\$14,889,750.00 BANK DTD 06/28/202	\$15,000,000.00 2 3.300% 12/28/2023	(\$110,250.00)	(.74)	AA+	AAA	.0000	.00
3130ASYL7	240,000.0000 FEDERA	08/28/2024 L HOME LOAN	\$235,972.80 BANK DTD 08/30/202	\$235,800.00 2 3.750% 08/28/2024	\$172.80	.07	AA+	AAA	.0000	.00
3130AS7E3	1,000,000.0000 FEDERA	12/16/2024 L HOME LOAN 1	\$973,020.00 BANK DTD 06/16/202	\$965,488.00 2 3.250% 12/16/2024	\$7,532.00	.78	AA+	AAA	.0000	.00
3130ATMF1	3,530,000.0000 FEDERA	10/28/2024 L HOME LOAN 1	\$3,505,290.00 BANK DTD 10/28/202	\$3,530,000.00 2 5.050% 10/28/2024	(\$24,710.00)	(.70)	AA+	AAA	.0000	.00
3130ATTN7	10,000,000.0000 FEDERA	10/17/2024 L HOME LOAN 1	\$9,926,600.00 BANK DTD 11/02/202	\$10,000,000.00 2 5.000% 10/17/2024	(\$73,400.00)	(.73)	AA+	AAA	.0000	.00
3130ATT31	33,840,000.0000 FEDERA	10/03/2024 L HOME LOAN 1	\$33,542,884.80 BANK DTD 10/28/202	\$33,966,561.60 2 4.500% 10/03/2024	(\$423,676.80)	(1.25)	AA+	AAA	.0000	.00
3130ATVJ3	10,000,000.0000 FEDERA	12/06/2023 L HOME LOAN 1	\$9,979,800.00 BANK DTD 11/07/202	\$10,000,000.00 2 5.000% 12/06/2023	(\$20,200.00)	(.20)	AA+	AAA	.0000	.00
3130ATVP9	5,560,000.0000	11/09/2023	\$5,553,161.20	\$5,561,134.24	(\$7,973.04)	(.14)	N/A	AAA	.0000	.00

General Reporting From Month End 08/31/2023 09/06/2023 09:54:06 AM PDT

ACCOUNT: 11435100 COUNTY OF VENTURA * = Trade or Other Activity Pending

Asset ID	Units	Maturity Date	Market Value	Fed Tax Cost	Gain/Loss Amount	%	S & P Rating	Moody`s Rating	Units in Transition	Encumbrd Units
	FEDERA	L HOME LOAN	BANK DTD 11/09/202	22 4.875% 11/09/2023						
3130ATYA9	5,000,000.0000 FEDERA	12/15/2023 L HOME LOAN	\$4,989,550.00 BANK DTD 12/15/202	\$5,000,000.00 22 5.000% 12/15/2023	(\$10,450.00)	(.21)	N/A	AAA	.0000	.00
3130AUDH4	7,000,000.0000 FEDERA	12/22/2023 L HOME LOAN	\$6,979,770.00 BANK DTD 12/22/202	\$7,000,000.00 22 4.750% 12/22/2023	(\$20,230.00)	(.29)	N/A	AAA	.0000	.00
3130AUU28	10,000,000.0000 FEDERA	02/08/2024 L HOME LOAN	\$9,971,100.00 BANK DTD 02/08/202	\$10,000,000.00 23 5.000% 02/08/2024	(\$28,900.00)	(.29)	N/A	AAA	.0000	.00
3130AU2H6	5,000,000.0000 FEDERA	12/01/2023 L HOME LOAN	\$4,988,650.00 BANK DTD 12/01/202	\$4,999,750.00 22 4.875% 12/01/2023	(\$11,100.00)	(.22)	N/A	AAA	.0000	.00
3130AU2Q6	5,000,000.0000 FEDERA	12/19/2023 AL HOME LOAN	\$4,992,300.00 BANK DTD 12/19/202	\$5,003,993.30 22 5.000% 12/19/2023	(\$11,693.30)	(.23)	N/A	AAA	.0000	.00
3130AU4F8	8,610,000.0000 FEDERA	09/27/2023 L HOME LOAN	\$8,604,403.50 BANK DTD 12/27/202	\$8,610,000.00 22 4.875% 09/27/2023	(\$5,596.50)	(.07)	N/A	N/A	.0000	.00
3130A3DL5	1,025,000.0000 FED HO	09/08/2023 ME LN BK DTD	\$1,024,518.25 10/17/14 2.375 09/08/2	\$1,005,709.50 2023	\$18,808.75	1.87	AA+	AAA	.0000	.00
3133EMCQ3	10,000,000.0000 FED FA	10/13/2023 RM CREDIT BK I	\$9,937,400.00 DTD 10/13/20 0.280 10	\$9,993,500.00 D/13/2023	(\$56,100.00)	(.56)	AA+	AAA	.0000	.00
3133EMMN9	5,000,000.0000 FED FA	01/11/2024 RM CREDIT BK 1	\$4,904,000.00 DTD 01/11/21 0.190 0	\$ 4,993,900.00 1/11/2024	(\$89,900.00)	(1.80)	AA+	AAA	.0000	.00
3133EM6N7	3,540,000.0000 FED FA	09/27/2023 RM CREDIT BK 1	\$3,526,654.20 DTD 09/27/21 0.170 09	\$3,512,830.50 9/27/2023	\$13,823.70	.39	AA+	AAA	.0000	.00
3133ENYF1	900,000.0000 FEDERA	12/07/2023 AL FARM CREDI	\$892,998.00 T BANK DTD 06/07/2	\$879,525.00 022 2.720% 12/07/202	\$13,473.00 3	1.53	AA+	AAA	.0000	.00
3133EN2X7	10,000,000.0000	02/23/2024	\$9,970,100.00	\$10,000,000.00 022 5.040% 02/23/202	(\$29,900.00)	(.30)	AA+	AAA	.0000	.00
3133EPBH7	35,000,000.0000 FEDER/	02/21/2025	\$34,784,400.00 T BANK DTD 02/21/2	\$35,245,760.00 2023 4.750% 02/21/202	(\$461,360.00) 5	(1.31)	AA+	AAA	.0000	.00
3133EPCW3	15,000,000.0000	03/10/2025	\$14,977,650.00	\$15,207,750.00 2023 5.000% 03/10/202	(\$230,100.00)	(1.51)	AA+	AAA	.0000	.00
3133EPDW2	25,000,000.0000	03/21/2025	\$24,601,750.00	\$24,991,950.00	(\$390,200.00)	(1.56)	AA+	AAA	.0000	.00

General Reporting From Month End 08/31/2023 09/06/2023 09:54:06 AM PDT

ACCOUNT: 11435100 COUNTY OF VENTURA

* = Trade or Other Activity Pending

Asset ID	Units	Maturity Date	Market Value	Fed Tax Cost	Gain/Loss Amount	%	S & P Rating	Moody`s Rating	Units in Transition	Encumbrd Units
	FEDERA	L FARM CREDI	T BANK DTD 03/2	/2023 4.125% 03/21/2	025					
3133EPMU6	10,000,000.0000 FEDERA	06/15/2026 L FARM CREDI	\$9,892,800.00 T BANK DTD 06/11	\$9,985,200.00 5/2023 4.250% 06/15/2	(\$92,400.00) 026	(.93)	AA+	AAA	.0000	.00
3133EPNB7	25,000,000.0000 FEDERA	06/20/2025 L FARM CREDI	\$24,844,750.00 T BANK DTD 06/20	\$24,826,813.83)/2023 4.625% 06/20/2	\$17,936.17 025	.07	AA+	AAA	.0000	.00
SUBTOTAL	1,087,704,000.0000		\$1,059,363,735.60	\$1,083,921,121.25	(\$24,557,385.65)	(2.27)			.0000	.00
MUNICIPAL - TAX EXEMPT GENERAL OBLIGATION 073851FR3	210,000.0000 BEARDS	05/01/2024 LEY CA SCH DI	\$207,007.50 ST REF	\$219,263.10	(\$12,255.60)	(5.59)	AA	N/A	.0000	.00
799038LN2	100,000.0000 SAN MA	09/01/2023 TEO CNTY CAL	\$100,000.00 IFORNIA CMNTY	\$103,981.00 CLG GENERAL OBI	(\$3,981.00) LIGATION	(3.83)	AAA	AAA	.0000	.00
OTHER REVENUE 17132EAH7	100,000.0000 CHULA	05/01/2024 VISTA CA MUNI	\$100,440.00 I FING AUTH REF	\$110,320.00	(\$9,880.00)	(8.96)	AA-	N/A	.0000	.00
317075FB0	125,000.0000 FILLMO	05/01/2024 RE CA PUBLIC I	\$126,553.75 FING AUTH FILLM	\$142,336.25 ORE WTR RECYCLI	(\$15,782.50) NG FING	(11.09)	AA	A2	.0000	.00
378451AJ7	110,000.0000 GLENDA	12/01/2023 LE CA REDEV A	\$110,156.20 AGY SUCCESSO R	\$120,231.10 EF-SUB-CENT GLEN	(\$10,074.90) DALE REDEV PR	(8.38)	AA	N/A	.0000	.00
50420BBU5	255,000.0000 LA QUIN	09/01/2023 TA CA REDEV .	\$255,000.00 AGY SUCCESS RE	\$283,718.10 F-LA QUINTA REDE	(\$28,718.10) V PROJ AREAS	(10.12)	N/A	N/A	.0000	.00
544445QN2	115,000.0000 LOS ANG	05/15/2024 GELES CA DEPT	\$115,962.55 OF ARPTS A AM1	\$130,374.35 S-SENIOR-SER C	(\$14,411.80)	(11.05)	AA	AA2	.0000	.00
564547MS3	100,000.0000 MANTEO	09/01/2023 CA CA UNIF SCH	\$100,000.00 H DIST SPL T REF-	\$108,182.00 CMINTY FACS DIST	(\$8,182.00) #2000-3	(7.56)	AA	N/A	.0000	.00
797299LF9	450,000.0000 SAN DIE	10/15/2023 GO CA PUBLIC	\$450,868.50 FACS FINGA REF-	\$500,845.50 BALLPARK	(\$49,977.00)	(9.98)	AA-	N/A	.0000	.00
801577LD7	125,000.0000 SANTA (11/15/2023 CLARA CNTY C.	\$125,436.25 A FING AUTH REF	\$134,612.50 -SER A	(\$9,176.25)	(6.82)	AA+	N/A	.0000	.00
86460CCC7	190,000.0000	04/01/2024	\$191,658.70	\$216,033.80	(\$24,375.10)	(11.28)	AA	N/A	.0000	.00

Page 11

General Reporting From Month End 08/31/2023 09/06/2023 09:54:06 AM PDT

ACCOUNT: 11435100 COUNTY OF VENTURA

* = Trade or Other Activity Pending

Asset ID	Units	Maturity Date	Market Value	Fed Tax Cost	Gain/Loss Amount	%	S & P Rating	Moody`s Rating	Units in Transition	Encumbrd Units
	SUCCES	SOR AGY RANC	HO MIRAGE RE REF	-MERGED REDEV P	PROJ NORTHSID					
870474AK9	100,000.0000 SWEET	09/01/2023 WATER CA UN HI	\$100,000.00 IGH SCH DIST REF	\$110,495.00	(\$10,495.00)	(9.50)	AA	N/A	.0000	.00
89137CAQ5	100,000.0000 TORRA	09/01/2023 NCE CA REDEV A	\$100,000.00 AGY SUCCESSO REF	\$110,920.00 TAX ALLOCATION	(\$10,920.00) N-SER B	(9.84)	A+	N/A	.0000	.00
CERTIFICATES OF PARTICIPAT	TION					(10.00)		27/4		00
428061DJ1	100,000.0000 HESPEF	02/01/2024 JA CA UNIF SCH	\$100,588.00 DIST COPS REF	\$112,768.00	(\$12,180.00)	(10.80)	AA	N/A	.0000	.00
796815YZ5	100,000.0000 SAN BE	10/01/2023 RNARDINO CNT	\$100,130.00 Y CA COPS ARROW	\$111,735.00 HEAD PROJ-REF-SE	(\$11,605.00) R A	(10.39)	AA	AA2	.0000	.00
79765DW55	100,000.0000 SAN FR	04/01/2024 ANCISCO CITY &	\$100,964.00 CNTY CA C MOSCO	\$113,543.00 ONE CONVENTION	(\$12,579.00) CTR EXPANSI	(11.08)	AA+	AA2	.0000	.00
SUBTOTAL	2,380,000.0000		\$2,384,765.45	\$2,629,358.70	(\$244,593.25)	(9.30)			.0000	.00
MUNICIPAL - TAXABLE										
GENERAL OBLIGATION 13063DJ82	10,000,000.0000 CALIFC	10/01/2023 RNIA ST TXBL-B	\$9,970,100.00 ID GROUP A	\$10,145,200.00	(\$175,100.00)	(1.73)	AA-	AA2	.0000	.00
190335LM9	2,000,000.0000 COAST	08/01/2024 CALIFORNIA CM	\$1,923,380.00 INTY CLG DIST GEN	\$1,907,080.00 IERAL OBLIGATION	\$16,300.00 N	.85	AA+	AA1	.0000	.00
345102PF8	2,215,000.0000 FOOTH	08/01/2024 ILL-DE ANZA CA	\$2,119,400.60 LIFORNIA CMNTY (\$2,074,214.05 GENERAL OBLIGAT	\$45,186.55 TION	2.18	AAA	AAA	.0000	.00
345102PG6	425,000.0000 FOOTH	08/01/2025 ILL-DE ANZA CA	\$392,517.25 CMNTY CLGD TXB	\$384,221.30 L-REF-SER B	\$8,295.95	2.16	AAA	AAA	.0000	.00
373385JC8	11,135,000.0000 GEORG	07/01/2024 IA ST TXBL-SER	\$10,677,240.15 B-1	\$11,135,000.00	(\$457,759.85)	(4.11)	AAA	AAA	.0000	.00
378460YU7	930,000.0000 GLEND	09/01/2023 ALE CA UNIF SCI	\$930,000.00 H DIST TXBL-REF	\$930,000.00	\$.00	.00	AA	AA1	.0000	.00
432272FT4	230,000.0000 HILLSE	09/01/2024 OROUGH CALIFO	\$219,935.20 ORNIA SCH DIST GE	\$216,425.40 ENERAL OBLIGATIO	\$3,509.80 DN	1.62	AAA	N/A	.0000	.00
439413GB5	155,000.0000	08/01/2024	\$148,373.75	\$155,000.00	(\$6,626.25)	(4.28)	AA	N/A	.0000	.00

General Reporting From Month End 08/31/2023 09/06/2023 09:54:06 AM PDT

ACCOUNT: 11435100 COUNTY OF VENTURA * = Trade or Other Activity Pending

Asset ID	Units	Maturity Date	Market Value	Fed Tax Cost	Gain/Loss Amount	%	S & P Rating	Moody`s Rating	Units in Transition	Encumbrd Units
	HOPE C.	A ELEM SCH DIST	TXBL-REF							
444258HQ3	100,000.0000 HUENEI	08/01/2024 ME CALIFORNIA B	\$95,873.00 ELEM SCH DIST GE	\$95,170.00 NERAL OBLIGATIO	\$703.00 DN	.74	AA	N/A	.0000	.00
542411NY5	450,000.0000 LONG B	05/01/2024 EACH CA CMNTY	\$439,767.00 CLG DIST TXBL-R	\$470,605.50 EF	(\$30,838.50)	(6.55)	AA	AA2	.0000	.00
544290ЛН3	100,000.0000 LOS AL	10/01/2024 TOS CA SCH DIST	\$95,378.00 TXBL	\$95,380.00	(\$2.00)	.00	AA+	N/A	.0000	.00
56781RGR2	550,000.0000 MARIN	08/01/2024 CA CMNTY CLG E	\$537,784.50 DIST GENERAL OBI	\$534,413.00 LIGATION	\$3,371.50	.63	AAA	AAA	.0000	.00
574193TQ1	5,030,000.0000 MARYL	08/01/2024 AND ST TXBL-REI	\$4,814,062.10 F-SER C	\$5,028,658.50	(\$214,596.40)	(4.27)	AAA	AAA	.0000	.00
574193UG1	17,765,000.0000 MARYL	03/01/2024 AND ST TXBL-SEF	\$17,328,336.30 R B	\$17,765,000.00	(\$436,663.70)	(2.46)	AAA	AAA	.0000	.00
574193UV8	7,040,000.0000 MARYL	08/01/2024 AND ST TXBL-SEC	\$6,734,675.20 COND SER B	\$7,040,000.00	(\$305,324.80)	(4.34)	AAA	AAA	.0000	.00
623040NR9	150,000.0000 MOUNT	08/01/2024 SAN ANTONIO CA	\$143,565.00 A CMNTY CLG TXI	\$150,309.00 3L-REF	(\$6,744.00)	(4.49)	AA	AA1	.0000	.00
6712054J8	600,000.0000 OAK GR	08/01/2024 OVE CA SCH DIST	\$573,528.00 F TXBL-REF	\$600,000.00	(\$26,472.00)	(4.41)	AA	AA3	.0000	.00
677765GV5	115,000.0000 OHLON	08/01/2024 E CA CMNTY CLG	\$111,277.45 DIST TXBL-REF	\$117,413.85	(\$6,136.40)	(5.23)	AA+	AA1	.0000	.00
797272QQ7	255,000.0000 SAN DIE	08/01/2025 GO CA CMNTY C	\$241,638.00 LG DIST TXBL-REI	\$239,557.20 S-SER A	\$2,080.80	.87	AAA	AA1	.0000	.00
797272RL7	130,000.0000 SAN DIE	08/01/2024 GO CALIFORNIA	\$124,983.30 CMNTY CLG DIST	\$122,112.90 GENERAL OBLIGA	\$2,870.40 ATION	2.35	AAA	AA1	.0000	.00
798135E88	100,000.0000 SAN JOS	09/01/2025 SE CA TXBL-SER E	\$94,883.00	\$93,160.00	\$1,723.00	1.85	AA+	AA1	.0000	.00
799408Z77	2,870,000.0000 SAN RA	08/01/2024 MON VLY CA UNI	\$2,747,479.70 F SCH DIST TXBL-	\$2,706,480.80 REF	\$40,998.90	1.51	AA+	AA1	.0000	.00
801546QU9	990,000.0000	08/01/2024	\$959,973.30	\$1,005,922.00	(\$45,948.70)	(4.57)	AAA	N/A	.0000	.00

Page 13

General Reporting From Month End 08/31/2023 09/06/2023 09:54:06 AM PDT

ACCOUNT: 11435100 COUNTY OF VENTURA

* = Trade or Other Activity Pending

Asset ID	Units	Maturity Date	Market Value	Fed Tax Cost	Gain/Loss Amount	%	S & P Rating	Moody`s Rating	Units in Transition	Encumbrd Units
	SANTA	CLARA CNTY CA	TXBL-SER B							
802385RP1	125,000.0000 SANTA	08/01/2024 MONICA CALIFO	\$119,715.00 DRNIA CMNT CLG D	\$116,176.25 IS GENERAL OBLIG	\$3,538.75 ATION	3.05	AA+	AA2	.0000	.00
802498YY5	145,000.0000 SANTA	08/01/2024 MONICA-MALIB	\$138,576.50 U CA UNIF SC TXBL	\$144,898.50 -REF	(\$6,322.00)	(4.36)	AA+	AA1	.0000	.00
835569GR9	1,300,000.0000 SONOM	08/01/2024 A CNTY CA JNR	\$1,260,155.00 CLG DIST TXBL-REI	\$1,363,080.00	(\$102,925.00)	(7.55)	AA	AA2	.0000	.00
923040GU7	350,000.0000 VENTUI	08/01/2024 RA CNTY CA CM	\$338,625.00 NTY CLG DIST TXB	\$358,113.00 L-REF	(\$19,488.00)	(5.44)	AA+	AA1	.0000	.00
923040GV5	175,000.0000 VENTUI	08/01/2025 RA CNTY CALIFO	\$164,876.25 DRNIA CMNTY CLG	\$163,784.25 GENERAL OBLIGAT	\$1,092.00 FION	.67	AA+	AA1	.0000	.00
9281097H4	585,000.0000 VIRGIN	06/01/2024 IA ST TXBL-REF-	\$574,715.70 SER B	\$632,326.50	(\$57,610.80)	(9.11)	AAA	AAA	.0000	.00
928346PV1	2,350,000.0000 VISTA (08/01/2024 CA UNIF SCH DIS	\$2,246,882.00 T TXBL-REF	\$2,361,397.50	(\$114,515.50)	(4.85)	AA	N/A	.0000	.00
9523474U3	4,375,000.0000 W CONT	08/01/2024 FRA COSTA CA U	\$4,184,337.50 NIF SCH DIS TXBL-	\$4,375,000.00 REF-SER B	(\$190,662.50)	(4.36)	AA	N/A	.0000	.00
TRANSPORTATION REVENUE 683042AJ4	115,000.0000 ONTAR:	05/15/2025 IO CALIFORNIA	\$109,790.50 INTL AIRPORT AIRP	\$112,044.50 ORT REVENUE	(\$2,254.00)	(2.01)	AA	N/A	.0000	.00
UTILITY REVENUE 088013FF9	125,000.0000 BEVERI	06/01/2024 LY HILLS CALIFO	\$120,615.00 DRNIA PUBLIC FING	\$117,882.50 WATER REVENUE	\$2,732.50	2.32	AAA	N/A	.0000	.00
088013FG7	205,000.0000 BEVERI	06/01/2025 LY HILLS CALIFO	\$189,834.10 DRNIA PUBLIC FING	\$185,966.50 WATER REVENUE	\$3,867.60	2.08	AAA	N/A	.0000	.00
283062FD4	690,000.0000 EL DOR	01/01/2025 ADO CALIFORN	\$670,252.20 IA IRR DIST WATER	\$687,302.10 REVENUE	(\$17,049.90)	(2.48)	AA	N/A	.0000	.00
77735AAE7	140,000.0000 ROSEDA	01/01/2025 ALE-RIO BRAVO	\$131,919.20 CALIFORNIA WTR V	\$133,756.00 WATER REVENUE	(\$1,836.80)	(1.37)	AA	N/A	.0000	.00
797412DL4	150,000.0000	05/01/2024	\$145,297.50	\$140,857.50	\$4,440.00	3.15	AAA	AA2	.0000	.00

General Reporting From Month End 08/31/2023 09/06/2023 09:54:06 AM PDT

ACCOUNT: 11435100 COUNTY OF VENTURA

* = Trade or Other Activity Pending

Asset ID	Units	Maturity Date	Market Value	Fed Tax Cost	Gain/Loss Amount	%	S & P Rating	Moody`s Rating	Units in Transition	Encumbrd Units
	SAN DI	EGO CNTY CALIFO	ORNIA WTR AUTH V	VATER REVENUE						
933002AB3	100,000.0000 WALNU	06/01/2025 JT VLY CALIFORN	\$92,594.00 IA WTR DIST WTR V	\$89,777.00 WATER REVENUE	\$2,817.00	3.14	AA+	N/A	.0000	.00
OTHER REVENUE 010831DS1	100,000.0000 ALAME	06/01/2025 DA CNTY CALIFO	\$96,861.00 RNIA REVENUE BO	\$100,550.00 NDS	(\$3,689.00)	(3.67)	AA+	AA1	.0000	.00
03255LJA8	500,000.0000 ANAHE	07/01/2024 IM CA PUBLIC FIN	\$479,435.00 IG AUTH LE TXBL-V	\$501,975.00 WORKING CAPITAL	(\$22,540.00) FINANCE-S	(4.49)	AA	A1	.0000	.00
072024WQ1	320,000.0000 BAY AR	04/01/2025 REA CA TOLL AUT	\$305,766.40 H TOLL BRI TXBL-F	\$311,392.00 REF-SAN FRANCISC	(\$5,625.60) CO BAY ARE	(1.81)	AA	AA3	.0000	.00
13034AL40	625,000.0000 CALIFO	10/01/2023 RNIA STATE INFR	\$622,631.25 ASTR & ECON DEV	\$603,418.75 REVENUE BONDS	\$19,212.50	3.18	AAA	N/A	.0000	.00
13034AL57	315,000.0000 CALIFO	10/01/2024 RNIA STATE INFR	\$299,448.45 ASTRUCTURE REV	\$293,913.75 ENUE BONDS	\$5,534.70	1.88	AAA	N/A	.0000	.00
13034AL65	1,110,000.0000 CALIFO	10/01/2025 RNIA ST INFRAST	\$1,017,081.90 RUCTURE & TXBL-:	\$989,960.00 REF-SER A	\$27,121.90	2.74	AAA	N/A	.0000	.00
13057EEA8	1,010,000.0000 CALIFO	10/15/2023 RNIA PUBLIC FIN	\$1,003,576.40 AUTH REV TXBL-R	\$1,015,858.00 EF-HENRY MAYO 1	(\$12,281.60) NEWHALL HO	(1.21)	AA	N/A	.0000	.00
13067WRC8	325,000.0000 CALIFO	12/01/2025 RNIA ST DEPT OF	\$295,834.50 WTR RESO TXBL-R	\$290,335.00 EF-CENTRAL VALI	\$5,499.50 EY PROJEC	1.89	AAA	AA1	.0000	.00
13080SZK3	750,000.0000 CALIFO	02/01/2024 RNIA STWD CMNT	\$734,205.00 TYS DEV AUT TXBL	\$750,000.00 -REF-GREEN BONI	(\$15,795.00) O-CALIFORNIA	(2.11)	A+	AI	.0000	.00
14055RCA1	180,000.0000 CAPITO	10/01/2023 L AREA DEV AUTI	\$179,375.40 H CA TAX A TXBL	\$183,956.40	(\$4,581.00)	(2.49)	AA	N/A	.0000	.00
154070AD8	105,000.0000 CENTRA	02/01/2025 AL MARIN POLICE	\$98,039.55 AUTH CALIFORNIA	\$95,424.00 A REVENUE BONDS	\$2,615.55	2.74	AAA	N/A	.0000	.00
169548FJ8	1,805,000.0000 CHINO (09/01/2023 CA PUBLIC FING A	\$1,805,000.00 UTH REVE TXBL-R	\$1,805,000.00 EF-SER A	\$.00	.00	AA	N/A	.0000	.00
19021EGB4	310,000.0000 COALIN	04/01/2024 IGA CA PUBLIC FI	\$300,743.40 NG AUTH TXBL-REI	\$312,191.70 F-SER A	(\$11,448.30)	(3.67)	AA	N/A	.0000	.00

General Reporting From Month End 08/31/2023 09/06/2023 09:54:06 AM PDT

ACCOUNT: 11435100 COUNTY OF VENTURA

* = Trade or Other Activity Pending

Asset ID	Units	Maturity Date	Market Value	Fed Tax Cost	Gain/Loss Amount	%	S & P Rating	Moody`s Rating	Units in Transition	Encumbrd Units
20056XAA6	500,000.0000 COMMI	08/01/2024 ERCE CA PENSN (\$476,930.00 DBLIG DTD 08/31/21	\$500,000.00 0.667 08/01/2024	(\$23,070.00)	(4.61)	AA-	N/A	.0000	.00
204713AN1	130,000.0000 COMPT	08/01/2024 ON CALIFORNIA	\$127,743.20 CMNTY REDEV AG	\$127,315.50 Y REVENUE BONDS	\$427.70	.34	AA	A1	.0000	.00
21969AAC6	3,490,000.0000 CORON	05/01/2024 A CALIFORNIA P	\$3,379,297.20 ENSN OBLIG REVEN	\$3,269,815.90 VUE BONDS	\$109,481.30	3.35	AA+	N/A	.0000	.00
260888AC6	130,000.0000 DOWNI	06/01/2025 Y CALIFORNIA F	\$119,585.70 PENSN OBLIG REVE	\$120,159.00 NUE BONDS	(\$573.30)	(.48)	AA	N/A	.0000	.00
282659AW1	135,000.0000 EL CAJ	04/01/2024 ON CALIFORNIA	\$131,147.10 REVENUE BONDS	\$129,438.00	\$1,709.10	1.32	AA	N/A	.0000	.00
306427AP0	370,000.0000 FALLBI	09/01/2023 ROOK CA PUBLIC	\$370,000.00 CUTIL DIST TXBL-R	\$371,503.40 EF-GREEN BONDS-S	(\$1,503.40) SER B	(.40)	AA	N/A	.0000	.00
350805AF4	300,000.0000 FOUNT	09/01/2023 AIN VLY CALIFO	\$300,000.00 RNIA PENSN OBLIG	\$299,739.00 REVENUE BONDS	\$261.00	.09	AAA	N/A	.0000	.00
359806AQ9	445,000.0000 FULLEI	04/01/2024 RTON CA JUDGMI	\$432,313.05 ENT OBLIG TXBL-R	\$445,890.00 EF	(\$13,576.95)	(3.04)	AA	N/A	.0000	.00
420514AF8	130,000.0000 HAWTH	06/01/2024 IORNE CA PENSN	\$126,792.90 OBLG TXBL	\$127,855.00	(\$1,062.10)	(.83)	AA-	AA3	.0000	.00
446201AC9	1,000,000.0000 HUNTE	06/15/2024 NGTON BEACH C.	\$962,460.00 A PENSN OBLI TXBI	\$991,490.00	(\$29,030.00)	(2.93)	AA+	N/A	.0000	.00
45656RCP5	250,000.0000 INDUST	01/01/2024 TRY CA SALES TA	\$247,660.00 XX REVENUE TXBL-	\$267,597.50 REF-SENIOR-SER A	(\$19,937.50)	(7.45)	AA	A1	.0000	.00
50962CBA1	1,190,000.0000 LAKE E	09/01/2024 LSINORE CA FAC	\$1,130,250.10 CS FING AUT TXBL-	\$1,192,249.10 REF	(\$61,999.00)	(5.20)	AA	N/A	.0000	.00
51203PAC6	415,000.0000 LAKEP	06/01/2024 ORT CA PENSION	\$399,923.05 OBLIG TXBL	\$414,784.20	(\$14,861.15)	(3.58)	AA	N/A	.0000	.00
5445872R8	370,000.0000 LOS AN	11/01/2023 IGELES CA MUNI	\$366,966.00 IMPT CORPL TXBL	\$369,637.40 -REF-SER A	(\$2,671.40)	(.72)	AA-	N/A	.0000	.00
54465AGQ9	125,000.0000	09/01/2024	\$120,673.75	\$122,512.50	(\$1,838.75)	(1.50)	AA	AA2	.0000	.00

General Reporting From Month End 08/31/2023 09/06/2023 09:54:06 AM PDT

ACCOUNT: 11435100 COUNTY OF VENTURA * = Trade or Other Activity Pending

Asset ID	Units	Maturity Date	Market Value	Fed Tax Cost	Gain/Loss Amount	%	S & P Rating	Moody`s Rating	Units in Transition	Encumbrd Units
	LOS AN	GELES CNTY CAI	LIFORNIA REDEV R	EVENUE BONDS						
54473ERV8	185,000.0000 LOS AN	12/01/2023 GELES CNTY CA	\$183,978.80 PUBLIC WKS TXBL	\$195,193.50 -REF-SER C	(\$11,214.70)	(5.75)	AA+	AA2	.0000	.00
562784AD0	375,000.0000 MANHA	01/01/2024 ATTAN BEACH CA	\$368,913.75 PENSN OBLG TXB	\$376,020.00 L	(\$7,106.25)	(1.89)	AAA	N/A	.0000	.00
607802BY0	130,000.0000 MODES	11/01/2023 TO CA WSTWTR I	\$129,004.20 REVENUE TXBL-SEI	\$130,657.80 R A	(\$1,653.60)	(1.27)	AA	N/A	.0000	.00
611581AQ2	110,000.0000 MONRO	05/01/2025 VIA CALIFORNIA	\$105,891.50 A PENSN OBLG REV	\$110,286.00 ENUE BONDS	(\$4,394.50)	(3.98)	AA+	N/A	.0000	.00
612414EC2	120,000.0000 MONTE	04/01/2025 REY CALIFORNLA	\$112,921.20 A REGL WST MGMT	\$113,916.00 POLLUTION REVE	(\$994.80) ENUE	(.87)	AA+	N/A	.0000	.00
61741GAC4	130,000.0000 MORGA	09/01/2024 N HILL CA REDE	\$124,060.30 V AGY SUCCE TXBJ	\$128,954.80 L-REF	(\$4,894.50)	(3.80)	AA	N/A	.0000	.00
63540QAB3	1,655,000.0000 NATION	11/01/2023 IAL CITY CA PEN	\$1,641,263.50 SN OBLIG TXBL	\$1,657,548.70	(\$16,285.20)	(.98)	AA-	N/A	.0000	.00
672319CE8	100,000.0000 OAKLA	12/15/2023 ND CA PENSN OB	\$99,567.00 LG TXBL	\$108,686.00	(\$9,119.00)	(8.39)	AA	AA1	.0000	.00
69511AAR5	150,000.0000 PACIFIC	06/01/2024 CA CA PENSN OBI	\$146,347.50 LG TXBL-REF	\$155,250.00	(\$8,902.50)	(5.73)	AA+	N/A	.0000	.00
696624AW5	3,500,000.0000 PALM D	10/01/2023 ESERT CA REDEV	\$3,492,825.00 V AGY SUCCE TXBL	\$3,650,150.00 REF-SER B	(\$157,325.00)	(4.31)	AA	N/A	.0000	.00
69671TEW5	100,000.0000 PALMD.	08/01/2024 ALE CA ELEM SC	\$97,496.00 H DIST SPLT TXBL-	\$106,690.00 REF-CMNTY FACS	(\$9,194.00) 5 DIST #90-1	(8.62)	AA	A2	.0000	.00
70227RAV2	180,000.0000 PASADE	05/01/2024 ENA CA PENSION	\$175,588.20 OBLIG TXBL-REF-S	\$186,658.20 ER A	(\$11,070.00)	(5.93)	AAA	N/A	.0000	.00
738769AC2	675,000.0000 POWAY	06/01/2025 CALIFORNIA PEI	\$631,017.00 NSION OBLIG REVE	\$638,077.50 NUE BONDS	(\$7,060.50)	(1.11)	AAA	N/A	.0000	.00
752096AC1	255,000.0000 RANCH	08/01/2024 O ADOBE FIRE PR	\$244,603.65 ROT DIST CA TXBL-0	\$254,701.65 CALPERS UAL PRE	(\$10,098.00) EPAYMENT PR	(3.96)	AA	N/A	.0000	.00
75213EAZ7	200,000.0000	05/01/2024	\$196,116.00	\$197,436.00	(\$1,320.00)	(.67)	AA	N/A	.0000	.00

General Reporting From Month End 08/31/2023 09/06/2023 09:54:06 AM PDT

ACCOUNT: 11435100 COUNTY OF VENTURA * = Trade or Other Activity Pending

Asset ID	Units	Maturity Date	Market Value	Fed Tax Cost	Gain/Loss Amount	%	S & P Rating	Moody`s Rating	Units in Transition	Encumbrd Units
	RANCH	O CUCAMONGA	CALIFORNIA PUBLI	C REVENUE BONDS						
767027DX0	30,000.0000 RIO CA	09/01/2023 ELEM SCH DIST (\$30,000.00 CMNTY FAC TXBL-F	\$30,000.00 REF	\$.00	.00	AA	N/A	.0000	.00
785840JW0	285,000.0000 SACRA	10/01/2023 MENTO CA AREA	\$284,407.20 FLOOD CONTR TXE	\$301,735.20 BL-REF-CONSOL CAI	(\$17,328.00) PITAL ASSMT	(5.74)	AA	AA3	.0000	.00
79730WBM1	470,000.0000 SAN DI	09/01/2024 EGO CA REDEV A	\$457,634.30 GY SUCCESS TXBL	\$503,092.70 REF-SUB-SER B	(\$45,458.40)	(9.04)	AA	N/A	.0000	.00
797330AH0	150,000.0000 SAN DI	06/01/2024 EGO CA TOBACC	\$147,625.50 O SETTLEMEN TXBI	\$160,470.00 L-REF-SER A	(\$12,844.50)	(8.00)	А	N/A	.0000	.00
797400LC0	255,000.0000 SAN DI	04/01/2025 EGO CNTY CALIF	\$243,453.60 ORNIA REGL TRAN	\$241,961.85 S REVENUE BONDS	\$1,491.75	.62	AAA	N/A	.0000	.00
797400MQ8	105,000.0000 SAN DI	04/01/2025 EGO CNTY CALIF	\$98,196.00 ORNIA REGL TRAN	\$97,698.30 S REVENUE BONDS	\$497.70	.51	AAA	N/A	.0000	.00
797412DM2	200,000.0000 SAN DI	05/01/2025 EGO CNTY CA WI	\$186,324.00 FR AUTH TXBL-GRE	\$181,005.00 EN BOND-REF-SER A	\$5,319.00 A	2.94	AAA	AA2	.0000	.00
79765DT83	410,000.0000 SAN FR	04/01/2024 ANCISCO CITY &	\$404,202.60 CNTY CALIFORNIA	\$409,889.30 REVENUE BONDS	(\$5,686.70)	(1.39)	AA+	AA1	.0000	.00
797686EL2	1,350,000.0000 SAN FR	03/01/2024 ANCISCO CA MU	\$1,315,102.50 NI TRANSPRT TXBL	\$1,350,000.00 -REF	(\$34,897.50)	(2.59)	A+	AA3	.0000	.00
79771FAW7	175,000.0000 SAN FR	11/01/2023 ANCISCO CA CIT	\$173,668.25 Y & CNTY P TXBL-R	\$174,811.00 EF-SER EFGH-SUBS	(\$1,142.75) ER G	(.65)	AA-	AA2	.0000	.00
798712DD4	210,000.0000 SAN LU	11/15/2023 ЛЅ OBISPO CNTY	\$209,722.80 CALIFORNIA FING I	\$210,546.00 REVENUE BONDS	(\$823.20)	(.39)	AA+	N/A	.0000	.00
798712DE2	1,300,000.0000 SAN LU	11/15/2024 JIS OBISPO CNTY	\$1,291,069.00 CALIFORNIA FING	\$1,298,687.00 REVENUE BONDS	(\$7,618.00)	(.59)	AA+	N/A	.0000	.00
801096AR9	145,000.0000 SANTA	09/01/2023 ANA CA CMNTY	\$145,000.00 REDEV AGY S TXBI	\$147,102.50 L-REF-TAX ALLOCA	(\$2,102.50) TION-SER B	(1.43)	AA	N/A	.0000	.00
80182AAC3	1,000,000.0000 SANTA	06/01/2024 CRUZ CNTY CAL	\$962,210.00 IFORNIA PENSN RE	\$938,770.00 VENUE BONDS	\$23,440.00	2.50	AAA	N/A	.0000	.00
80182AAD1	365,000.0000	06/01/2025	\$336,738.05	\$331,514.90	\$5,223.15	1.58	AAA	N/A	.0000	.00

General Reporting From Month End 08/31/2023 09/06/2023 09:54:06 AM PDT

ACCOUNT: 11435100 COUNTY OF VENTURA

* = Trade or Other Activity Pending

Asset ID	Units	Maturity Date	Market Value	Fed Tax Cost	Gain/Loss Amount	%	S & P Rating	Moody`s Rating	Units in Transition	Encumbrd Units
	SANTA	CRUZ CNTY CA	LIFORNIA PENSN	REVENUE BONDS						
80218YAG0	200,000.0000 SANTA	09/01/2023 FE SPRINGS CA	\$200,000.00 CMNTY DEV TXB	\$206,788.00 L-REF-SUB	(\$6,788.00)	(3.28)	A+	N/A	.0000	.00
82707BDL0	4,545,000.0000 SILICOI	08/01/2024 NVLY CA CLEA	\$4,343,292.90 N WTR WSTWT TX	\$4,543,863.75 BL-REF-SER A	(\$200,570.85)	(4.41)	AA	AA2	.0000	.00
854434AB3	265,000.0000 STANIS	04/01/2024 LAUS CA CONS	\$257,540.25 DL FIRE PROT TXB	\$266,232.25 BL-PENSION OBLIGA	(\$8,692.00) ATION BONDS	(3.26)	AA-	N/A	.0000	.00
86460ECC3	400,000.0000 SUCCES	09/01/2023 SOR AGY TO TI	\$400,000.00 Æ RICHMONDC T	\$400,000.00 XBL-SER B	\$.00	.00	AA	N/A	.0000	.00
865483GS4	685,000.0000 SULPH	09/01/2023 JR SPRINGS CA	\$685,000.00 UNION SCH D TXB	\$686,726.20 L-REF-CFD NO. 200	(\$1,726.20) 2-1 -SER B	(.25)	AA	N/A	.0000	.00
891371AC0	1,830,000.0000 TORRA	10/01/2023 NCE CA JT PWR	\$1,824,034.20 S FING AUTH TXBI	\$1,844,470.35 L	(\$20,436.15)	(1.11)	AA	N/A	.0000	.00
923078CT4	1,250,000.0000 VENTU	11/01/2023 RA CNTY CA PU	\$1,241,237.50 BLIC FING AU TXE	\$1,259,850.00 3L-REF-A	(\$18,612.50)	(1.48)	AA+	AA1	.0000	.00
923078CV9	175,000.0000 VENTU	11/01/2025 RA CNTY CALIF	\$161,159.25 ORNIA PUBLIC FI	\$158,725.00 N FACILITIES REVE	\$2,434.25 NUE	1.53	AA+	AA1	.0000	.00
96062CBM7	170,000.0000 WESTM	11/01/2023 INSTER CA RED	\$168,561.80 EV AGY SUCCE T2	\$171,213.80 XBL-REF-SUB-WEST	(\$2,652.00) FMINSTER COMM	(1.55)	AA	N/A	.0000	.00
CERTIFICATES OF PARTICIPAT 797010MW2	100,000.0000	10/01/2023 ENAVENTURA	\$99,640.00 CA COPS TXBL-RE	\$100,504.00 F-COPS-SER B	(\$864.00)	(.86)	AA	N/A	.0000	.00
SUBTOTAL	114,635,000.0000		\$111,257,489.85	\$114,023,529.95	(\$2,766,040.10)	(2.43)			.0000	.00
CORPORATE BONDS FOREIGN GOVERNMENT BONI 4581X0CC0	8,651,000.0000	10/04/2023 AMERICAN DEV	\$8,633,871.02 EL BK DTD 10/04/1	\$9,233,047.93 3 3.000 10/04/2023	(\$599,176.91)	(6.49)	N/A	AAA	.0000	.00
4581X0CF3	39,010,000.0000 INTER-/	02/21/2024 AMERICAN DEV	\$38,554,753.30 EL BK DTD 02/21/1	\$41,910,890.93 4 3.000 02/21/2024	(\$3,356,137.63)	(8.01)	AAA	AAA	.0000	.00
4581X0DF2	39,000,000.0000	01/16/2024	\$38,583,090.00	\$41,036,360.00	(\$2,453,270.00)	(5.98)	AAA	AAA	.0000	.00

General Reporting From Month End 08/31/2023 09/06/2023 09:54:06 AM PDT

ACCOUNT: 11435100 COUNTY OF VENTURA

* = Trade or Other Activity Pending

Asset ID	Units	Maturity Date	Market Value	Fed Tax Cost	Gain/Loss Amount	%	S & P Rating	Moody`s Rating	Units in Transition	Encumbrd Units
	INTER-A	AMERICAN DEV	EL BK DTD 01/16/19	2.625 01/16/2024						
4581X0DK1	30,000,000.0000 INTER-4	03/14/2025 AMERICAN DEV	\$28,510,500.00 EL BK DTD 01/16/20 1	\$28,685,794.81 1.750 03/14/2025	(\$175,294.81)	(.61)	AAA	AAA	.0000	.00
4581X0DP0	5,000,000.0000 INTER-4	11/15/2023 AMERICAN DEV	\$4,949,950.00 EL BK DTD 09/02/20 (\$4,992,600.00 0.250 11/15/2023	(\$42,650.00)	(.85)	AAA	AAA	.0000	.00
4581X0DV7	20,000,000.0000 INTER-4	04/20/2026 AMERICAN DEV	\$18,125,000.00 EL BK DTD 04/20/21 (\$18,351,200.00 0.875 04/20/2026	(\$226,200.00)	(1.23)	AAA	AAA	.0000	.00
459058GL1	70,700,000.0000 INTL BI	09/27/2023 K RECON & DEV.	\$70,591,829.00 ELOP DTD 09/27/18 3	\$72,173,394.00 .000 09/27/2023	(\$1,581,565.00)	(2.19)	AAA	AAA	.0000	.00
459058GQ0	5,000,000.0000 INTL BI	03/19/2024 X RECON & DEV.	\$4,918,250.00 ELOP DTD 03/19/19 2	\$5,352,100.00 .500 03/19/2024	(\$433,850.00)	(8.11)	AAA	AAA	0000	.00
459058JM6	51,693,000.0000 INTL BI	11/24/2023 & RECON & DEV.	\$51,107,835.24 ELOP DTD 11/24/20 0	\$51,321,169.11 .250 11/24/2023	(\$213,333.87)	(.42)	AAA	AAA	.0000	.00
45906M2X8	10,000,000.0000 INTL BI	11/25/2024 K RECON & DEV	\$9,446,600.00 ELOP DTD 11/30/21 1	\$10,000,000.00 .000 11/25/2024	(\$553,400.00)	(5.53)	N/A	N/A	.0000	.00
45950VQD1	30,000,000.0000 INTL FI	09/03/2024 NANCE CORP M	\$28,479,300.00 ED TERM NOTE	\$30,000,000.00	(\$1,520,700.00)	(5.07)	AAA	AAA	.0000	.00
45950VQK5	20,000,000.0000 INTL FI	10/20/2023 NANCE CORP M	\$19,865,200.00 ED TERM NOTE	\$19,992,000.00	(\$126,800.00)	(.63)	N/A	N/A	.0000.	.00
FINANCIALS 06406RAP2	3,962,000.0000 BANK (12/07/2023 DF NY MELLON (\$3,907,086.68 CORP DTD 12/07/20 0	\$3,925,945.80 .350 12/07/2023	(\$18,859.12)	(.48)	A	A1	.0000	.00
89236THU2	31,000,000.0000 TOYOT	01/11/2024 A MOTOR CRED	\$30,453,160.00 IT CORP MED TERM	\$30,717,750.00 NOTE	(\$264,590.00)	(.86)	A+	A1	.0000	.00
91159HHX1	20,000,000.0000 US BAN	07/30/2024 ICORP DTD 07/29	\$19,412,400.00 0/19 2.400 07/30/2024	\$21,178,800.00	(\$1,766,400.00)	(8.34)	A	A3	.0000	.00
CORPORATE BONDS 24422EWF2	5,362,000.0000 JOHN D	06/06/2025 DEERE CAPITAL (\$5,197,172.12 CORP DTD 06/06/2022	\$5,230,668.53 2 3.400% 06/06/2025	(\$33,496.41)	(.64)	А	A2	.0000	.00
4581X0EE4	47,931,000.0000	07/01/2024	\$47,045,235.12	\$47,376,913.78	(\$331,678.66)	(.70)	AAA	AAA	.0000	.00

General Reporting From Month End 08/31/2023 09/06/2023 09:54:06 AM PDT

ACCOUNT: 11435100 COUNTY OF VENTURA * = Trade or Other Activity Pending

Asset ID	Units	Maturity Date	Market Value	Fed Tax Cost	Gain/Loss Amount	%	S & P Rating	Moody`s Rating	Units in Transition	Encumbrd Units
	INTER-	AMERICAN DEV	BANK DTD 07/01/20	22 3.250% 07/01/2024						
4581X0EK0	36,125,000.0000 INTER A	05/15/2026 AMERICAN DEV	\$35,961,715.00 BANK DTD 07/06/20	\$35,963,605.23 23 4.500% 05/15/2026	(\$1,890.23)	(.01)	AAA	AAA	.0000	.00
45950VRR9	10,000,000.0000 INTERN	03/20/2026 IATIONAL FIN C	\$9,803,900.00 CORP 12/30/2022 4.030	\$9,878,970.00 % 03/20/2026	(\$75,070.00)	(.76)	AAA	AAA	.0000	.00
45950VSG2	25,000,000.0000 INTL FI	01/07/2026 N CORP MEDIUN	\$24,989,000.00 M TERM NOTE	\$24,867,000.00	\$122,000.00	.49	AAA	AAA	.0000	.00
69371RR81	1,000,000.0000 PACCA)	06/13/2024 R FINANCIAL CO	\$980,880.00 ORP MEDIUM TERM	\$984,250.00 NOTE	(\$3,370.00)	(.34)	A+	A1	.0000	.00
931142FA6	5,000,000.0000 WALMA	04/15/2026 ART INC DTD 04/	\$ 4,908,100.00 /18/2023 4.000% 04/15	\$4,899,500.00 /2026	\$8,600.00	.18	AA	AA2	.0000	.00
INDUSTRIAL 02079KAB3	5,000,000.0000 ALPHAI	02/25/2024 BET INC DTD 02/	\$4,954,900.00 /25/16 3.375 02/25/202	\$5,068,000.00 4	(\$113,100.00)	(2.23)	AA+	AA2	.0000	.00
023135AZ9	5,000,000.0000 AMAZO	08/22/2024 N.COM INC DTI	\$4,872,400.00 0 02/22/18 2.800 08/22	\$4,906,600.00 /2024	(\$34,200.00)	(.70)	AA	A1	.0000	.00
023135BW5	5,000,000.0000 AMAZO	05/12/2024 N.COM INC DTI	\$4,833,350.00 0 05/12/21 0.450 05/12	\$4,800,300.00 /2024	\$33,050.00	.69	AA	A1	.0000	.00
023135BX3	20,000,000.0000 AMAZO	05/12/2026 N.COM INC DTI	\$18,074,000.00 0 05/12/21 1.000 05/12	\$18,162,000.00 /2026	(\$88,000.00)	(.48)	AA	A1	.0000	.00
037833AS9	5,793,000.0000 APPLE I	05/06/2024 NC DTD 05/06/14	\$5,717,575.14 4 3.450 05/06/2024	\$5,823,702.90	(\$106,127.76)	(1.82)	AA+	AAA	.0000	.00
037833CG3	1,000,000.0000 APPLE I	02/09/2024 NC DTD 02/09/17	\$989,040.00 7 3.000 02/09/2024	\$999,550.00	(\$10,510.00)	(1.05)	AA+	AAA	.0000	.00
110122DT2	1,965,000.0000 BRISTO	11/13/2023 L-MYERS SQUIE	\$1,945,998.45 3B CO DTD 11/13/20 (\$1,958,181.45 0.537 11/13/2023	(\$12,183.00)	(.62)	A+	A2	.0000	.00
166764BD1	15,000,000.0000 CHEVR(11/17/2025 ON CORP DTD 1	\$14,503,800.00 1/17/15 3.326 11/17/20	\$14,761,740.00 25	(\$257,940.00)	(1.75)	AA-	AA2	.0000	.00
166764BW9	2,500,000.0000 CHEVR	05/11/2025 ON CORP DTD 0:	\$2,351,675.00 5/11/20 1.554 05/11/20	\$ 2, 365,900.00	(\$14,225.00)	(.60)	AA-	AA2	.0000	.00

General Reporting From Month End 08/31/2023 09/06/2023 09:54:06 AM PDT

ACCOUNT: 11435100 COUNTY OF VENTURA * = Trade or Other Activity Pending

Asset ID	Units	Maturity Date	Market Value	Fed Tax Cost	Gain/Loss Amount	%	S & P Rating	Moody`s Rating	Units in Transition	Encumbrd Units
17275RAW2	16,903,000. 0000 CISCO S	06/15/2025 SYSTEMS INC D	\$16,441,210.04 TD 06/17/15 3.500 06	\$16,494,758.74 5/15/2025	(\$53,548.70)	(.32)	AA-	A1	.0000	.00
22160KAL9	7,999,000.0000 COSTCO	05/18/2024 O WHOLESALE	\$7,835,500.44 CORP DTD 05/18/17	\$7,890,533.56 2.750 05/18/2024	(\$55,033.12)	(.70)	A+	AA3	.0000	.00
24422ETT6	24,951,000.0000 JOHN D	06/24/2024 EERE CAPITAL	\$24,395,590.74 CORP MED TERM N	\$24,286,165.56 NOTE	\$109,425.18	.45	A	A2	.0000	.00
24422EUX5	1,678,000.0000 JOHN D	03/07/2024 EERE CAPITAL	\$1,652,561.52 CORP MED TERM N	\$1,781,465.48 NOTE	(\$128,903.96)	(7.24)	А	A2	.0000	.00
24422EVQ9	1,000,000.0000 JOHN D	06/07/2024 EERE CAPITAL	\$962,690.00 CORP MED TERM N	\$955,250.00 NOTE	\$7,440.00	.78	А	A2	.0000	.00
478160BH6	3,472,000.0000 JOHNSO	12/05/2023 DN & JOHNSON .	\$3,455,855.20 DTD 12/05/13 3.375 1	\$3,437,392.74 12/05/2023	\$18,462.46	.54	AAA	AAA	.0000	.00
478160BY9	5,000,000.0000 JOHNSO	03/01/2026 DN & JOHNSON	\$4,718,050.00 DTD 03/01/16 2.450 (\$4,730,450.00 03/01/2026	(\$12,400.00)	(.26)	AAA	AAA	.0000	.00
478160CJ1	5,000,000.0000 JOHNSO	01/15/2025 DN & JOHNSON	\$4,843,850.00 DTD 11/10/17 2.625 (\$4,841,600.00 01/15/2025	\$2,250.00	.05	AAA	AAA	.0000	.00
594918AW4	44,420,000.0000 MICRO	12/15/2023 SOFT CORP DTE	\$44,412,004.40 12/06/13 3.625 12/15	\$44,485,295.20 5/2023	(\$73,290.80)	(.16)	AAA	AAA	.0000	.00
594918BX1	21,955,000.0000 MICRO	02/06/2024 SOFT CORP DTE	\$21,725,789.80 02/06/17 2.875 02/00	\$21,566,627.70 6/2024	\$159,162.10	.74	AAA	AAA	.0000	.00
69371RQ25	1,500,000.0000 PACCA	08/15/2024 R FINANCIAL C	\$1,453,275.00 ORP MED TERM NO	\$1,451,160.00 DTE	\$2,115.00	.15	A+	A1	.0000	.00
69371RR40	1,354,000.0000 PACCA	08/09/2024 R FINANCIAL C	\$1,292,772.12 ORP MED TERM NO	\$1,284,323.16 DTE	\$8,448.96	.66	A+	A1	.0000	.00
89236TFN0	7,786,000.0000 TOYOT	09/20/2023 A MOTOR CREE	\$7,779,459.76 DIT CORP DTD 09/20	\$8,268,568.00 0/18 3.450 09/20/2023	(\$489,108.24)	(5.92)	A+	A 1	.0000	.00
PRIVATE PLACEMENT 637639AG0	1,695,000.0000 NATIOI	11/21/2024 NAL SECS CLEA	\$1,686,202.95 RING CORP DTD 11	\$1,702,458.00 1/21/2022 5.050% 11/	(\$16,255.05) 21/2024	(.95)	AA+	AAA	.0000	.00
SUBTOTAL	720,405,000.0000		\$705,322,378.04	\$720,093,982.61	(\$14,771,604.57)	(2.05)			.0000	.00

General Reporting From Month End 08/31/2023 09/06/2023 09:54:06 AM PDT

ACCOUNT: 11435100 COUNTY OF VENTURA

* = Trade or Other Activity Pending

Asset ID	Units	Maturity Date	Market Value	Fed Tax Cost	Gain/Loss Amount	%	S & P Rating	Moody`s Rating	Units in Transition	Encumbrd Units
CORPORATE STRIPPED/ZERO C	OUPON									
CORPORATE BONDS 459052MP8	25,000,000.0000 INTL BI	10/05/2023 K RECON & DEV	\$24,878,750.00 ELOP DTD 10/05/202	\$24,381,250.00 22 ZERO CPN 10/05/2	\$497,500.00 2023	2.04	N/A	N/A	.0000	.00
459052MU7	10,000,000.0000 INTL BI	10/10/2023 K RECON & DEV	\$9,944,400.00 ELOP DTD 10/11/202	\$9,747,833.33 22 ZERO CPN 10/10/2	\$196,566.67 2023	2.02	N/A	N/A	.0000	.00
459052NH5	10,000,000.0000 INTL BI	10/23/2023 K RECON & DEV	\$9,926,000.00 ELOP DTD 10/24/202	\$9,728,750.00 22 ZERO CPN 10/23/2	\$197,250.00 2023	2.03	N/A	N/A	.0000	.00
459052QS8	25,000,000.0000 INTL BI	12/19/2023 K RECON & DEV	\$24,612,750.00 ELOP DTD 12/19/202	\$24,171,875.00 22 ZERO CPN 12/19/2	\$440,875.00 2023	1.82	N/A	N/A	.0000	.00
459052SF4	25,000,000.0000 INTL BI	01/25/2024 K RECON & DEV	\$24,475,500.00 ELOP DTD 01/25/202	\$24,080,277.78 23 ZERO CPN 01/05/2	\$395,222.22 2024	1.64	N/A	N/A	.0000	.00
459052SZ0	15,000,000.0000 INTL BI	02/12/2024 K RECON & DEV	\$14,653,200.00 ELOP DTD 01/03/202	\$14,523,333.33 23 ZERO CPN 02/12/2	\$129,866.67 2024	.89	N/A	N/A	.0000	.00
459052TP1	10,000,000.0000 INTL BI	02/26/2024 K RECON & DEV	\$9,749,300.00 ELOP DTD 01/03/202	\$9,662,000.00 23 ZERO CPN 02/26/2	\$87,300.00 2024	.90	N/A	N/A	.0000	.00
459052TY2	25,000,000.0000 INTL BI	03/06/2024 K RECON & DEV	\$24,351,250.00 ELOP DTD 03/06/202	\$23,966,875.00 23 ZERO CPN 03/06/2	\$384,375.00 2024	1.60	N/A	N/A	.0000	.00
459052VD5	25,000,000.0000 INTL BI	04/04/2024 K RECON & DEV	\$24,256,250.00 ELOP DTD 01/03/202	\$24,017,777.78 23 ZERO CPN 04/04/2	\$238,472.22 2024	.99	N/A	N/A	.0000	.00
459052VT0	10,000,000.0000 INTL BI	04/18/2024 K RECON & DEV	\$9,683,700.00 ELOP DTD 04/18/202	\$9,636,638.90 23 ZERO CPN 04/18/2	\$47,061.10 2024	.49	N/A	N/A	.0000	.00
459516QT0	75,000,000.0000 INTERN	12/20/2023 ATIONAL FIN C	\$73,827,750.00 ORP DTD 12/20/2022	\$72,701,083.20 2 ZERO CPN 12/20/20	\$1,126,666.80 23	1.55	N/A	N/A	.0000	.00
459516SK7	25,000,000.0000 INTERN	01/29/2024 ATIONAL FIN C	\$24,469,250.00 ORP DTD 01/30/2023	\$24,083,333.33 ZERO CPN 01/29/20	\$385,916.67 24	1.60	N/A	N/A	.0000	.00
459516TZ3	25,000,000.0000 INTERN	03/07/2024 ATIONAL FIN C	\$24,348,250.00 ORP DTD 03/07/2023	\$24,020,000.00 ZERO CPN 03/07/20	\$328,250.00	1.37	N/A	N/A	.0000	.00
SUBTOTAL	305,000,000.0000		\$299,176,350.00	\$294,721,027.65	\$4,455,322.35	1.51			.0000	.00
OTHER ASSETS OTHER MISCELLANEOUS										
MS6232818	55,000,000.0000		\$55,000,000.00 Pa	\$55,000,000.00 ge 23	\$.00	.00			.0000	.00

General Reporting From Month End 08/31/2023 09/06/2023 09:54:06 AM PDT

ACCOUNT: 11435100 COUNTY OF VENTURA

* = Trade or Other Activity Pending

Asset ID	Units	Maturity Date	Market Value	Fed Tax Cost	Gain/Loss Amount	%	S & P Rating	Moody`s Rating	Units in Transition	Encumbrd Units
	CA LAI	F STATE OF CAL	IFORNIA INVESTM	ENT FD						
MS6615459	25,000,000.0000 CALTR	UST SHORT TER	\$24,965,100.00 M ACCT	\$25,000,000.00	(\$34,900.00)	(.14)			.0000	.00
SUBTOTAL	80,000,000.0000		\$79,965,100.00	\$80,000,000.00	(\$34,900.00)	(.04)			.0000.	.00
TIME DEP & MARKETABLE CDS CORPORATE BONDS										
23344NK62	25,000,000.0000 DNB B.	11/06/2023 ANK ASA CERTI	\$24,981,000.00 FICATE OF DEPOSIT	\$25,003,905.00	(\$22,905.00)	(.09)	N/A	N/A	.0000	.00
23344NM78	25,000,000.0000 DNB B.	12/20/2023 ANK CERTIFICA	\$24,959,750.00 TE OF DEPOSIT	\$25,008,675.00	(\$48,925.00)	(.20)	N/A	N/A	.0000	.00
23344NP59	25,000,000.0000 DNB N	12/20/2023 OR BANK CERTI	\$24,959,750.00 FICATE OF DEPOSIT	\$25,006,264.00 Г	(\$46,514.00)	(.19)	N/A	N/A	.0000	.00
50066BZD6	30,000,000.0000 KOREA	09/07/2023 DEVELOPMEN	\$29,999,400.00 F BANK CERTIFICA	\$30,004,278.00 TE OF DEPOSIT	(\$4,878.00)	(.02)	N/A	N/A	.0000	.00
63376FAJ9	20,000,000.0000 NATIO	12/21/2023 NAL BANK OF K	\$19,989,000.00 UWAIT CERTIFICA	\$20,007,656.00 TE OF DEPOSIT	(\$18,656.00)	(.09)	N/A	N/A	.0000	.00
63376FAM2	5,000,000.0000 NATIO	09/15/2023 NAL BANK OF K	\$5,000,150.00 UWAIT CERTIFICA	\$5,000,355.00 TE OF DEPOSIT	(\$205.00)	.00	N/A	N/A	.0000	.00
63376FAP5	10,000,000.0000 NATIO	12/22/2023 NAL BANK KUW	\$9,992,900.00 AIT CERTIFICATE (\$10,000,954.00 OF DEPOSIT	(\$8,054.00)	(.08)	N/A	N/A	.0000	.00
69033MW94	20,000,000.0000 OVERS	09/07/2023 SEA-CHINESE BA	\$19,999,000.00 NK CERTIFICATE C	\$20,002,854.00 F DEPOSIT	(\$3,854.00)	(.02)	N/A	N/A	.0000	.00
78015JEJ2	25,000,000.0000 ROYAI	09/15/2023 L BANK CERTIFI	\$24,991,250.00 CATE OF DEPOSIT	\$25,000,000.00	(\$8,750.00)	(.04)	N/A	N/A	.0000	.00
85325VDR8	20,000,000.0000 STANE	12/22/2023 DARD CHARTERI	\$19,983,000.00 ED BANK CERTIFIC.	\$20,003,832.00 ATE OF DEPOSIT	(\$20,832.00)	(.10)	N/A	N/A	.0000	.00
85325VDY3	25,000,000.0000 STANE	10/04/2023 DARD CHARTERI	\$24,994,500.00 ED BK CERTIFICATI	\$25,003,555.00 OF DEPOSIT	(\$9,055.00)	(.04)	N/A	N/A	.0000	.00
85325VEA4	25,000,000.0000 STANE	10/05/2023 DARD CHARTER	\$24,993,500.00 ED CERTIFICATE OF	\$25,000,000.00 DEPOSIT	(\$6,500.00)	(.03)	N/A	N/A	.0000	.00

General Reporting From Month End 08/31/2023 09/06/2023 09:54:06 AM PDT

ACCOUNT: 11435100 COUNTY OF VENTURA * = Trade or Other Activity Pending

Asset ID	Units	Maturity Date	Market Value	Fed Tax Cost	Gain/Loss Amount	%	S & P Rating	Moody`s Rating	Units in Transition	Encumbrd Units
89115BBT6	15,000,000.0000 TORON	11/01/2023 TO DOMINION E	\$14,995,200.00 SANK CERTIFICAT	\$15,001,440.92 TE OF DEPOSIT	(\$6,240.92)	(.04)	N/A	N/A	.0000	.00
89115BGB0	10,000,000.0000 TORON	11/17/2023 TO DOMINION E	\$9,995,100.00 ANK CERTIFICAT	\$10,000,000.00 TE OF DEPOSIT	(\$4,900.00)	(.05)	N/A	N/A	.0000	.00
89115BJP6	10,000,000.0000 TORON	12/01/2023 TO DOMINION E	\$9,992,700.00 ANK CERTIFICAT	\$10,000,000.00 TE OF DEPOSIT	(\$7,300.00)	(.07)	N/A	N/A	.0000	.00
89115BWN6	20,000,000.0000 TORON	09/21/2023 TO DOMINION E	\$19,992,800.00 ANK CERTIFICAT	\$20,000,000.00 TE OF DEPOSIT	(\$7,200.00)	(.04)	N/A	N/A	.0000	.00
89115B3T5	5,000,000.0000 TORON	10/19/2023 TO DOMINION E	\$4,998,750.00 ANK CERTIFICAT	\$5,001,440.00 E OF DEPOSIT	(\$2,690.00)	(.05)	N/A	N/A	.0000	.00
96130ASD1	10,000,000.0000 WESTP	02/16/2024 AC BKG CORP C	\$9,977,100.00 ERTIFICATE OF D	\$10,000,000.00 EPOSIT	(\$22,900.00)	(.23)	N/A	N/A	.0000	.00
SUBTOTAL	325,000,000.0000		\$324,794,850.00	\$325,045,208.92	(\$250,358.92)	(.08)			.0000	.00
PRIVATE PLACEMENTS PRIVATE PLACEMENTS 637639AC9	27,350,000.0000 NATION	12/07/2023 NAL SECS CLEAF	\$26,990,894.50 RING 144A PRIV PI	\$27,215,144.55 LCMT 0.400 12/07/20	(\$224,250.05) 23	(.82)	AA+	AAA	.0000	.00
SUBTOTAL	27,350,000.0000		\$26,990,894.50	\$27,215,144.55	(\$224,250.05)	(.82)			.0000	.00
ACCOUNT 11435100 TOTAL	3,897,424,000.0000		\$3,815,506,810.94	\$3,840,083,586.32	(\$24,576,775.38)	(.64)			.0000	.00
GRAND TOTAL	3,897,424,000.0000		\$3,815,506,810.94	\$3,840,083,586.32	(\$24,576,775.38)	(.64)			.0000	.00
			END	OF REPORT						

MONTHLY TRANSACTIONS REPORT - AUGUST 2023

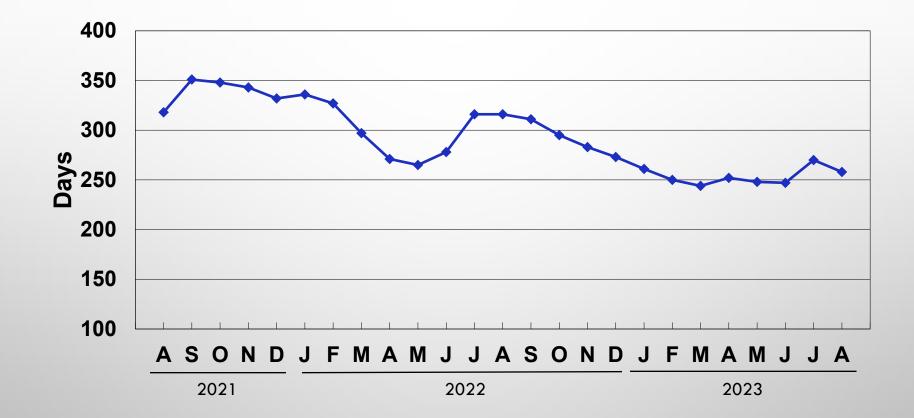
Transaction	Purchase/	Par	Security	Security	Maturity	
Date	Sale	Amount	Туре	Name	Date	Yield
08/01/23	Purchase	\$ 10,000,000.00	CP	TOYOTA MOTOR CREDIT CORP	04/16/24	5.911
08/04/23	Purchase	\$ 10,000,000.00	SUPRANATIONAL	INTER-AMERICAN DEVEL BK	07/01/24	5.413
08/07/23	Purchase	\$ 5,000,000.00	MTN	JOHNSON & JOHNSON	03/01/26	4.704
08/07/23	Purchase	\$ 5,000,000.00	MTN	WALMART INC	04/15/26	4.804
08/08/23	Purchase	\$ 10,000,000.00	SUPRANATIONAL	IBRD DISCOUNT NOTE	04/18/24	5.393
08/15/23	Purchase	\$ 20,000,000.00	CP	TOYOTA MOTOR CREDIT CORP	05/02/24	5.815
08/17/23	Purchase	\$ 10,000,000.00	CP	NATL SEC CLEARING CORP	05/06/24	5.676
08/17/23	Purchase	\$ 10,000,000.00	CP	NATL SEC CLEARING CORP	05/07/24	5.677
08/18/23	Purchase	\$ 10,000,000.00	TREASURY	US TREASURY NOTE	02/15/25	5.120
08/29/23	Purchase	\$ 10,000,000.00	CP	TOYOTA CREDIT DE PUERTO RICO	05/02/24	5.986
08/29/23	Purchase	\$ 10,000,000.00	CP	TOYOTA MOTOR CREDIT CORP	05/07/24	5.883

PORTFOLIO AVERAGE MONTHLY BALANCE

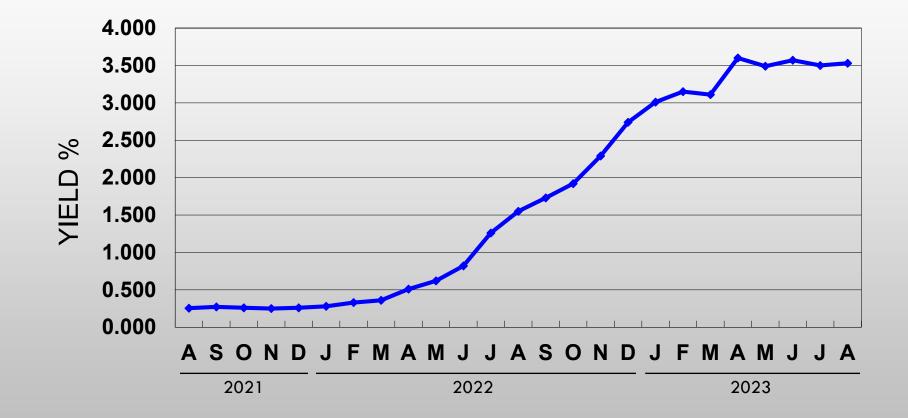


EXHIBIT 3

AVERAGE MATURITY



ROLLING 2-YEAR % YIELD



The Ventura County annualized percentage yield is net of the administrative fee.

EXHIBIT 5

ROLLING 2-YEAR \$ YIELD

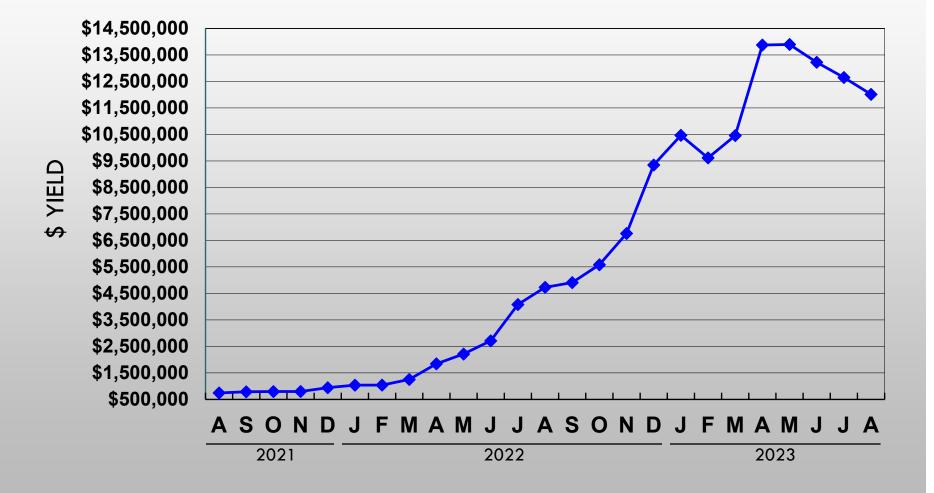
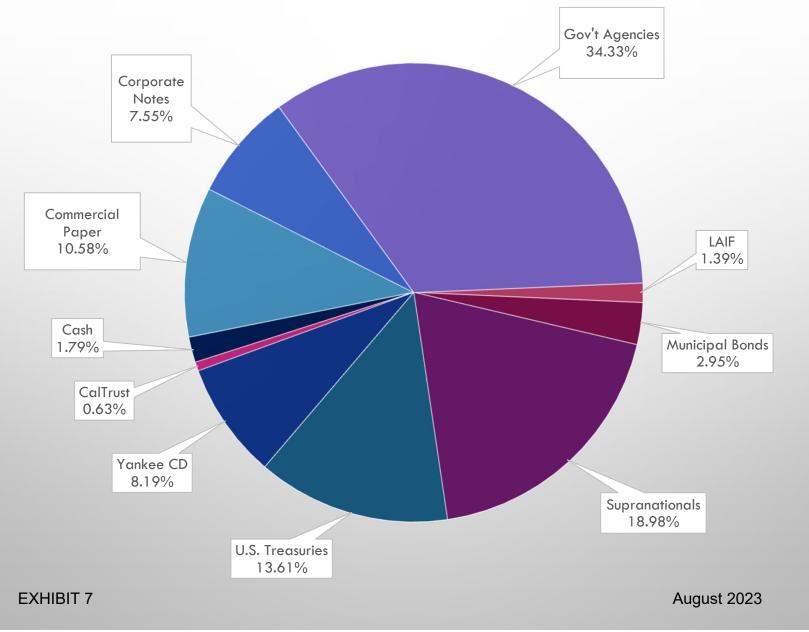


EXHIBIT 6

PORTFOLIO HOLDINGS BY CLASS



PORTFOLIO HOLDINGS BY S&P CREDIT RATINGS

