

TREASURER-TAX COLLECTOR VENTURA COUNTY

SUE HORGAN

TREASURER-TAX COLLECTOR

Marilou Tan
Assistant Treasurer-Tax Collector

June 18, 2024

Ventura County Board of Supervisors 800 South Victoria Avenue Ventura, CA 93009

SUBJECT: Receive and File Report of Investments, Including Market Values for

Investments for the Month Ending April 30, 2024.

RECOMMENDATION: Receive and File

FISCAL/MANDATES IMPACT: None

STRATEGIC PLAN PRIORITY: The item presented in this Board letter supports making responsible and efficient use of public funds and promotes economic stability and growth during a changing economy.

DISCUSSION:

This report covers the one-month period ending April 30, 2024.

The **average daily portfolio balance** for April was \$4.911 billion, a nearly 13% increase from March. Exhibit 3 shows the cyclical pattern of the portfolio balance and reflects the collection of the second installment of property taxes, the bulk of which was in April. The portfolio balance peaked at \$5.22 billion on April 29, 2024.

The **Effective Rate of Return,** net of administrative fees, for April was 4.52%, an increase from the 4.41% earned in March. Indications from Federal Reserve Chair Jerome Powell are that rates are likely to remain at this level for now until it becomes clear that inflation is within acceptable levels.

If the current portfolio investments are all held to maturity, the portfolio's gross approximate yield to maturity would be 4.61%.

April's **net earnings** were \$18,465,857, a nearly \$2 million increase from March due to the larger portfolio balance and the higher rate of return.

The **weighted average days to maturity** increased to 310 days, reflecting our strategy to invest farther out the yield curve to take advantage of higher rates while they are available. The interest-rate sensitivity measure of **effective duration** increased slightly to 0.738. Both numbers comfortably meet expectations for LGIP programs like ours.

County of Ventura Board of Supervisors June 18, 2024 Page 2 of 3

We continue focusing on risk management, high credit quality, and diversification. Exhibit 8 is a valuable pie chart graphically illustrating the portfolio holdings by Standard & Poor's (S&P) ratings. Nearly 41% of the portfolio is in the highest short-term and long-term rating categories (A-1+ and AAA). In addition, U.S.Treasury securities represent 16.03% of the portfolio balance. U.S.Treasury securities are rated AA+ by S&P and Fitch, so they are not included in the nearly 41% mentioned above but are still considered the safest investments.

The **three largest sectors**, by percentage, were U.S.Treasuries/Government Agencies (37.49%), Yankee Certificates of Deposit (24.44%), and Commercial Paper (11.23%). The **three largest issuers**, by percentage, were the U.S. Treasuries (16.03%), the Federal Home Loan Bank (9.49%), and the Federal Farm Credit Bank (5.67%). The **three highest-yielding sectors**, by annualized percentage yield, were Commercial Paper (5.58%), Yankee CDs (5.39%), and Medium-Term Corporate Notes (4.71%).

The portfolio has been managed with the objectives of safety, liquidity, and earning a competitive return, as outlined in the Statement of Investment Policy. In striving to maintain the primary objective, safety of principal, the County of Ventura has continuously maintained a rating of AAAf/S1+ by S&P, the highest rating given by that agency. The rating was reaffirmed in November 2023 and reflects the results of the comprehensive audit and review conducted by S&P. The rating reflects S&P's opinion that the portfolio is well-managed, credit-worthy, well-diversified, and has a low sensitivity to interest rate variations. Regarding the secondary objective of maintaining sufficient liquidity to meet cash flow needs, the portfolio maintains significant reserves in the cash equivalent Sweep Account and substantial holdings in LAIF and CalTrust. The portfolio has the ability to meet its participants' expenditure requirements for the next six months, pursuant to a daily study of projected cash flows. All of the portfolio's assets have a well-developed resale market, although, of course, it is our practice not to sell. Earning a competitive rate of return is reflected in our performance against our benchmark, LAIF, even though LAIF has a less restrictive investment policy than ours and has no S&P rating.

This letter has been reviewed and approved as to form by the County Executive Office, the Auditor-Controller's Office, and County Counsel.

Please contact me at 805-654-3771 if you have any questions or require further information regarding this item.

Sincerely,

Sue Horgan

Treasurer-Tax Collector

Due Horgan

County of Ventura Board of Supervisors June 18, 2024 Page 3 of 3

- Exhibit 1 Principal Custody Solutions Market Cost Value Comparison Report April 2024
- Exhibit 2 Monthly Transactions Report April 2024
- Exhibit 3 Portfolio Average Monthly Balance Graph April 2022 April 2024
- Exhibit 4 Average Maturity Graph April 2022 April 2024
- Exhibit 5 Rolling 2-Year Percentage Yield Graph April 2022 April 2024
- Exhibit 6 Rolling 2-Year Dollar Yield Graph April 2022 April 2024
- Exhibit 7 Portfolio Holdings by Class Graph April 2024
- Exhibit 8 Portfolio Holdings by Standard and Poor's Credit Rating Graph April 2024

General ReportingFrom Month End 04/30/2024
05/01/2024 12:28:34 PM PDT

ACCOUNT: All Accounts Selected

* = Trade or Other Activity Pending

Asset ID	Units	Maturity Date	Market Value	Fed Tax Cost	Gain/Loss Amount	<u>%</u>	S & P Rating	Moody`s Rating	Units in Transition	Encumbrd Units
ACCOUNT: 11435100 COUNTY	OF VENTURA									
NET CASH NET CASH										
	.0000 U.S. D	OLLARS	\$.00	\$.00	\$.00	.00			.0000	.00
SUBTOTAL	.0000		\$.00	\$.00	\$.00	.00			.0000	.00
COMMERCIAL PAPER DISCOUNT CORPORATE BONDS										
13607EGW3	25,000,000.0000 CANA	07/30/2024 DIAN IMPERIAL	\$24,663,750.00 L HLDGS DISCOUNT C	\$24,105,944.50 COMMERCIAL PAI	\$557,805.50 PER	2.31			.0000	.00
13607EHW2	50,000,000.0000 CANA	08/30/2024 DIAN IMPERIAL	\$49,086,000.00 A HLDGS INC DISCOU	\$48,063,998.25 NT COMMERCIAL	\$1,022,001.75 PAPER	2.13			.0000	.00
13607EH69	25,000,000.0000 CANA	08/06/2024 DIAN IMPERIAL	\$24,637,000.00 . HLDGS DISCOUNT C	\$24,115,750.00 COMMERCIAL PAI	\$521,250.00 PER	2.16			.0000	.00
13607EH85	25,000,000.0000 CANA	08/08/2024 DIAN IMPERIAL	\$24,629,500.00 HLDGS INC DISCOU	\$24,116,332.50 NT COMMERCIAL	\$513,167.50 PAPER	2.13			.0000	.00
19121AN23	25,000,000.0000 COCA	01/02/2025 COLA CO DISCO	\$24,070,750.00 OUNT COMMERCIAL	\$24,114,500.00 PAPER	(\$43,750.00)	(.18)			.0000	.00
59157TGW7	15,000,000.0000 METL	07/30/2024 IFE SHORT TERM	\$14,798,250.00 M FDG LLC DISCOUN	\$14,711,800.05 T COMMERCIAL I	\$86,449.95 PAPER	.59			.0000	.00
59157THV8	20,000,000.0000 METL	08/29/2024 IFE SHORT TERM	\$19,640,600.00 M FDG LLC DISCOUN	\$19,587,411.11 T COMMERCIAL I	\$53,188.89 PAPER	.27			.0000	.00
59515MEU5	25,000,000.0000 MICRO	05/28/2024 DSOFT CORP DIS	\$24,900,500.00 SCOUNT COMMERCIA	\$24,320,104.17 AL PAPER	\$580,395.83	2.39			.0000	.00
62479LEU5	25,000,000.0000 MUFG	05/28/2024 BK LTD DISCO	\$24,900,500.00 UNT COMMERCIAL P.	\$24,301,069.44 APER	\$599,430.56	2.47			.0000	.00
62479LFT7	15,000,000.0000 MUFG	06/27/2024 BK LTD NY BR	\$14,872,950.00 H DISCOUNT COMME	\$14,436,662.50 ERCIAL PAPER	\$436,287.50	3.02			.0000	.00
62479LGV1	25,000,000.0000 MUFG	07/29/2024 BK LTD NY BR	\$24,667,500.00 H DISCOUNT COMME	\$24,082,000.00 ERCIAL PAPER	\$585,500.00	2.43			.0000	.00
62479LHG3	20,000,000.0000	08/16/2024	\$19,679,600.00	\$19,184,032.00	\$495,568.00	2.58			.0000	.00

Page 1

General ReportingFrom Month End 04/30/2024
05/01/2024 12:28:34 PM PDT

ACCOUNT: All Accounts Selected

* = Trade or Other Activity Pending

Asset ID	Units	Maturity Date	Market Value	Fed Tax Cost	Gain/Loss Amount	<u>%</u>	S & P Rating	Moody`s Rating	Units in Transition	Encumbrd Units
	MUFO	BK LTD DISCO	UNT COMMERCIAL	PAPER						
63763PE62	10,000,000.0000 NATL	05/06/2024 SECS CLEARING	\$9,992,600.00 G CORP DISCOUNT	\$9,601,847.22 COMMERCIAL PAI	\$390,752.78 PER	4.07			.0000	.00
63763PE70	10,000,000.0000 NATIO	05/07/2024 ONAL SECS CLEA	\$9,991,200.00 ARING DISCOUNT (\$9,600,333.33 COMMERCIAL PAP	\$390,866.67 ER	4.07			.0000	.00
63763PFT1	25,000,000.0000 NATIO	06/27/2024 ONAL SECS CLEA	\$24,788,250.00 ARING DISCOUNT (\$24,099,236.11 COMMERCIAL PAP	\$689,013.89 ER	2.86			.0000	.00
63763PG11	40,000,000.0000 NATIO	07/01/2024 ONAL SECS CLEA	\$39,635,200.00 ARING DISCOUNT (\$38,590,133.33 COMMERCIAL PAP	\$1,045,066.67 ER	2.71			.0000	.00
8923A0E25	10,000,000.0000 TOYO	05/02/2024 TA CR DE PUER'	\$9,998,500.00 TO RICO INC DISCO	\$9,605,486.11 OUNT COMMERCIA	\$393,013.89 L PAPER	4.09			.0000	.00
8923A0E74	15,000,000.0000 TOYO	05/07/2024 TA CR DE PUER'	\$14,986,800.00 TO RICO INC DISCO	\$14,420,166.67 OUNT COMMERCIA	\$566,633.33 L PAPER	3.93			.0000	.00
8923A0F65	10,000,000.0000 TOYO	06/06/2024 TA CR DE PUER'	\$9,946,700.00 TO RICO INC DISCO	\$9,597,127.78 OUNT COMMERCIA	\$349,572.22 L PAPER	3.64			.0000	.00
8923A0LR2	50,000,000.0000 TOYO	11/25/2024 TA CR DE PUER	\$48,428,500.00 TO RICO INC DISCO	\$48,125,847.22 DUNT COMMERCIA	\$302,652.78 L PAPER	.63			.0000	.00
89233GE28	20,000,000.0000 TOYO	05/02/2024 TA MTR CR COR	\$19,997,000.00 RP DISCOUNT COMI	\$19,190,900.00 MERCIAL PAPER	\$806,100.00	4.20			.0000	.00
89233GE77	10,000,000.0000 TOYO	05/07/2024 TA MTR CR COR	\$9,991,200.00 RP DISCOUNT COMI	\$9,604,500.00 MERCIAL PAPER	\$386,700.00	4.03			.0000	.00
89233GFU5	30,000,000.0000 TOYO	06/28/2024 TA MTR CR COR	\$29,741,400.00 RP DISCOUNT COMI	\$28,728,750.00 MERCIAL PAPER	\$1,012,650.00	3.52			.0000	.00
89233GG34	25,000,000.0000 TOYO	07/03/2024 TA MTR CR COR	\$24,764,750.00 RP DISCOUNT COMI	\$24,482,291.67 MERCIAL PAPER	\$282,458.33	1.15			.0000	.00
89233GN93	25,000,000.0000 TOYO	01/09/2025 TA MTR CR COR	\$24,044,250.00 RP DISCOUNT COMI	\$24,065,000.00 MERCIAL PAPER	(\$20,750.00)	(.09)			.0000	.00
SUBTOTAL	575,000,000.0000		\$566,853,250.00	\$554,851,223.96	\$12,002,026.04	2.16			.0000	.00
GOVERNMENT AGENCY DISCOU FHLMC	J NT									
313396YR8	25,000,000.0000	06/27/2024	\$24,787,500.00	\$24,017,958.33	\$769,541.67	3.20	N/A	N/A	.0000	.00

Page 2

General ReportingFrom Month End 04/30/2024
05/01/2024 12:28:34 PM PDT

ACCOUNT: All Accounts Selected

Asset ID	Units	Maturity Date	Market Value	Fed Tax Cost	Gain/Loss Amount	<u>%</u>	S & P Rating	Moody`s Rating	Units in Transition	Encumbrd Units
	FEDE	RAL HOME LOA	N MORTGAGE COR	P DTD 06/27/2023 ZI	ERO CPN 06/27/202	4				
FNMA 313588H57	25,000,000.0000 FEDE	09/27/2024 RAL NATIONAL	\$24,461,500.00 MORTGAGE ASSN	\$24,398,000.00 DTD 10/03/2023 ZER	\$63,500.00 RO CPN 09/27/2024	.26	N/A	N/A	.0000	.00
313588WN1	25,000,000.0000 FEDE	05/07/2024 RAL NATIONAL	\$24,974,250.00 MORTGAGE ASSN	\$24,170,277.78 DTD 05/15/2023 ZER	\$803,972.22 RO CPN 05/07/2024	3.33	N/A	N/A	.0000	.00
313588YB5	25,000,000.0000 FEDE	06/13/2024 RAL NATIONAL	\$24,838,750.00 MORTGAGE ASSN	\$24,067,430.50 DTD 06/20/2023 ZER	\$771,319.50 RO CPN 06/13/2024	3.20	N/A	N/A	.0000	.00
313588YQ2	15,000,000.0000 FEDE	06/26/2024 RAL NATIONAL	\$14,874,750.00 MORTGAGE ASSN	\$14,447,985.42 DTD 07/03/2023 ZER	\$426,764.58 RO CPN 06/26/2024	2.95	N/A	N/A	.0000	.00
313588YR0	25,000,000.0000 FEDE	06/27/2024 RAL NATIONAL	\$24,787,500.00 MORTGAGE ASSN	\$24,069,218.75 DTD 07/03/2023 ZER	\$718,281.25 RO CPN 06/27/2024	2.98	N/A	N/A	.0000	.00
OTHER GOVERNMENT/AGENC 313312T83	25,000,000.0000	12/19/2024 RAL FARM CRE	\$24,179,750.00 DIT BANK DTD 12/1	\$23,865,659.72 9/2023 ZERO CPN 12	\$314,090.28 2/19/2024	1.32	N/A	N/A	.0000	.00
313312YB0	25,000,000.0000 FEDE	06/13/2024 RAL FARM CRE	\$24,838,750.00 DIT BANK DTD 06/1	\$24,062,916.67 3/2023 ZERO CPN 06	\$775,833.33 5/13/2024	3.22	N/A	N/A	.0000	.00
SUBTOTAL	190,000,000.0000		\$187,742,750.00	\$183,099,447.17	\$4,643,302.83	2.54			.0000	.00
US TREASURY NOTES AND BOND US TREASURY BILLS 91282CGV7	50,000,000.0000	04/15/2026 ED STATES TRE.	\$48,803,000.00 ASURY NOTES DTD	\$48,912,508.50 04/15/2023 3.750% 0	(\$109,508.50) 04/15/2026	(.22)	N/A	AAA	.0000	.00
91282CHB0	25,000,000.0000 UNIT	05/15/2026 ED STATES TRE	\$24,325,250.00 ASURY NOTES DTD	\$24,386,785.00 05/15/2023 3.625% 0	(\$61,535.00) 05/15/2026	(.25)	N/A	AAA	.0000	.00
91282CHH7	25,000,000.0000 UNIT	06/15/2026 ED STATES TRE	\$24,553,750.00 ASURY NOTES DTD	\$24,991,180.00 06/15/2023 4.125% 0	(\$437,430.00) 06/15/2026	(1.75)	N/A	AAA	.0000	.00
91282CHM6	10,000,000.0000 UNIT	07/15/2026 ED STATES TRE	\$9,894,900.00 ASURY NOTES DTD	\$10,077,390.00 07/15/2023 4.500% 0	(\$182,490.00) 07/15/2026	(1.81)	N/A	AAA	.0000	.00
91282CHY0	40,000,000.0000 UNITI	09/15/2026 ED STATES TRE	\$39,686,000.00 ASURY NOTES DTD	\$39,902,200.00 09/15/2023 4.625% 0	(\$216,200.00) 09/15/2026	(.54)	N/A	AAA	.0000	.00
91282CJK8	10,000,000.0000	11/15/2026	\$9,924,200.00	\$9,987,500.00	(\$63,300.00)	(.63)	N/A	AAA	.0000	.00

General ReportingFrom Month End 04/30/2024
05/01/2024 12:28:34 PM PDT

ACCOUNT: All Accounts Selected

Asset ID	Units	Maturity Date	Market Value	Fed Tax Cost	Gain/Loss Amount	<u>%</u>	S & P Rating	Moody`s Rating	Units in Transition	Encumbrd Units
	UNITI	ED STATES TREA	ASURY NOTES DTD	11/15/2023 4.625% 1	11/15/2026					
91282CKE0	40,000,000.0000 UNITE	03/15/2027 ED STATES TREA	\$39,325,200.00 ASURY NOTES DTD	\$39,841,796.88 03/15/2024 4.250% 0	(\$516,596.88) 03/15/2027	(1.30)	N/A	AAA	.0000	.00
91282CKJ9	25,000,000.0000 UNITE	04/15/2027 ED STATES TREA	\$24,746,000.00 ASURY NOTES DTD	\$24,868,501.25 04/15/2024 4.500% 0	(\$122,501.25) 04/15/2027	(.49)	N/A	AAA	.0000	.00
US GOVERNMENT NOTES & BO	ONDS									
91282CBW0	25,000,000.0000 US TR	04/30/2026 EASURY NOTE I	\$22,981,500.00 OTD 04/30/21 0.750 04	\$22,852,539.06 4/30/2026	\$128,960.94	.56	N/A	AAA	.0000	.00
91282CCJ8	20,000,000.0000 US TR	06/30/2026 EASURY NOTE I	\$18,325,800.00 OTD 06/30/21 0.875 06	\$18,397,873.60 5/30/2026	(\$72,073.60)	(.39)	N/A	AAA	.0000	.00
91282CDK4	75,000,000.0000 US TR	11/30/2026 EASURY NOTE I	\$68,367,000.00 DTD 11/30/21 1.250 11	\$68,489,800.75 1/30/2026	(\$122,800.75)	(.18)	N/A	AAA	.0000	.00
91282CDN8	50,000,000.0000 US TR	12/15/2024 EASURY NOTE I	\$48,684,000.00 DTD 12/15/21 1.000 12	\$48,172,149.00 2/15/2024	\$511,851.00	1.06	N/A	AAA	.0000	.00
91282CDZ1	10,000,000.0000 US TR	02/15/2025 EASURY NOTE I	\$9,702,600.00 OTD 02/15/22 1.5 02/1	\$9,486,345.00 5/2025	\$216,255.00	2.28	N/A	AAA	.0000	.00
91282CED9	20,000,000.0000 UNITE	03/15/2025 ED STATES TREA	\$19,402,000.00 ASURY NOTES DTD	\$19,030,612.20 03/15/2022 1.750% 0	\$371,387.80 03/15/2025	1.95	N/A	AAA	.0000	.00
91282CEH0	40,000,000.0000 UNITE	04/15/2025 ED STATES TREA	\$39,026,800.00 ASURY NOTES DTD	\$38,655,991.50 04/15/2022 2.625% 0	\$370,808.50 04/15/2025	.96	N/A	AAA	.0000	.00
91282CEQ0	60,000,000.0000 UNITE	05/15/2025 ED STATES TREA	\$58,497,000.00 ASURY NOTES DTD	\$58,109,191.60 05/15/2022 2.750% 0	\$387,808.40 05/15/2025	.67	N/A	AAA	.0000	.00
91282CEU1	10,000,000.0000 UNITE	06/15/2025 ED STATES TREA	\$9,745,300.00 ASURY NOTES DTD	\$9,680,085.00 06/15/2022 2.875% 0	\$65,215.00 06/15/2025	.67	N/A	AAA	.0000	.00
91282CEY3	25,000,000.0000 UNITE	07/15/2025 ED STATES TREA	\$24,360,250.00 ASURY NOTES DTD	\$24,096,439.50 07/15/2022 3.000% 0	\$263,810.50 07/15/2025	1.09	N/A	AAA	.0000	.00
91282CFK2	10,000,000.0000 UNITE	09/15/2025 ED STATES TREA	\$9,777,700.00 ASURY NOTES DTD	\$9,717,851.90 09/15/2022 3.500% 0	\$59,848.10 09/15/2025	.62	N/A	AAA	.0000	.00
91282CFN6	25,000,000.0000 UNITE	09/30/2024 ED STATES TREA	\$24,882,000.00 ASURY NOTES DTD	\$25,052,734.38 09/30/2022 4.250% 0	(\$170,734.38) 09/30/2024	(.68)	N/A	AAA	.0000	.00

General ReportingFrom Month End 04/30/2024
05/01/2024 12:28:34 PM PDT

ACCOUNT: All Accounts Selected

Asset ID	Units	Maturity Date	Market Value	Fed Tax Cost	Gain/Loss Amount	<u>%</u>	S & P Rating	Moody`s Rating	Units in Transition	Encumbrd Units
91282CGA3	25,000,000.0000 UNITE	12/15/2025 ED STATES TREA	\$24,558,500.00 ASURY NOTES DTD	\$24,707,107.50 12/15/2022 4.000%	(\$148,607.50) 12/15/2025	(.60)	N/A	AAA	.0000	.00
91282CGE5	40,000,000.0000 UNITE	01/15/2026 ED STATES TREA	\$39,193,600.00 ASURY NOTES DTD	\$39,514,228.00 01/15/2023 3.875%	(\$320,628.00) 01/15/2026	(.81)	N/A	AAA	.0000	.00
91282CGR6	10,000,000.0000 UNITE	03/15/2026 ED STATES TREA	\$9,920,700.00 ASURY NOTES DTD	\$9,954,585.60 03/15/2023 4.625%	(\$33,885.60) 03/15/2026	(.34)	N/A	AAA	.0000	.00
912828V98	50,000,000.0000 US TR	02/15/2027 EASURY NOTE	\$46,584,000.00 DTD 02/15/17 2.250 (\$46,823,545.00 02/15/2027	(\$239,545.00)	(.51)	N/A	AAA	.0000	.00
912828WJ5	15,000,000.0000 US TR	05/15/2024 EASURY NOTE	\$14,983,050.00 DTD 05/15/14 2.500 (\$14,722,686.00 05/15/2024	\$260,364.00	1.77	N/A	AAA	.0000	.00
9128282A7	10,000,000.0000 US TR	08/15/2026 EASURY NOTE	\$9,251,600.00 DTD 08/15/16 1.500 (\$9,204,687.50 08/15/2026	\$46,912.50	.51	N/A	AAA	.0000	.00
9128284M9	25,000,000.0000 US TR	04/30/2025 EASURY NOTE	\$24,423,000.00 DTD 04/30/18 2.875 (\$24,395,786.25 04/30/2025	\$27,213.75	.11	N/A	AAA	.0000	.00
9128285C0	25,000,000.0000 US TR	09/30/2025 EASURY NOTE	\$24,260,750.00 DTD 09/30/18 3.000 (\$24,364,795.50 09/30/2025	(\$104,045.50)	(.43)	N/A	AAA	.0000	.00
9128286Z8	25,000,000.0000 US TR	06/30/2024 EASURY NOTE	\$24,846,500.00 DTD 07/01/19 1.750 (\$24,132,783.75 06/30/2024	\$713,716.25	2.96	N/A	AAA	.0000	.00
SUBTOTAL	820,000,000.0000		\$793,031,950.00	\$792,529,680.22	\$502,269.78	.06			.0000	.00
GOVERNMENT AGENCY FHLMC										
3134GXA61	500,000.0000 FEDE	12/30/2024 RAL HOME LOA	\$495,510.00 N MORTGAGE COR	\$500,000.00 P MEDIUM TERM 1	(\$4,490.00) NOTE	(.90)	AA+	AAA	.0000	.00
3134GXE26	20,000,000.0000 FEDE	09/12/2025 RAL HOME LOA	\$19,592,000.00 N MORTGAGE COR	\$20,000,000.00 P MEDIUM TERM I	(\$408,000.00) NOTE	(2.04)	AA+	AAA	.0000	.00
3134GXE42	20,000,000.0000 FEDE	07/07/2025 RAL HOME LOA	\$19,671,200.00 N MORTGAGE COR	\$20,000,000.00 P MEDIUM TERM I	(\$328,800.00) NOTE	(1.64)	AA+	AAA	.0000	.00
3134GXF58	20,000,000.0000 FEDE	07/11/2024 RAL HOME LOA	\$19,927,600.00 N MORTGAGE COR	\$20,000,000.00 P MEDIUM TERM I	(\$72,400.00) NOTE	(.36)	AA+	AAA	.0000	.00
3134GXQ64	20,000,000.0000	08/08/2025	\$19,691,600.00	\$20,000,000.00	(\$308,400.00)	(1.54)	AA+	AAA	.0000	.00

General ReportingFrom Month End 04/30/2024
05/01/2024 12:28:34 PM PDT

ACCOUNT: All Accounts Selected

Asset ID	Units	Maturity Date	Market Value	Fed Tax Cost	Gain/Loss Amount	<u>%</u>	S & P Rating	Moody`s Rating	Units in Transition	Encumbrd Units
	FEDE	RAL HOME LOAI	N MORTGAGE CORI	P MEDIUM TERM N	OTE					
3134GXRG1	20,000,000.0000 FEDE	05/12/2025 RAL HOME LOAI	\$19,540,800.00 N MORTGAGE CORI	\$19,829,000.00 P MEDIUM TERM N	(\$288,200.00) OTE	(1.45)	AA+	AAA	.0000	.00
3134GXS47	5,000,000.0000 FEDE	08/28/2025 RAL HOME LOAI	\$4,932,450.00 N MORTGAGE CORI	\$5,000,000.00 P DTD 08/31/2022 4.2	(\$67,550.00) 200% 08/28/2025	(1.35)	AA+	AAA	.0000	.00
3134GXZA5	2,375,000.0000 FEDE	06/30/2025 RAL HOME LOAI	\$2,333,508.75 N MORTGAGE CORI	\$2,375,000.00 P MEDIUM TERM N	(\$41,491.25) OTE	(1.75)	AA+	AAA	.0000	.00
3134GX2C7	10,000,000.0000 FEDE	09/29/2025 RAL HOME LOAI	\$9,897,200.00 N MORTGAGE CORI	\$10,000,000.00 P MEDIUM TERM N	(\$102,800.00) OTE	(1.03)	AA+	AAA	.0000	.00
3134GX5M2	4,250,000.0000 FEDE	07/25/2024 RAL HOME LOAI	\$4,246,430.00 N MORTGAGE CORI	\$4,250,000.00 P MEDIUM TERM N	(\$3,570.00) OTE	(.08)	AA+	AAA	.0000	.00
3134GX6T6	5,000,000.0000 FEDE	10/25/2024 RAL HOME LOAI	\$4,986,800.00 N MORTGAGE CORI	\$5,000,000.00 P MEDIUM TERM N	(\$13,200.00) OTE	(.26)	AA+	AAA	.0000	.00
3134GX6U3	5,000,000.0000 FEDE	10/17/2024 RAL HOME LOAI	\$4,985,950.00 N MORTGAGE CORI	\$5,000,000.00 P MEDIUM TERM N	(\$14,050.00) OTE	(.28)	AA+	AAA	.0000	.00
3134GY4B5	5,000,000.0000 FEDE	08/26/2024 RAL HOME LOAI	\$4,989,600.00 N MORTGAGE CORI	\$5,000,000.00 P MEDIUM TERM N	(\$10,400.00) OTE	(.21)	AA+	AAA	.0000	.00
3134GY7F3	10,000,000.0000 FEDE	09/27/2024 RAL HOME LOAI	\$9,986,900.00 N MORTGAGE CORI	\$10,000,000.00 P MEDIUM TERM N	(\$13,100.00) OTE	(.13)	AA+	AAA	.0000	.00
FNMA 3135G03U5	10,391,000.0000 FED N	04/22/2025 JATL MTG ASSN	\$9,939,199.32 DTD 04/24/20 0.625 (\$9,706,077.24 04/22/2025	\$233,122.08	2.40	AA+	AAA	.0000	.00
3135G06G3	20,000,000.0000 FED N	11/07/2025 NATL MTG ASSN	\$18,653,400.00 DTD 11/12/20 0.500 1	\$18,700,000.00 11/07/2025	(\$46,600.00)	(.25)	AA+	AAA	.0000	.00
3135G06V0	5,000,000.0000 FEDE	08/28/2025 RAL NATIONAL	\$4,927,650.00 MORTGAGE ASSN I	\$4,923,750.00 OTD 08/30/2022 4.12	\$3,900.00 5% 08/28/2025	.08	AA+	AAA	.0000	.00
OTHER GOVERNMENT/AGENC 3130ALTY0	25,000,000.0000	05/17/2024 HOME LN BK DTI	\$24,945,250.00 0 04/08/21 0.400 05/17	\$25,000,000.00 7/2024	(\$54,750.00)	(.22)	AA+	AAA	.0000	.00
3130AMHH8	7,105,000.0000	08/01/2024	\$7,019,029.50	\$7,105,000.00	(\$85,970.50)	(1.21)	AA+	AAA	.0000	.00

General ReportingFrom Month End 04/30/2024
05/01/2024 12:28:34 PM PDT

ACCOUNT: All Accounts Selected

* = Trade or Other Activity Pending

Asset ID	Units	Maturity Date	Market Value	Fed Tax Cost	Gain/Loss Amount	<u>%</u>	S & P Rating	Moody`s Rating	Units in Transition	Encumbrd Units
	FED I	HOME LN BK DTI	0 06/01/21 0.410 08/0	1/2024						
3130AMPY2	10,000,000.0000 FED I	08/14/2024 HOME LN BK DTI	\$9,863,900.00 O 06/21/21 0.510 08/14	\$10,000,000.00 4/2024	(\$136,100.00)	(1.36)	AA+	AAA	.0000	.00
3130AMP55	20,000,000.0000 FED I	08/08/2024 HOME LN BK DTI	\$19,744,800.00 O 06/15/21 0.505 08/0	\$20,000,000.00 8/2024	(\$255,200.00)	(1.28)	AA+	AAA	.0000	.00
3130AMP63	10,000,000.0000 FED I	06/21/2024 HOME LN BK SEF	\$9,931,700.00 R 0000	\$10,000,000.00	(\$68,300.00)	(.68)	AA+	AAA	.0000	.00
3130AMSF0	10,000,000.0000 FED I	06/28/2024 HOME LN BK SEF	\$9,921,900.00 R 0000	\$10,000,000.00	(\$78,100.00)	(.78)	AA+	AAA	.0000	.00
3130AMT85	5,000,000.0000 FED I	06/28/2024 HOME LN BK SEF	\$4,960,950.00 R 0001	\$5,000,000.00	(\$39,050.00)	(.78)	AA+	AAA	.0000	.00
3130AMVJ8	5,000,000.0000 FED I	06/28/2024 HOME LN BK SEF	\$4,959,750.00 R 0000	\$5,000,000.00	(\$40,250.00)	(.81)	AA+	AAA	.0000	.00
3130AMXL1	10,000,000.0000 FED I	07/15/2024 HOME LN BK DTI	\$9,900,800.00 D 07/15/21 0.500 07/1:	\$10,000,000.00 5/2024	(\$99,200.00)	(.99)	AA+	AAA	.0000	.00
3130AM3L4	10,000,000.0000 FED I	07/05/2024 HOME LN BK DTI	\$9,915,100.00 D 05/12/21 0.500 07/0:	\$10,000,000.00 5/2024	(\$84,900.00)	(.85)	AA+	AAA	.0000	.00
3130ANGW4	14,685,000.0000 FEDE	11/15/2024 RAL HOME LOA	\$14,320,958.85 N BANK DTD 08/16/2	\$13,442,913.33 2021 0.500% 11/15/20	\$878,045.52 024	6.53	AA+	AAA	.0000	.00
3130ANPS3	20,000,000.0000 FED I	10/25/2024 HOME LN BK DTI	\$19,564,000.00 D 09/01/21 0.575 10/2:	\$20,000,000.00 5/2024	(\$436,000.00)	(2.18)	AA+	AAA	.0000	.00
3130ANQF0	20,000,000.0000 FED I	10/30/2024 HOME LN BK SEF	\$19,555,600.00 R 0000	\$20,000,000.00	(\$444,400.00)	(2.22)	AA+	AAA	.0000	.00
3130ANS84	20,000,000.0000 FED I	11/01/2024 HOME LN BK DTI	\$19,548,200.00 O 09/08/21 0.550 11/0	\$20,000,000.00 1/2024	(\$451,800.00)	(2.26)	AA+	AAA	.0000	.00
3130ANUE8	25,000,000.0000 FED I	11/08/2024 HOME LN BK DTI	\$24,410,750.00 D 09/16/21 0.550 11/0	\$25,000,000.00 8/2024	(\$589,250.00)	(2.36)	AA+	AAA	.0000	.00
3130ANV49	20,000,000.0000 FED I	11/15/2024 HOME LN BK DTI	\$19,516,400.00 D 09/22/21 0.615 11/1:	\$20,000,000.00 5/2024	(\$483,600.00)	(2.42)	AA+	AAA	.0000	.00
3130ANV56	20,000,000.0000	11/15/2024	\$19,517,400.00	\$20,000,000.00	(\$482,600.00)	(2.41)	AA+	AAA	.0000	.00

Page 7

General ReportingFrom Month End 04/30/2024
05/01/2024 12:28:34 PM PDT

ACCOUNT: All Accounts Selected

Asset ID	Units	Maturity Date	Market Value	Fed Tax Cost	Gain/Loss Amount	<u>%</u>	S & P Rating	Moody`s Rating	Units in Transition	Encumbrd Units
	FED I	IOME LN BK DTI	O 09/22/21 0.625 11/15	5/2024						
3130AN2S8	20,000,000.0000 FED H	09/03/2024 HOME LN BK DTI	\$19,682,000.00 O 07/12/21 0.570 09/03	\$20,000,000.00 3/2024	(\$318,000.00)	(1.59)	AA+	AAA	.0000	.00
3130AN3M0	25,000,000.0000 FED H	09/06/2024 HOME LN BK DTI	\$24,593,500.00 O 07/14/21 0.580 09/06	\$25,000,000.00 5/2024	(\$406,500.00)	(1.63)	AA+	AAA	.0000	.00
3130AN3N8	15,000,000.0000 FED I	09/11/2024 HOME LN BK DTI	\$14,747,250.00 O 07/20/21 0.600 09/11	\$15,000,000.00 1/2024	(\$252,750.00)	(1.69)	AA+	AAA	.0000	.00
3130APAN5	25,000,000.0000 FED H	12/13/2024 HOME LN BK DTI	\$24,304,500.00 D 10/21/21 0.610 12/13	\$25,000,000.00 3/2024	(\$695,500.00)	(2.78)	AA+	AAA	.0000	.00
3130APNN1	20,000,000.0000 FED H	11/01/2024 HOME LN BK DTI	\$19,582,400.00 D 11/01/21 0.900 11/01	\$20,000,000.00 1/2024	(\$417,600.00)	(2.09)	AA+	AAA	.0000	.00
3130APQ81	5,000,000.0000 FED H	11/08/2024 HOME LN BK DTI	\$4,887,700.00 D 11/08/21 1.000 11/08	\$5,000,000.00 8/2024	(\$112,300.00)	(2.25)	AA+	AAA	.0000	.00
3130ASHB8	10,000,000.0000 FEDE	06/30/2025 RAL HOME LOA	\$9,866,500.00 N BANK DTD 06/30/2	\$10,000,000.00 2022 4.000% 06/30/20	(\$133,500.00) 025	(1.34)	AA+	AAA	.0000	.00
3130ASYL7	240,000.0000 FEDE	08/28/2024 RAL HOME LOA	\$238,612.80 N BANK DTD 08/30/2	\$235,800.00 2022 3.750% 08/28/20	\$2,812.80	1.19	AA+	AAA	.0000	.00
3130AS7E3	1,000,000.0000 FEDE	12/16/2024 RAL HOME LOA	\$986,950.00 N BANK DTD 06/16/2	\$965,488.00 2022 3.250% 12/16/20	\$21,462.00 024	2.22	AA+	AAA	.0000	.00
3130ATMF1	3,530,000.0000 FEDE	10/28/2024 RAL HOME LOA	\$3,523,257.70 N BANK DTD 10/28/2	\$3,530,000.00 2022 5.050% 10/28/20	(\$6,742.30)	(.19)	AA+	AAA	.0000	.00
3130ATTN7	10,000,000.0000 FEDE	10/17/2024 RAL HOME LOA	\$9,974,400.00 N BANK DTD 11/02/2	\$10,000,000.00 2022 5.000% 10/17/20	(\$25,600.00)	(.26)	AA+	AAA	.0000	.00
3130ATT31	33,840,000.0000 FEDE	10/03/2024 RAL HOME LOA	\$33,714,453.60 N BANK DTD 10/28/2	\$33,966,561.60 2022 4.500% 10/03/20	(\$252,108.00)	(.74)	AA+	AAA	.0000	.00
3130AXU63	10,000,000.0000 FEDE	11/17/2026 RAL HOME LOA	\$9,910,100.00 N BANK DTD 11/17/2	\$9,982,300.00 2023 4.625% 11/17/20	(\$72,200.00)	(.72)	AA+	AAA	.0000	.00
3130B0VF3	30,000,000.0000 FEDE	12/26/2024 RAL HOME LOA	\$29,989,800.00 N BANK DTD 04/11/2	\$30,000,000.00 2024 5.230% 12/26/24	(\$10,200.00)	(.03)	N/A	N/A	.0000	.00
3130B17E1	25,000,000.0000	01/07/2025	\$24,995,000.00	\$25,000,000.00	(\$5,000.00)	(.02)	N/A	N/A	.0000	.00

General ReportingFrom Month End 04/30/2024
05/01/2024 12:28:34 PM PDT

ACCOUNT: All Accounts Selected

Asset ID	Units	Maturity Date	Market Value	Fed Tax Cost	Gain/Loss Amount	<u>%</u>	S & P Rating	Moody`s Rating	Units in Transition	Encumbrd Units
	FEDE	RAL HOME LOAI	N BANK DTD 04/29/2	2024 5.250% 01/07/20	025					
3133ЕРВН7	35,000,000.0000 FEDE	02/21/2025 RAL FARM CREI	\$34,859,300.00 DIT BANK DTD 02/21	\$35,245,760.00 1/2023 4.750% 02/21/	(\$386,460.00) (2025	(1.10)	AA+	AAA	.0000	.00
3133EPCW3	15,000,000.0000 FEDE	03/10/2025 RAL FARM CRED	\$14,966,100.00 DIT BANK DTD 03/10	\$15,207,750.00 0/2023 5.000% 03/10/	(\$241,650.00) /2025	(1.59)	AA+	AAA	.0000	.00
3133EPDW2	25,000,000.0000 FEDE	03/21/2025 RAL FARM CRED	\$24,750,000.00 DIT BANK DTD 03/21	\$24,991,950.00 1/2023 4.125% 03/21/	(\$241,950.00) 2025	(.97)	AA+	AAA	.0000	.00
3133EPK79	10,000,000.0000 FEDE	12/07/2026 RAL FARM CRED	\$9,827,000.00 DIT BANK DTD 12/07	\$9,993,200.00 7/2023 4.375% 12/07/	(\$166,200.00) /2026	(1.66)	AA+	AAA	.0000	.00
3133EPMU6	10,000,000.0000 FEDE	06/15/2026 RAL FARM CRED	\$9,833,500.00 DIT BANK DTD 06/15	\$9,985,200.00 5/2023 4.250% 06/15/	(\$151,700.00) /2026	(1.52)	AA+	AAA	.0000	.00
3133EPNB7	25,000,000.0000 FEDE	06/20/2025 RAL FARM CRED	\$24,810,000.00 DIT BANK DTD 06/20	\$24,826,813.83 0/2023 4.625% 06/20/	(\$16,813.83) /2025	(.07)	AA+	AAA	.0000	.00
3133EP2L8	15,000,000.0000 FEDE	02/07/2025 RAL FARM CRED	\$14,956,950.00 DIT BANK DTD 02/07	\$14,975,910.00 7/2024 4.875% 02/07/	(\$18,960.00) 2025	(.13)	AA+	AAA	.0000	.00
3133EP4K8	25,000,000.0000 FEDE	03/05/2026 RAL FARM CRED	\$24,798,500.00 DIT BANK DTD 03/05	\$24,989,200.00 5/2024 4.625% 03/05/	(\$190,700.00) /2026	(.76)	AA+	AAA	.0000	.00
3133EP4U6	15,000,000.0000 FEDE	03/08/2027 RAL FARM CREI	\$14,778,450.00 DIT BANK DTD 03/08	\$14,955,630.00 8/2024 4.375% 03/08/	(\$177,180.00) /2027	(1.18)	AA+	AAA	.0000	.00
3133EP5K7	15,000,000.0000 FEDE	03/13/2026 RAL FARM CRED	\$14,832,600.00 DIT BANK DTD 03/13	\$14,971,900.50 3/2024 4.500% 03/13/	(\$139,300.50) /2026	(.93)	AA+	AAA	.0000	.00
3133EP6K6	50,000,000.0000 FEDE	03/26/2027 RAL FARM CRED	\$49,402,500.00 DIT BANK DTD 03/26	\$49,779,650.00 5/2024 4.500% 03/26/	(\$377,150.00) 2027	(.76)	AA+	AAA	.0000	.00
SUBTOTAL	907,916,000.0000		\$895,205,610.52	\$904,434,854.50	(\$9,229,243.98)	(1.02)			.0000	.00
MUNICIPAL - TAX EXEMPT GENERAL OBLIGATION 073851FR3	210,000.0000 BEAR	05/01/2024 DSLEY CA SCH I	\$210,000.00 DIST REF	\$219,263.10	(\$9,263.10)	(4.22)	AA	N/A	.0000	.00
OTHER REVENUE 17132EAH7	100,000.0000	05/01/2024	\$100,000.00	\$110,320.00	(\$10,320.00)	(9.35)	AA-	N/A	.0000	.00

General ReportingFrom Month End 04/30/2024
05/01/2024 12:28:34 PM PDT

ACCOUNT: All Accounts Selected

Asset ID	Units	Maturity Date	Market Value	Fed Tax Cost	Gain/Loss Amount	<u>%</u>	S & P Rating	Moody`s Rating	Units in Transition	Encumbrd Units
	CHUL	A VISTA CA MU	NI FING AUTH REF							
317075FB0	125,000.0000 FILLN	05/01/2024 MORE CA PUBLIC	\$125,000.00 C FING AUTH FILLM	\$142,336.25 ORE WTR RECYCL	(\$17,336.25) ING FING	(12.18)	AA	A2	.0000	.00
544445QN2	115,000.0000 LOS A	05/15/2024 ANGELES CA DEI	\$115,029.90 PT OF ARPTS A AMT	\$130,374.35 -SENIOR-SER C	(\$15,344.45)	(11.77)	AA	AA2	.0000	.00
SUBTOTAL	550,000.0000		\$550,029.90	\$602,293.70	(\$52,263.80)	(8.68)			.0000	.00
MUNICIPAL - TAXABLE GENERAL OBLIGATION										
190335LM9	2,000,000.0000 COAS	08/01/2024 T CALIFORNIA (\$1,978,300.00 CMNTY CLG DIST GI	\$1,907,080.00 ENERAL OBLIGATI	\$71,220.00 ION	3.73	AA+	AA1	.0000	.00
345102PF8	2,215,000.0000 FOOT	08/01/2024 HILL-DE ANZA (\$2,188,353.55 CALIFORNIA CMNTY	\$2,074,214.05 Y GENERAL OBLIG	\$114,139.50 ATION	5.50	AAA	AAA	.0000	.00
345102PG6	425,000.0000 FOOT	08/01/2025 HILL-DE ANZA (\$403,439.75 CA CMNTY CLGD TX	\$384,221.30 KBL-REF-SER B	\$19,218.45	5.00	AAA	AAA	.0000	.00
373385JC8	11,135,000.0000 GEOR	07/01/2024 .GIA ST TXBL-SE	\$11,040,909.25 CR B-1	\$11,135,000.00	(\$94,090.75)	(.85)	AAA	AAA	.0000	.00
432272FT4	230,000.0000 HILLS	09/01/2024 SBOROUGH CAL	\$226,681.10 IFORNIA SCH DIST (\$216,425.40 GENERAL OBLIGAT	\$10,255.70 ГІОN	4.74	AAA	N/A	.0000	.00
439413GB5	155,000.0000 HOPE	08/01/2024 CA ELEM SCH D	\$153,133.80 DIST TXBL-REF	\$155,000.00	(\$1,866.20)	(1.20)	AA	N/A	.0000	.00
444258HQ3	100,000.0000 HUEN	08/01/2024 IEME CALIFORN	\$98,774.00 IA ELEM SCH DIST (\$95,170.00 GENERAL OBLIGA	\$3,604.00 FION	3.79	AA	N/A	.0000	.00
542411NY5	450,000.0000 LONG	05/01/2024 BEACH CA CM	\$450,000.00 NTY CLG DIST TXBL	\$470,605.50 -REF	(\$20,605.50)	(4.38)	AA	AA2	.0000	.00
544290ЈН3	100,000.0000 LOS A	10/01/2024 ALTOS CA SCH D	\$98,158.00 IST TXBL	\$95,380.00	\$2,778.00	2.91	AA+	N/A	.0000	.00
56781RGR2	550,000.0000 MARI	08/01/2024 N CA CMNTY CI	\$546,370.00 .G DIST GENERAL O	\$534,413.00 BLIGATION	\$11,957.00	2.24	AAA	AAA	.0000	.00
574193TQ1	5,030,000.0000 MAR	08/01/2024 YLAND ST TXBL	\$4,969,338.20 -REF-SER C	\$5,028,658.50	(\$59,320.30)	(1.18)	AAA	AAA	.0000	.00

General ReportingFrom Month End 04/30/2024
05/01/2024 12:28:34 PM PDT

ACCOUNT: All Accounts Selected

Asset ID	<u>Units</u>	Maturity Date	Market Value	Fed Tax Cost	Gain/Loss Amount	<u>%</u>	S & P Rating	Moody`s Rating	Units in Transition	Encumbrd Units
574193UV8	7,040,000.0000 MARY	08/01/2024 'LAND ST TXBL-S	\$6,954,252.80 SECOND SER B	\$7,040,000.00	(\$85,747.20)	(1.22)	AAA	AAA	.0000	.00
623040NR9	150,000.0000 MOUN	08/01/2024 VT SAN ANTONIO	\$148,135.50 CA CMNTY CLG TX	\$150,309.00 XBL-REF	(\$2,173.50)	(1.45)	AA	AA1	.0000	.00
6712054J8	600,000.0000 OAK (08/01/2024 GROVE CA SCH D	\$592,548.00 IST TXBL-REF	\$600,000.00	(\$7,452.00)	(1.24)	AA	AA3	.0000	.00
677765GV5	115,000.0000 OHLO	08/01/2024 NE CA CMNTY C	\$113,945.45 LG DIST TXBL-REF	\$117,413.85	(\$3,468.40)	(2.95)	AA+	AA1	.0000	.00
797272QQ7	255,000.0000 SAN D	08/01/2025 DIEGO CA CMNTY	\$245,784.30 CLG DIST TXBL-R	\$239,557.20 EF-SER A	\$6,227.10	2.60	AAA	AA1	.0000	.00
797272RL7	130,000.0000 SAN D	08/01/2024 DIEGO CALIFORN	\$128,570.00 IA CMNTY CLG DIS	\$122,112.90 T GENERAL OBLI	\$6,457.10 GATION	5.29	AAA	AA1	.0000	.00
798135E88	100,000.0000 SAN J	09/01/2025 OSE CA TXBL-SE	\$96,451.00 R B	\$93,160.00	\$3,291.00	3.53	AA+	AA1	.0000	.00
799408Z77	2,870,000.0000 SAN R	08/01/2024 AMON VLY CA U	\$2,835,875.70 JNIF SCH DIST TXB	\$2,706,480.80 L-REF	\$129,394.90	4.78	AA+	AA1	.0000	.00
801546QU9	990,000.0000 SANTA	08/01/2024 A CLARA CNTY C	\$981,367.20 CA TXBL-SER B	\$1,005,922.00	(\$24,554.80)	(2.44)	AAA	N/A	.0000	.00
802385RP1	125,000.0000 SANTA	08/01/2024 A MONICA CALIF	\$123,480.00 FORNIA CMNT CLG	\$116,176.25 DIS GENERAL OBI	\$7,303.75 LIGATION	6.29	AA+	AA2	.0000	.00
802498YY5	145,000.0000 SANTA	08/01/2024 A MONICA-MALI	\$143,175.90 BU CA UNIF SC TXE	\$144,898.50 BL-REF	(\$1,722.60)	(1.19)	AA+	AA1	.0000	.00
835569GR9	1,300,000.0000 SONO	08/01/2024 MA CNTY CA JNF	\$1,288,690.00 R CLG DIST TXBL-R	\$1,363,080.00 EF	(\$74,390.00)	(5.46)	AA	AA2	.0000	.00
923040GU7	350,000.0000 VENT	08/01/2024 URA CNTY CA CN	\$346,822.00 MNTY CLG DIST TX	\$358,113.00 BL-REF	(\$11,291.00)	(3.15)	AA+	AA1	.0000	.00
923040GV5	175,000.0000 VENT	08/01/2025 URA CNTY CALIF	\$168,383.25 FORNIA CMNTY CL	\$163,784.25 G GENERAL OBLIC	\$4,599.00 GATION	2.81	AA+	AA1	.0000	.00
9281097H4	585,000.0000	06/01/2024	\$583,642.80	\$632,326.50	(\$48,683.70)	(7.70)	AAA	AAA	.0000	.00

General ReportingFrom Month End 04/30/2024
05/01/2024 12:28:34 PM PDT

ACCOUNT: All Accounts Selected

Asset ID	Units	Maturity Date	Market Value	Fed Tax Cost	Gain/Loss Amount	<u>%</u>	S & P Rating	Moody`s Rating	Units in Transition	Encumbrd Units
	VIRG	INIA ST TXBL-RE	F-SER B							
928346PV1	2,350,000.0000 VISTA	08/01/2024 A CA UNIF SCH D	\$2,320,954.00 IST TXBL-REF	\$2,361,397.50	(\$40,443.50)	(1.71)	AA	N/A	.0000	.00
9523474U3	4,375,000.0000 W CO	08/01/2024 NTRA COSTA CA	\$4,321,318.75 UNIF SCH DIS TXB	\$4,375,000.00 L-REF-SER B	(\$53,681.25)	(1.23)	AA	N/A	.0000	.00
TRANSPORTATION REVENUE 683042AJ4	115,000.0000 ONTA	05/15/2025 ARIO CALIFORNI <i>A</i>	\$112,034.15 A INTL AIRPORT AIF	\$112,044.50 RPORT REVENUE	(\$10.35)	(.01)	AA	N/A	.0000	.00
UTILITY REVENUE 088013FF9	125,000.0000 BEVE	06/01/2024 RLY HILLS CALII	\$124,495.00 FORNIA PUBLIC FIN	\$117,882.50 IG WATER REVENUE	\$6,612.50	5.61	AAA	N/A	.0000	.00
088013FG7	205,000.0000 BEVE	06/01/2025 RLY HILLS CALII	\$195,231.75 FORNIA PUBLIC FIN	\$185,966.50 IG WATER REVENUE	\$9,265.25	4.98	AAA	N/A	.0000	.00
283062FD4	690,000.0000 EL DO	01/01/2025 DRADO CALIFOR	\$680,622.90 NIA IRR DIST WATE	\$687,302.10 CR REVENUE	(\$6,679.20)	(.97)	AA	N/A	.0000	.00
77735AAE7	140,000.0000 ROSE	01/01/2025 DALE-RIO BRAV	\$136,141.60 O CALIFORNIA WTF	\$133,756.00 R WATER REVENUE	\$2,385.60	1.78	AA	N/A	.0000	.00
797412EK5	100,000.0000 SAN I	05/01/2024 DIEGO CNTY CAL	\$100,000.00 LIFORNIA WTR AUT	\$93,905.00 H UTILITIES REVEN	\$6,095.00 UE	6.49	N/R	N/A	.0000	.00
797412EL3	50,000.0000 SAN I	05/01/2024 DIEGO CNTY CAL	\$50,000.00 LIFORNIA WTR AUT	\$46,952.50 H UTILITIES REVEN	\$3,047.50 UE	6.49	AAA	N/A	.0000	.00
933002AB3	100,000.0000 WALI	06/01/2025 NUT VLY CALIFO	\$95,310.00 PRNIA WTR DIST WT	\$89,777.00 TR WATER REVENUE	\$5,533.00	6.16	AA+	N/A	.0000	.00
OTHER REVENUE 010831DS1	100,000.0000 ALAN	06/01/2025 MEDA CNTY CALI	\$97,956.00 IFORNIA REVENUE	\$100,550.00 BONDS	(\$2,594.00)	(2.58)	AA+	AA1	.0000	.00
03255LJA8	500,000.0000 ANAF	07/01/2024 HEIM CA PUBLIC	\$495,835.00 FING AUTH LE TXB	\$501,975.00 L-WORKING CAPITA	(\$6,140.00) AL FINANCE-S	(1.22)	AA	A1	.0000	.00
072024WQ1	320,000.0000 BAY A	04/01/2025 AREA CA TOLL A	\$311,612.80 UTH TOLL BRI TXB	\$311,392.00 L-REF-SAN FRANCIS	\$220.80 SCO BAY ARE	.07	AA	AA3	.0000	.00
13034AL57	315,000.0000	10/01/2024	\$308,936.25	\$293,913.75	\$15,022.50	5.11	AAA	N/A	.0000	.00

General ReportingFrom Month End 04/30/2024
05/01/2024 12:28:34 PM PDT

ACCOUNT: All Accounts Selected

Asset ID	Units	Maturity Date	Market Value	Fed Tax Cost	Gain/Loss Amount	<u>%</u>	S & P Rating	Moody`s Rating	Units in Transition	Encumbrd Units
	CALIF	FORNIA STATE IN	FRASTRUCTURE RE	VENUE BONDS						
13034AL65	1,110,000.0000 CALIF	10/01/2025 FORNIA ST INFRA	\$1,043,566.50 STRUCTURE & TXB	\$989,960.00 L-REF-SER A	\$53,606.50	5.42	AAA	N/A	.0000	.00
13067WRC8	325,000.0000 CALIF	12/01/2025 FORNIA ST DEPT (\$303,829.50 OF WTR RESO TXBL	\$290,335.00 -REF-CENTRAL VA	\$13,494.50 LLEY PROJEC	4.65	AAA	AA1	.0000	.00
154070AD8	105,000.0000 CENT	02/01/2025 RAL MARIN POLI	\$101,418.45 CE AUTH CALIFORN	\$95,424.00 NIA REVENUE BON	\$5,994.45 DS	6.28	AAA	N/A	.0000	.00
20056XAA6	500,000.0000 COMN	08/01/2024 MERCE CA PENSN	\$493,675.00 OBLIG DTD 08/31/2	\$500,000.00 1 0.667 08/01/2024	(\$6,325.00)	(1.27)	AA-	N/A	.0000	.00
204713AN1	130,000.0000 COMF	08/01/2024 TON CALIFORNIA	\$129,369.50 A CMNTY REDEV AC	\$127,315.50 GY REVENUE BONI	\$2,054.00 OS	1.61	AA	A1	.0000	.00
21969AAC6	3,490,000.0000 CORO	05/01/2024 NA CALIFORNIA	\$3,490,000.00 PENSN OBLIG REVE	\$3,269,815.90 ENUE BONDS	\$220,184.10	6.73	AA+	N/A	.0000	.00
260888AC6	130,000.0000 DOW1	06/01/2025 NEY CALIFORNIA	\$123,462.30 PENSN OBLIG REVI	\$120,159.00 ENUE BONDS	\$3,303.30	2.75	AA	N/A	.0000	.00
420514AF8	130,000.0000 HAW	06/01/2024 ΓHORNE CA PENS	\$129,632.10 N OBLG TXBL	\$127,855.00	\$1,777.10	1.39	AA-	AA3	.0000	.00
446201AC9	1,000,000.0000 HUNT	06/15/2024 INGTON BEACH (\$994,000.00 CA PENSN OBLI TXE	\$991,490.00 BL	\$2,510.00	.25	AA+	N/A	.0000	.00
50962CBA1	1,190,000.0000 LAKE	09/01/2024 ELSINORE CA FA	\$1,170,174.60 .CS FING AUT TXBL	\$1,192,249.10 -REF	(\$22,074.50)	(1.85)	AA	N/A	.0000	.00
51203PAC6	415,000.0000 LAKE	06/01/2024 PORT CA PENSIO	\$413,323.40 N OBLIG TXBL	\$414,784.20	(\$1,460.80)	(.35)	AA	N/A	.0000	.00
54465AGQ9	125,000.0000 LOS A	09/01/2024 ANGELES CNTY CA	\$123,551.25 ALIFORNIA REDEV	\$122,512.50 REVENUE BONDS	\$1,038.75	.85	AA	AA2	.0000	.00
611581AQ2	110,000.0000 Mone	05/01/2025 ROVIA CALIFORN	\$107,333.60 IA PENSN OBLG RE	\$110,286.00 VENUE BONDS	(\$2,952.40)	(2.68)	AA+	N/A	.0000	.00
612414EC2	120,000.0000 MONT	04/01/2025 FEREY CALIFORN	\$115,836.00 IA REGL WST MGM	\$113,916.00 T POLLUTION REV	\$1,920.00 ENUE	1.69	AA+	N/A	.0000	.00
61741GAC4	130,000.0000	09/01/2024	\$127,998.00	\$128,954.80	(\$956.80)	(.74)	AA	N/A	.0000	.00

General ReportingFrom Month End 04/30/2024
05/01/2024 12:28:34 PM PDT

ACCOUNT: All Accounts Selected

Asset ID	Units	Maturity Date	Market Value	Fed Tax Cost	Gain/Loss Amount	<u>%</u>	S & P Rating	Moody`s Rating	Units in Transition	Encumbrd Units
	MORO	GAN HILL CA RED	EV AGY SUCCE TX	BL-REF						
69511AAR5	150,000.0000 PACIF	06/01/2024 FICA CA PENSN O	\$149,586.00 BLG TXBL-REF	\$155,250.00	(\$5,664.00)	(3.65)	AA+	N/A	.0000	.00
69671TEW5	100,000.0000 PALM	08/01/2024 IDALE CA ELEM S	\$99,344.00 SCH DIST SPLT TXBI	\$106,690.00 L-REF-CMNTY FAC	(\$7,346.00) S DIST #90-1	(6.89)	AA	A2	.0000	.00
70227RAV2	180,000.0000 PASA	05/01/2024 DENA CA PENSIO	\$180,000.00 N OBLIG TXBL-REF	\$186,658.20 -SER A	(\$6,658.20)	(3.57)	AAA	N/A	.0000	.00
738769AC2	675,000.0000 POWA	06/01/2025 AY CALIFORNIA F	\$645,779.25 ENSION OBLIG REV	\$638,077.50 ENUE BONDS	\$7,701.75	1.21	AAA	N/A	.0000	.00
752096AC1	255,000.0000 RANC	08/01/2024 CHO ADOBE FIRE	\$251,991.00 PROT DIST CA TXBI	\$254,701.65 L-CALPERS UAL PR	(\$2,710.65) EPAYMENT PR	(1.06)	AA	N/A	.0000	.00
75213EAZ7	200,000.0000 RANC	05/01/2024 CHO CUCAMONG	\$200,000.00 A CALIFORNIA PUBI	\$197,436.00 LIC REVENUE BON	\$2,564.00 DS	1.30	AA	N/A	.0000	.00
79730WBM1	470,000.0000 SAN I	09/01/2024 DIEGO CA REDEV	\$465,995.60 AGY SUCCESS TXB	\$503,092.70 L-REF-SUB-SER B	(\$37,097.10)	(7.37)	AA	N/A	.0000	.00
797330АН0	150,000.0000 SAN I	06/01/2024 DIEGO CA TOBAC	\$149,731.50 CO SETTLEMEN TX	\$160,470.00 BL-REF-SER A	(\$10,738.50)	(6.69)	A	N/A	.0000	.00
797400LC0	255,000.0000 SAN I	04/01/2025 DIEGO CNTY CAL	\$247,566.75 IFORNIA REGL TRA	\$241,961.85 NS REVENUE BONI	\$5,604.90 OS	2.32	AAA	N/A	.0000	.00
797400MQ8	105,000.0000 SAN I	04/01/2025 DIEGO CNTY CAL	\$100,899.75 IFORNIA REGL TRA	\$97,698.30 NS REVENUE BONI	\$3,201.45 OS	3.28	AAA	N/A	.0000	.00
797412DM2	200,000.0000 SAN I	05/01/2025 DIEGO CNTY CA V	\$191,356.00 VTR AUTH TXBL-GR	\$181,005.00 REEN BOND-REF-SE	\$10,351.00 ER A	5.72	AAA	AA2	.0000	.00
798712DE2	1,300,000.0000 SAN I	11/15/2024 LUIS OBISPO CNT	\$1,296,997.00 Y CALIFORNIA FINO	\$1,298,687.00 G REVENUE BONDS	(\$1,690.00)	(.13)	AA+	N/A	.0000	.00
80182AAC3	1,000,000.0000 SANT	06/01/2024 'A CRUZ CNTY CA	\$995,770.00 LIFORNIA PENSN R	\$938,770.00 EVENUE BONDS	\$57,000.00	6.07	AAA	N/A	.0000	.00
80182AAD1	365,000.0000 SANT	06/01/2025 A CRUZ CNTY CA	\$347,271.95 LIFORNIA PENSN R	\$331,514.90 EVENUE BONDS	\$15,757.05	4.75	AAA	N/A	.0000	.00
82707BDL0	4,545,000.0000	08/01/2024	\$4,487,460.30	\$4,543,863.75	(\$56,403.45)	(1.24)	AA	AA2	.0000	.00

General ReportingFrom Month End 04/30/2024
05/01/2024 12:28:34 PM PDT

ACCOUNT: All Accounts Selected

Asset ID	Units	Maturity Date	Market Value	Fed Tax Cost	Gain/Loss Amount	<u>%</u>	S & P Rating	Moody`s Rating	Units in Transition	Encumbrd Units
	SILICO	ON VLY CA CLE	AN WTR WSTWT TX	KBL-REF-SER A						
91412HGE7	16,610,000.0000 UNIV	05/15/2025 OF CALIFORNIA	\$15,881,153.20 A CA REVENUES TXI	\$15,481,682.70 BL-SER BG	\$399,470.50	2.58	AA	AA2	.0000	.00
923078CV9	175,000.0000 VENT	11/01/2025 URA CNTY CAL	\$165,068.75 IFORNIA PUBLIC FII	\$158,725.00 N FACILITIES REV	\$6,343.75 ENUE	4.00	AA+	AA1	.0000	.00
SUBTOTAL	82,550,000.0000		\$80,978,171.00	\$80,432,657.90	\$545,513.10	.68			.0000	.00
CORPORATE BONDS FOREIGN GOVERNMENT BONI 4581X0DK1	30,000,000.0000	03/14/2025 -AMERICAN DE	\$29,073,900.00 EVEL BK DTD 01/16/2	\$28,685,794.81 20 1.750 03/14/2025	\$388,105.19	1.35	AAA	AAA	.0000	.00
4581X0DV7	100,875,000.0000 INTER	04/20/2026 -AMERICAN DE	\$92,935,128.75 EVEL BK DTD 04/20/2	\$92,777,941.08 21 0.875 04/20/2026	\$157,187.67	.17	AAA	AAA	.0000	.00
459058EP4	5,793,000.0000 INTL I	07/29/2025 BK RECON & DE	\$5,597,254.53 EVELOP DTD 07/29/15	\$5,565,161.31 5 2.500 07/29/2025	\$32,093.22	.58	AAA	AAA	.0000	.00
45906M2X8	10,000,000.0000 INTL I	11/25/2024 BK RECON & DE	\$9,725,900.00 EVELOP DTD 11/30/21	\$10,000,000.00 1 1.000 11/25/2024	(\$274,100.00)	(2.74)	N/A	N/A	.0000	.00
45950KCX6	25,000,000.0000 INTL I	10/08/2026 FINANCE CORP	\$22,579,500.00 DTD 09/08/21 0.750 10	\$22,557,745.00 0/08/2026	\$21,755.00	.10	AAA	AAA	.0000	.00
45950VQD1	30,000,000.0000 INTL I	09/03/2024 FINANCE CORP	\$29,486,100.00 MED TERM NOTE	\$30,000,000.00	(\$513,900.00)	(1.71)	AAA	AAA	.0000	.00
FINANCIALS 91159HHX1	20,000,000.0000 US BA	07/30/2024 NCORP DTD 07/	\$19,843,400.00 229/19 2.400 07/30/202	\$21,178,800.00 4	(\$1,335,400.00)	(6.31)	A	A3	.0000	.00
92826CAD4	10,000,000.0000 VISA 1	12/14/2025 NC DTD 12/14/1	\$9,687,700.00 5 3.150 12/14/2025	\$9,756,850.00	(\$69,150.00)	(.71)	AA-	AA3	.0000	.00
CORPORATE BONDS 023135CN4	47,936,000.0000 AMAZ	12/01/2025 ON.COM INC D	\$47,506,014.08 FD 12/01/2022 4.600%	\$47,659,531.54 12/01/2025	(\$153,517.46)	(.32)	AA	A1	.0000	.00
17275RBP6	9,645,000.0000 CISCO	02/26/2026 SYSTEMS INC	\$9,593,399.25 DTD 02/26/2024 4.900	\$9,651,520.02 9% 02/26/2026	(\$58,120.77)	(.60)	AA-	A1	.0000	.00
24422EWF2	5,362,000.0000	06/06/2025	\$5,247,789.40	\$5,230,668.53	\$17,120.87	.33	A	A1	.0000	.00

General ReportingFrom Month End 04/30/2024
05/01/2024 12:28:34 PM PDT

ACCOUNT: All Accounts Selected

Asset ID	Units	Maturity Date	Market Value	Fed Tax Cost	Gain/Loss Amount	<u>%</u>	S & P Rating	Moody`s Rating	Units in Transition	Encumbrd Units
	JOHN	DEERE CAPITAL	CORP DTD 06/06/20	22 3.400% 06/06/202	25					
4581X0EE4	47,931,000.0000 INTER	07/01/2024 R-AMERICAN DE	\$47,750,300.13 V BANK DTD 07/01/2	\$47,376,913.78 2022 3.250% 07/01/20	\$373,386.35 024	.79	AAA	AAA	.0000	.00
4581X0EK0	71,125,000.0000 INTER	05/15/2026 R AMERICAN DE	\$70,272,211.25 V BANK DTD 07/06/2	\$70,943,865.23 023 4.500% 05/15/20	(\$671,653.98) 026	(.95)	AAA	AAA	.0000	.00
45950VRR9	10,000,000.0000 INTER	03/20/2026 RNATIONAL FIN	\$9,746,900.00 CORP 12/30/2022 4.03	\$9,878,970.00 80% 03/20/2026	(\$132,070.00)	(1.34)	AAA	AAA	.0000	.00
45950VSG2	25,000,000.0000 INTL	01/07/2026 FIN CORP MEDIU	\$25,002,250.00 JM TERM NOTE	\$24,867,000.00	\$135,250.00	.54	AAA	AAA	.0000	.00
45950VSN7	25,000,000.0000 INTL	05/28/2025 FINANCE CORP N	\$24,939,500.00 MEDIUM TERM NOT	\$25,000,000.00 E	(\$60,500.00)	(.24)	N/A	AAA	.0000	.00
45950VTA4	40,000,000.0000 INTL	07/10/2026 FINANCE CORP N	\$39,491,600.00 MEDIUM TERM NOT	\$39,775,680.00 E	(\$284,080.00)	(.71)	AAA	AAA	.0000	.00
69371RR81	1,000,000.0000 PACC	06/13/2024 AR FINANCIAL O	\$997,740.00 CORP MEDIUM TERN	\$984,250.00 4 NOTE	\$13,490.00	1.37	A+	A1	.0000	.00
931142EW9	10,000,000.0000 WALM	09/09/2025 MART INC DTD 0	\$9,830,200.00 9/09/2022 3.900% 09/0	\$9,775,110.00 09/2025	\$55,090.00	.56	AA	AA2	.0000	.00
931142FA6	5,000,000.0000 WALM	04/15/2026 MART INC DTD 0	\$4,905,350.00 4/18/2023 4.000% 04/1	\$4,899,500.00 5/2026	\$5,850.00	.12	AA	AA2	.0000	.00
INDUSTRIAL 023135AN6	8,233,000.0000 AMAZ	12/05/2024 ZON.COM INC DT	\$8,156,186.11 TD 12/05/14 3.800 12/0	\$8,133,858.21 5/2024	\$22,327.90	.27	AA	A1	.0000	.00
023135AZ9	30,000,000.0000 AMA2	08/22/2024 ZON.COM INC DT	\$29,747,100.00 TD 02/22/18 2.800 08/2	\$29,303,025.00 2/2024	\$444,075.00	1.52	AA	A1	.0000	.00
023135BW5	5,000,000.0000 AMA2	05/12/2024 ZON.COM INC DT	\$4,992,150.00 TD 05/12/21 0.450 05/1	\$4,800,300.00 2/2024	\$191,850.00	4.00	AA	A1	.0000	.00
023135BX3	20,000,000.0000 AMA2	05/12/2026 ZON.COM INC DT	\$18,398,200.00 TD 05/12/21 1.000 05/1	\$18,162,000.00 2/2026	\$236,200.00	1.30	AA	A1	.0000	.00
037833AS9	5,793,000.0000 APPLI	05/06/2024 E INC DTD 05/06/	\$5,791,841.40 14 3.450 05/06/2024	\$5,823,702.90	(\$31,861.50)	(.55)	AA+	AAA	.0000	.00

General ReportingFrom Month End 04/30/2024
05/01/2024 12:28:34 PM PDT

ACCOUNT: All Accounts Selected

Asset ID	Units	Maturity Date	Market Value	Fed Tax Cost	Gain/Loss Amount	<u>%</u>	S & P Rating	Moody`s Rating	Units in Transition	Encumbrd Units
037833BG4	6,850,000.0000 APPL	05/13/2025 E INC DTD 05/13/	\$6,702,382.50 15 3.200 05/13/2025	\$6,684,367.00	\$18,015.50	.27	AA+	AAA	.0000	.00
037833BY5	15,079,000.0000 APPL	02/23/2026 E INC DTD 02/23/	\$14,570,385.33 16 3.250 02/23/2026	\$14,496,347.44	\$74,037.89	.51	AA+	AAA	.0000	.00
037833CR9	5,000,000.0000 APPL	05/11/2027 E INC DTD 05/11/	\$4,740,950.00 17 3.200 05/11/2027	\$4,793,305.00	(\$52,355.00)	(1.09)	AA+	AAA	.0000	.00
037833DT4	29,711,000.0000 APPL	05/11/2025 E INC DTD 05/11/	\$28,447,094.06 20 1.125 05/11/2025	\$28,043,314.75	\$403,779.31	1.44	AA+	AAA	.0000	.00
037833EB2	20,669,000.0000 APPL	02/08/2026 E INC DTD 02/08/	\$19,107,663.74 21 0.700 02/08/2026	\$19,030,197.06	\$77,466.68	.41	AA+	AAA	.0000	.00
166756AP1	14,264,000.0000 CHEV	11/15/2024 RON USA INC D	\$14,148,746.88 TD 11/15/20 3.900 11/	\$14,098,637.45 /15/2024	\$50,109.43	.36	AA-	AA2	.0000	.00
166764BD1	19,895,000.0000 CHEV	11/17/2025 RON CORP DTD	\$19,326,798.80 11/17/15 3.326 11/17/	\$19,494,710.61 2025	(\$167,911.81)	(.86)	AA-	AA2	.0000	.00
166764BW9	12,500,000.0000 CHEV	05/11/2025 RON CORP DTD	\$12,022,625.00 05/11/20 1.554 05/11/	\$11,992,280.00 2025	\$30,345.00	.25	AA-	AA2	.0000	.00
17275RAW2	16,903,000.0000 CISCO	06/15/2025 O SYSTEMS INC 1	\$16,562,573.58 DTD 06/17/15 3.500 0	\$16,494,758.74 6/15/2025	\$67,814.84	.41	AA-	A1	.0000	.00
22160KAL9	7,999,000.0000 COST	05/18/2024 CO WHOLESALE	\$7,986,921.51 E CORP DTD 05/18/17	\$7,890,533.56 7 2.750 05/18/2024	\$96,387.95	1.22	A+	AA3	.0000	.00
24422ETT6	24,951,000.0000 JOHN	06/24/2024 DEERE CAPITAI	\$24,845,706.78 L CORP MED TERM	\$24,286,165.56 NOTE	\$559,541.22	2.30	A	A1	.0000	.00
24422EVQ9	1,000,000.0000 JOHN	06/07/2024 DEERE CAPITAI	\$994,950.00 L CORP MED TERM	\$955,250.00 NOTE	\$39,700.00	4.16	A	A1	.0000	.00
30231GBH4	24,916,000.0000 EXXC	03/19/2025 ON MOBIL CORPO	\$24,403,477.88 DRATION DTD 03/19	\$24,417,704.92 0/20 2.992 03/19/2025	(\$14,227.04)	(.06)	AA-	AA2	.0000	.00
478160BY9	5,000,000.0000 JOHN	03/01/2026 SON & JOHNSON	\$4,770,100.00 N DTD 03/01/16 2.450	\$4,730,450.00 03/01/2026	\$39,650.00	.84	AAA	AAA	.0000	.00
478160CJ1	5,000,000.0000	01/15/2025	\$4,908,250.00	\$4,841,600.00	\$66,650.00	1.38	AAA	AAA	.0000	.00

General ReportingFrom Month End 04/30/2024
05/01/2024 12:28:34 PM PDT

ACCOUNT: All Accounts Selected

Asset ID	Units	Maturity Date	Market Value	Fed Tax Cost	Gain/Loss Amount	<u>%</u>	S & P Rating	Moody`s Rating	Units in Transition	Encumbrd Units
	JOHN	SON & JOHNSON	N DTD 11/10/17 2.625	01/15/2025						
58933YAR6	14,000,000.0000 MERC	02/10/2025 CK & CO INC DTI	\$13,706,840.00 O 02/10/15 2.750 02/10	\$13,706,000.00 0/2025	\$840.00	.01	A+	A1	.0000	.00
594918BB9	10,000,000.0000 MICRO	02/12/2025 OSOFT CORP DT	\$9,794,700.00 D 02/12/15 2.700 02/1	\$9,801,000.00 2/2025	(\$6,300.00)	(.06)	AAA	AAA	.0000	.00
594918BJ2	9,970,000.0000 MICR	11/03/2025 OSOFT CORP DT	\$9,671,996.70 D 11/03/15 3.125 11/0	\$9,660,052.64 03/2025	\$11,944.06	.12	AAA	AAA	.0000	.00
594918BY9	10,000,000.0000 MICR	02/06/2027 OSOFT CORP DT	\$9,578,500.00 D 02/06/17 3.300 02/0	\$9,680,400.00 06/2027	(\$101,900.00)	(1.05)	AAA	AAA	.0000	.00
69371RQ25	1,500,000.0000 PACC	08/15/2024 AR FINANCIAL 0	\$1,485,195.00 CORP MED TERM N	\$1,451,160.00 OTE	\$34,035.00	2.35	A+	A1	.0000	.00
69371RR40	1,354,000.0000 PACC	08/09/2024 AR FINANCIAL 0	\$1,335,680.38 CORP MED TERM N	\$1,284,323.16 OTE	\$51,357.22	4.00	A+	A1	.0000	.00
713448EQ7	10,000,000.0000 PEPSI	03/19/2025 CO INC DTD 03/1	\$9,727,500.00 19/20 2.250 03/19/2025	\$9,735,860.00	(\$8,360.00)	(.09)	A+	A1	.0000	.00
931142ER0	20,000,000.0000 WALM	09/17/2026 MART INC DTD 0	\$18,230,800.00 09/17/21 1.050 09/17/2	\$18,036,740.00 026	\$194,060.00	1.08	AA	AA2	.0000	.00
PRIVATE PLACEMENT										
637639AG0	1,695,000.0000 NATIO	11/21/2024 ONAL SECS CLE	\$1,689,389.55 ARING CORP DTD 1	\$1,702,458.00 1/21/2022 5.050% 11	(\$13,068.45) /21/2024	(.77)	AA+	AAA	.0000	.00
SUBTOTAL	886,949,000.0000		\$860,056,842.59	\$860,095,803.30	(\$38,960.71)	.00			.0000	.00
CORPORATE STRIPPED/ZERO CO	OUPON									
CORPORATE BONDS 459052XM3	25,000,000.0000 INTL 1	05/30/2024 BK RECON & DE	\$24,890,000.00 EVELOP DTD 05/30/2	\$24,090,902.75 023 ZERO CPN 05/30	\$799,097.25 0/2024	3.32	N/A	N/A	.0000	.00
459516XM7	25,000,000.0000 INTER	05/30/2024 RNATIONAL FIN	\$24,890,000.00 CORP DTD 05/30/202	\$24,103,125.00 23 ZERO CPN 05/30/	\$786,875.00 2024	3.26	N/A	N/A	.0000	.00
459516XU9	15,000,000.0000 INTER	06/06/2024 RNATIONAL FIN	\$14,918,700.00 CORP DTD 06/06/202	\$14,448,750.00 23 ZERO CPN 06/06/	\$469,950.00 2024	3.25	N/A	N/A	.0000	.00
459516YR5	20,000,000.0000	06/27/2024	\$19,830,000.00	\$19,227,083.32	\$602,916.68	3.14	N/A	N/A	.0000	.00

General ReportingFrom Month End 04/30/2024
05/01/2024 12:28:34 PM PDT

ACCOUNT: All Accounts Selected

Asset ID	Units	Maturity Date	Market Value	Fed Tax Cost	Gain/Loss Amount	<u>%</u>	S & P Rating	Moody`s Rating	Units in Transition	Encumbrd Units
	INTE	RNATIONAL FIN	CORP DTD 06/27/20	23 ZERO CPN 06/27	/2024					
SUBTOTAL	85,000,000.0000		\$84,528,700.00	\$81,869,861.07	\$2,658,838.93	3.25			.0000	.00
POOLED FUNDS NON-PROPRIETARY CTF AND 0 932991433	25,000,000.0000	RUST	\$25,000,000.00	\$25,000,000.00	\$.00	.00			.0000	.00
SUBTOTAL	25,000,000.0000		\$25,000,000.00	\$25,000,000.00	\$.00	.00			.0000	.00
OTHER ASSETS OTHER MISCELLANEOUS MS6232818	55,000,000.0000 CA L	AIF STATE OF CA	\$55,000,000.00 ALIFORNIA INVEST	\$55,000,000.00 MENT FD	\$.00	.00			.0000	.00
SUBTOTAL	55,000,000.0000		\$55,000,000.00	\$55,000,000.00	\$.00	.00			.0000	.00
MARKETABLE CD PAYS PD INCO CORPORATE BONDS 22536WFL5	15,000,000.0000	12/05/2024 DIT INDL ET COM	\$14,984,700.00 IL CERTIFICATE OF	\$15,002,124.51 DEPOSIT	(\$17,424.51)	(.12)	N/A	N/A	.0000	.00
SUBTOTAL	15,000,000.0000		\$14,984,700.00	\$15,002,124.51	(\$17,424.51)	(.12)			.0000	.00
TIME DEP & MARKETABLE CDS CORPORATE BONDS 05252WUX9	30,000,000.0000 AUST	06/24/2024 RALIA & NEW Z	\$30,009,900.00 EALAND BANKING	\$30,009,996.00 GRP CERTIFICAT	(\$96.00) E OF DEPOSIT	.00	N/A	N/A	.0000	.00
05252WUY7	25,000,000.0000 AUST	07/08/2024 RALIA & NEW Z	\$25,011,250.00 EALAND BANKING	\$25,008,618.00 GRP CERTIFICAT	\$2,632.00 E OF DEPOSIT	.01	N/A	N/A	.0000	.00
05252WUZ4	25,000,000.0000 ANZ	06/26/2024 GROUP HOLDING	\$25,009,250.00 GS LTD CERTIFICAT	\$25,008,200.00 TE OF DEPOSIT	\$1,050.00	.00	N/A	N/A	.0000	.00
05252WVB6	50,000,000.0000 AUST	07/05/2024 & NZ BANKING	\$50,020,500.00 GRP CERTIFICATE	\$50,012,965.00 OF DEPOSIT	\$7,535.00	.02	N/A	N/A	.0000	.00
05252WVP5	50,000,000.0000 AUST	12/18/2024 TRALIA & NEW Z	\$49,945,500.00 EALAND BANK GR	\$50,013,564.50 P LTD CERTIFICAT	(\$68,064.50) TE OF DEPOSIT	(.14)	N/A	N/A	.0000	.00
05252WVR1	25,000,000.0000 AUST	12/19/2024 TRALIA & NEW Z	\$24,990,250.00 EALAND CERTIFIC	\$25,008,472.14 ATE OF DEPOSIT	(\$18,222.14)	(.07)	N/A	N/A	.0000	.00

General ReportingFrom Month End 04/30/2024
05/01/2024 12:28:34 PM PDT

ACCOUNT: All Accounts Selected

Asset ID	Units	Maturity Date	Market Value	Fed Tax Cost	Gain/Loss Amount	<u>%</u>	S & P Rating	Moody`s Rating	Units in Transition	Encumbrd Units
05252WVS9	25,000,000.0000 AUST	01/30/2025 RALIA & NEW Z	\$25,002,750.00 EALAND CERTIFICA	\$25,007,856.45 ATE OF DEPOSIT	(\$5,106.45)	(.02)	N/A	N/A	.0000	.00
05252WVU4	25,000,000.0000 ANZ	12/27/2024 GROUP HOLDIN	\$24,993,250.00 GS BANK CERTIFICA	\$25,008,697.50 ATE OF DEPOSIT	(\$15,447.50)	(.06)	N/A	N/A	.0000	.00
06367DFJ9	25,000,000.0000 BANE	07/30/2024 K MONTREAL CE	\$25,003,000.00 ERTIFICATE OF DEP	\$25,004,803.00 OSIT	(\$1,803.00)	(.01)	N/A	N/A	.0000	.00
06367DGA7	25,000,000.0000 BANK	12/19/2024 K OF MONTREAL	\$24,940,750.00 CERTIFICATE OF D	\$25,009,455.00 DEPOSIT	(\$68,705.00)	(.27)	N/A	N/A	.0000	.00
06367DG25	25,000,000.0000 BANE	09/19/2024 K MONTREAL CE	\$24,985,000.00 ERTIFICATE OF DEP	\$25,009,335.00 OSIT	(\$24,335.00)	(.10)	N/A	N/A	.0000	.00
06367DG66	25,000,000.0000 BANE	09/19/2024 K MONTREAL CE	\$24,987,000.00 ERTIFICATE OF DEP	\$25,009,300.00 OSIT	(\$22,300.00)	(.09)	N/A	N/A	.0000	.00
06367DG90	25,000,000.0000 BANE	09/20/2024 K OF MONTREAL	\$24,980,250.00 CERTIFICATE OF D	\$25,007,162.50 DEPOSIT	(\$26,912.50)	(.11)	N/A	N/A	.0000	.00
06367DHZ1	25,000,000.0000 BANE	02/27/2025 K MONTREAL CE	\$24,972,750.00 ERTIFICATE OF DEP	\$25,006,450.00 OSIT	(\$33,700.00)	(.13)	N/A	N/A	.0000	.00
06367DJF3	25,000,000.0000 BANE	01/15/2025 K MONTREAL CE	\$24,998,250.00 ERTIFICATE OF DEP	\$25,003,627.50 OSIT	(\$5,377.50)	(.02)	N/A	N/A	.0000	.00
06418NAL6	25,000,000.0000 BANE	12/30/2024 K NOVA SCOTIA	\$24,976,250.00 CERTIFICATE OF D	\$25,003,605.00 EPOSIT	(\$27,355.00)	(.11)	N/A	N/A	.0000	.00
06418NAR3	25,000,000.0000 BANE	12/18/2024 K NOVA SCOTIA	\$24,980,000.00 CERTIFICATE OF D	\$25,003,386.50 EPOSIT	(\$23,386.50)	(.09)	N/A	N/A	.0000	.00
22536WFE1	25,000,000.0000 CRED	10/15/2024 DIT INDUSTRIEL	\$24,978,750.00 ET COMMERCIAL C	\$25,000,000.00 ERTIFICATE OF DE	(\$21,250.00) EPOSIT	(.09)	N/A	N/A	.0000	.00
22536WFT8	25,000,000.0000 CRED	10/30/2024 DIT INDL ET COM	\$24,981,000.00 IL CERTIFICATE OF	\$25,004,280.00 DEPOSIT	(\$23,280.00)	(.09)	N/A	N/A	.0000	.00
23344N7B6	25,000,000.0000 DNB	07/26/2024 BANK CERTIFIC	\$24,991,250.00 ATE OF DEPOSIT	\$25,005,160.00	(\$13,910.00)	(.06)	N/A	N/A	.0000	.00
23344N7K6	25,000,000.0000	06/28/2024	\$24,994,250.00	\$25,002,050.00	(\$7,800.00)	(.03)	N/A	N/A	.0000	.00

General ReportingFrom Month End 04/30/2024
05/01/2024 12:28:34 PM PDT

ACCOUNT: All Accounts Selected

Asset ID	Units	Maturity Date	Market Value	Fed Tax Cost	Gain/Loss Amount	<u>%</u>	S & P Rating	Moody`s Rating	Units in Transition	Encumbrd Units
	DNB I	BANK CERTIFIC	ATE OF DEPOSIT							
23345HAA6	25,000,000.0000 DNB	08/15/2024 BK ASA CERTIFI	\$24,986,250.00 CATE OF DEPOSIT	\$25,005,345.00	(\$19,095.00)	(.08)	N/A	N/A	.0000	.00
23345HAD0	25,000,000.0000 DNB	10/04/2024 BANK CERTIFIC	\$24,958,500.00 ATE OF DEPOSIT	\$25,004,952.50	(\$46,452.50)	(.19)	N/A	N/A	.0000	.00
23345HAS7	25,000,000.0000 DNB	10/07/2024 BANK ASA CERT	\$24,985,250.00 FIFICATE OF DEPOSI	\$25,005,970.00	(\$20,720.00)	(.08)	N/A	N/A	.0000	.00
23345HAU2	25,000,000.0000 DNB	10/21/2024 BANK CERTIFIC	\$24,977,000.00 ATE OF DEPOSIT	\$25,004,655.00	(\$27,655.00)	(.11)	N/A	N/A	.0000	.00
23345HAV0	25,000,000.0000 DNB	10/17/2024 BANK CERTIFIC	\$24,977,000.00 ATE OF DEPOSIT	\$25,003,050.00	(\$26,050.00)	(.10)	N/A	N/A	.0000	.00
23345HBT4	25,000,000.0000 DNB	10/29/2024 BANK ASA CERT	\$24,985,500.00 FIFICATE OF DEPOS	\$25,001,368.44	(\$15,868.44)	(.06)	N/A	N/A	.0000	.00
23345HCA4	25,000,000.0000 DNB	12/27/2024 BANK CERTIFIC	\$24,981,500.00 ATE OF DEPOSIT	\$25,003,463.66	(\$21,963.66)	(.09)	N/A	N/A	.0000	.00
65558U4L3	25,000,000.0000 NORI	07/12/2024 DEA BANK CERT	\$25,004,250.00 TIFICATE OF DEPOSI	\$25,004,820.00 T	(\$570.00)	.00	N/A	N/A	.0000	.00
65558U4Y5	25,000,000.0000 NORI	07/30/2024 DEA BANK ABP (\$24,998,750.00 CERTIFICATE OF DE	\$25,004,785.00 POSIT	(\$6,035.00)	(.02)	N/A	N/A	.0000	.00
78015JA72	10,000,000.0000 ROYA	09/20/2024 AL BANK CDA CI	\$10,013,400.00 ERTIFICATE OF DEP	\$10,000,000.00 OSIT	\$13,400.00	.13	N/A	N/A	.0000	.00
78015JBX4	25,000,000.0000 ROYA	06/27/2024 AL BANK OF CAN	\$25,011,750.00 NADA CERTIFICATE	\$25,000,000.00 OF DEPOSIT	\$11,750.00	.05	N/A	N/A	.0000	.00
78015JLT2	25,000,000.0000 ROYA	09/27/2024 AL BK CDA CERT	\$24,991,000.00 FIFICATE OF DEPOSI	\$25,000,000.00	(\$9,000.00)	(.04)	N/A	N/A	.0000	.00
78015JM38	25,000,000.0000 ROYA	09/30/2024 AL BANK CDA CI	\$24,992,750.00 ERTIFICATE OF DEP	\$25,000,000.00 OSIT	(\$7,250.00)	(.03)	N/A	N/A	.0000	.00
87019WSQ9	25,000,000.0000 SWEI	09/13/2024 DBANK SPARBAI	\$24,984,000.00 NKEN CERTIFICATE	\$25,001,827.50 OF DEPOSIT	(\$17,827.50)	(.07)	N/A	N/A	.0000	.00
87019WTY1	25,000,000.0000	11/25/2024	\$24,967,750.00	\$25,003,721.25	(\$35,971.25)	(.14)	N/A	N/A	.0000	.00

General ReportingFrom Month End 04/30/2024
05/01/2024 12:28:34 PM PDT

ACCOUNT: All Accounts Selected

Asset ID	Units	Maturity Date	Market Value	Fed Tax Cost	Gain/Loss Amount	<u>%</u>	S & P Rating	Moody`s Rating	Units in Transition	Encumbrd Units
	SWED	BANK SPARBAN	NKEN CERTIFICAT	TE OF DEPOSIT						
87019WUL7	25,000,000.0000 SWED	11/06/2024 BANK SPARBAN	\$24,966,750.00 NKEN SVENGE AB	\$25,000,000.00 SINSTL CERTIFICAT	(\$33,250.00) E OF DEPOSIT	(.13)	N/A	N/A	.0000	.00
87019WUP8	25,000,000.0000 SWED	10/31/2024 BANK SPARBAN	\$24,977,500.00 NKEN SVENGE AB	\$25,001,550.00 CERTIFICATE OF DI	(\$24,050.00) EPOSIT	(.10)	N/A	N/A	.0000	.00
87019WUQ6	25,000,000.0000 SWED	07/30/2024 BANK SPARBAN	\$24,996,500.00 NKEN SVENGE CE	\$25,000,000.00 RTIFICATE OF DEPO	(\$3,500.00) SIT	(.01)	N/A	N/A	.0000	.00
87019WUT0	25,000,000.0000 SWED	11/27/2024 BANK SPARBAN	\$24,969,250.00 NKEN SVENGE CE	\$25,001,680.00 RTIFICATE OF DEPO	(\$32,430.00) SIT	(.13)	N/A	N/A	.0000	.00
87019WUW3	25,000,000.0000 SWED	07/29/2024 BANK SPARBAN	\$24,997,500.00 NKEN SVENGE CE	\$25,000,858.77 RTIFICATE OF DEPO	(\$3,358.77) SIT	(.01)	N/A	N/A	.0000	.00
87019WUZ6	25,000,000.0000 SWED	08/30/2024 BANK SPARBAN	\$24,991,750.00 NKEN SVENGE CE	\$25,001,058.65 RTIFICATE OF DEPO	(\$9,308.65) SIT	(.04)	N/A	N/A	.0000	.00
87019WVN2	25,000,000.0000 SWED	12/27/2024 BANK SPARBAN	\$24,980,750.00 NKEN SVENGE BA	\$25,003,423.75 NK CERTIFICATE OF	(\$22,673.75) F DEPOSIT	(.09)	N/A	N/A	.0000	.00
89115BCM0	25,000,000.0000 TORO	07/25/2024 NTO DOMINION	\$25,017,000.00 BANK CERTIFICA	\$25,008,000.00 ATE OF DEPOSIT	\$9,000.00	.04	N/A	N/A	.0000	.00
89115BEV8	25,000,000.0000 TORO	07/30/2024 NTO DOMINION	\$25,015,000.00 BANK CERTIFICA	\$25,007,744.75 ATE OF DEPOSIT	\$7,255.25	.03	N/A	N/A	.0000	.00
89115BK90	10,000,000.0000 TORO	08/13/2024 NTO DOMINION	\$10,004,900.00 BANK CERTIFICA	\$10,002,112.00 ATE OF DEPOSIT	\$2,788.00	.03	N/A	N/A	.0000	.00
89115B3D0	10,000,000.0000 TORO	06/05/2024 NTO DOMINION	\$10,003,300.00 BANK CERTIFICA	\$10,002,186.00 ATE OF DEPOSIT	\$1,114.00	.01	N/A	N/A	.0000	.00
96130AVK1	50,000,000.0000 WEST	09/09/2024 PAC BANKING 0	\$49,999,500.00 CORP CERTIFICAT	\$50,000,000.00 E OF DEPOSIT	(\$500.00)	.00	N/A	N/A	.0000	.00
SUBTOTAL	1,235,000,000.0000		\$1,234,485,500.00	\$1,235,219,556.36	(\$734,056.36)	(.06)			.0000	.00
PRIVATE PLACEMENTS PRIVATE PLACEMENTS 637639AB1	27,793,000.0000 NATIO	04/23/2025 DNAL SECS CLE	\$26,775,776.20 ARING 144A PRIV	\$26,521,121.39 PLCMT 1.500 04/23/20	\$254,654.81)25	.96	AA+	AAA	.0000	.00

General ReportingFrom Month End 04/30/2024
05/01/2024 12:28:34 PM PDT

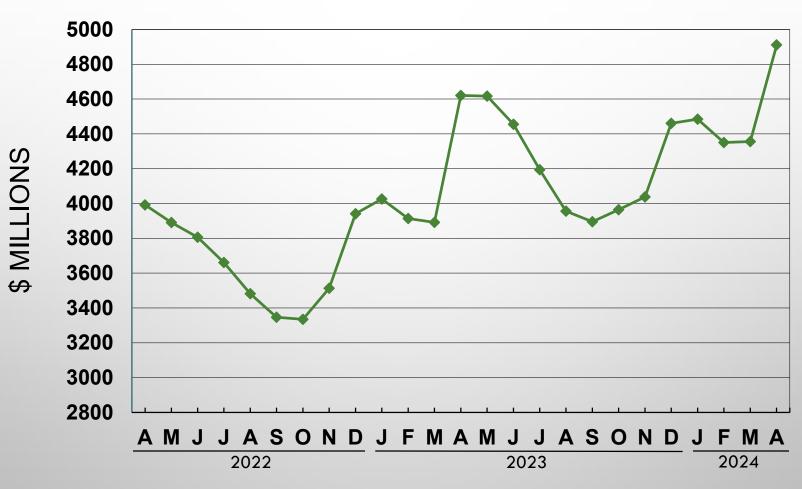
ACCOUNT: All Accounts Selected

Asset ID	Units	Maturity Date	Market Value	Fed Tax Cost	Gain/Loss Amount	<u>%</u>	S & P Rating	Moody`s Rating	Units in Transition	Encumbrd Units
SUBTOTAL	27,793,000.0000		\$26,775,776.20	\$26,521,121.39	\$254,654.81	.96			.0000	.00
ACCOUNT 11435100 TOTAL	4,905,758,000.0000		\$4,825,193,280.21	\$4,814,658,624.08	\$10,534,656.13	.22			.0000	.00
GRAND TOTAL	4,905,758,000.0000		\$4,825,193,280.21	\$4,814,658,624.08	\$10,534,656.13	.22			.0000	.00

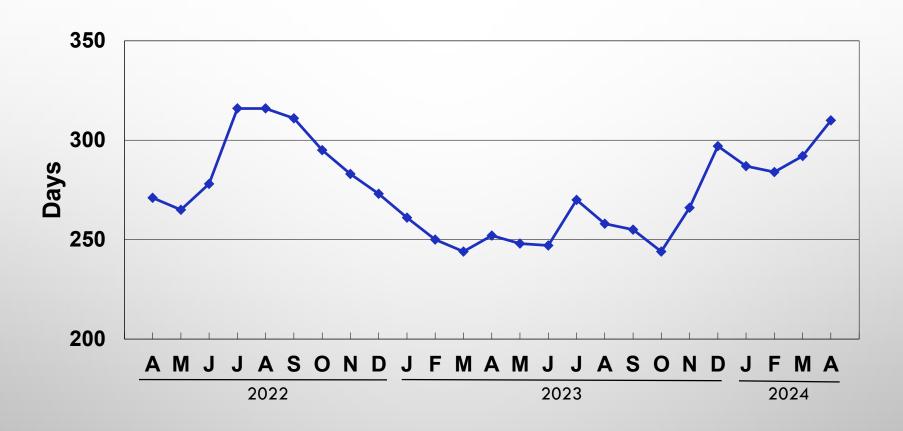
MONTHLY TRANSACTIONS REPORT - APRIL 2024

Transaction Date	Purchase/ Sale		Par Amount	Security Type	Security Name	Maturity Date	Yield
04/01/24	Purchase	\$	25,000,000.00	YCD	CREDIT INDUST ET COMM NY	10/30/24	5.360
04/03/24	Purchase	φ \$	24,916,000.00	MTN	EXXON MOBIL CORP	03/19/25	5.150
04/03/24	Purchase	φ	10,000,000.00	MTN	PEPSICO INC	03/19/25	5.100
04/04/24	Purchase	φ	25,000,000.00	YCD	BANK OF NOVA SCOTIA HOUSTON	12/30/24	5.340
04/08/24	Purchase	\$	5,000,000.00	MTN	APPLE INC	05/11/27	4.650
04/08/24	Purchase	\$	10,000,000.00	MTN	MICROSOFT CORP	02/06/27	4.515
04/08/24	Purchase	\$	25,000,000.00	YCD	BANK OF MONTREAL CHICAGO	02/27/25	5.370
04/08/24	Purchase	\$	25,000,000.00	GA	FNMA DISCOUNT NOTE	09/27/24	5.250
04/09/24	Purchase	\$	20,000,000.00	CP	METLIFE SHORT TERM FUND	08/29/24	5.340
04/09/24	Purchase	\$	50,000,000.00	YCD	AUST & NZ BANKING GRP NY	12/18/24	5.150
04/09/24	Purchase	\$	25,000,000.00	YCD	DNB NOR BANK ASA NY	10/29/24	5.350
04/09/24	Purchase	\$	25,000,000.00	TREASURY	US TREASURY NOTE	02/15/27	4.550
04/09/24	Purchase	\$	25,000,000.00	YCD	BANK OF NOVA SCOTIA HOUSTON	12/18/24	5.350
04/10/24	Purchase	\$	25,000,000.00	TREASURY	US TREASURY NOTE	09/15/26	4.830
04/10/24	Purchase	\$	25,000,000.00	TREASURY	US TREASURY NOTE	02/15/27	4.760
04/10/24	Purchase	\$	25,000,000.00	YCD	AUST & NZ BANKING GRP NY	12/19/24	5.250
04/10/24	Purchase	\$	25,000,000.00	YCD	AUST & NZ BANKING GRP NY	01/30/25	5.250
04/11/24	Purchase	\$	25,000,000.00	GA	FFCB	03/26/27	4.810
04/11/24	Purchase	\$	30,000,000.00	GA	FHLB	12/26/24	5.242
04/11/24	Purchase	\$	25,000,000.00	YCD	AUST & NZ BANKING GRP NY	12/27/24	5.250
04/12/24	Purchase	\$	10,000,000.00	MTN	MICROSOFT CORP	02/12/25	5.166
04/12/24	Purchase	\$	16,693,000.00	MTN	NATL SECS CLEARING CORP	04/23/25	5.230
04/12/24	Purchase	\$	10,000,000.00	MTN	CHEVRON CORP	05/11/25	5.152
04/12/24	Purchase	\$	40,000,000.00	SUPRANATIONAL	INTL FINANCE CORP	07/10/26	4.890
04/12/24	Purchase	\$	25,000,000.00	YCD	DNB NOR BANK ASA NY	12/27/24	5.360
04/15/24	Purchase	\$	25,000,000.00	TREASURY	US TREASURY NOTE	04/15/26	4.860
04/15/24	Purchase	\$	25,000,000.00	TREASURY	US TREASURY NOTE	04/15/27	4.690
04/15/24	Purchase	\$	25,000,000.00	TREASURY	US TREASURY NOTE	04/15/26	4.950
04/15/24	Purchase	\$	25,000,000.00	YCD	SWEDBANK NEW YORK	12/27/24	5.410
04/18/24	Purchase	\$	25,000,000.00	YCD	BANK OF MONTREAL CHICAGO	01/15/25	5.480
04/24/24	Purchase	\$	25,000,000.00	CP	COCA COLA CO	01/02/25	5.225
04/29/24	Purchase	\$	25,000,000.00	GA	FHLB	01/07/25	5.262
04/29/24	Purchase	\$	25,000,000.00	CP	TOYOTA MOTOR CREDIT CORP	01/09/25	5.485

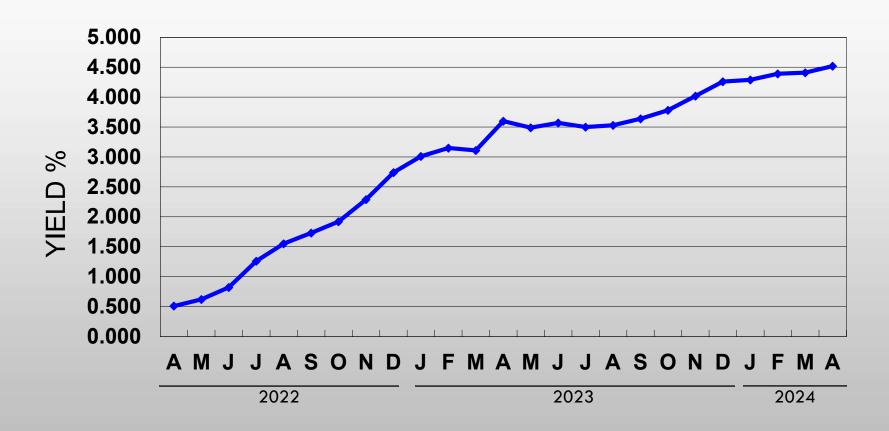
PORTFOLIO AVERAGE MONTHLY BALANCE



AVERAGE MATURITY

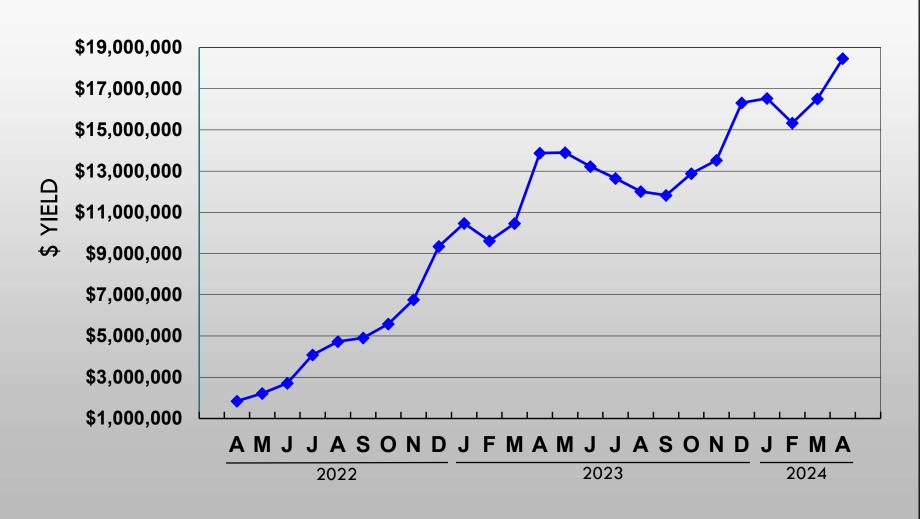


ROLLING 2-YEAR % YIELD

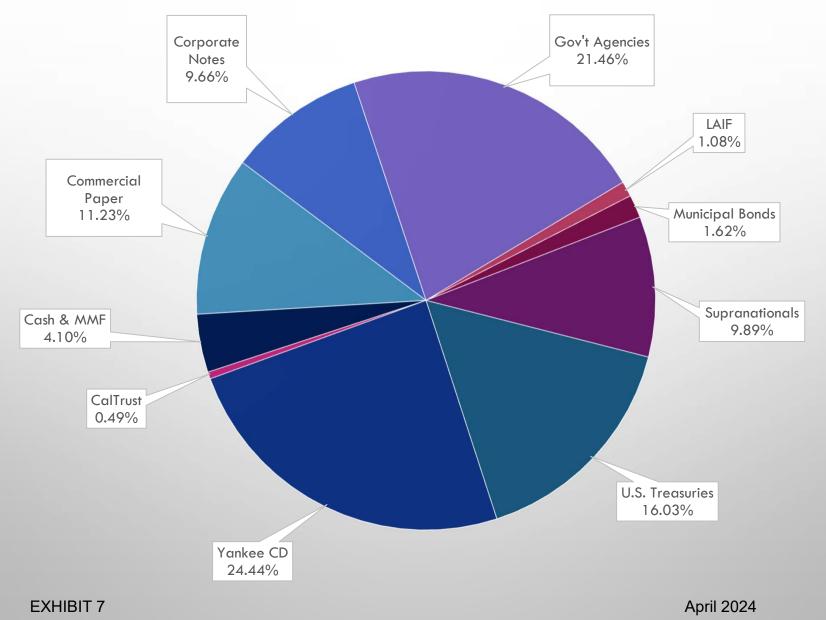


The Ventura County annualized percentage yield is net of the administrative fee.

ROLLING 2-YEAR \$ YIELD







PORTFOLIO HOLDINGS BY S&P CREDIT RATINGS

