

TREASURER-TAX COLLECTOR VENTURA COUNTY

SUE HORGAN TREASURER-TAX COLLECTOR

Marilou Tan
Assistant Treasurer-Tax Collector

September 10, 2024

Ventura County Board of Supervisors 800 South Victoria Avenue Ventura, CA 93009

SUBJECT: Receive and File Report of Investments for the Month Ending June 30,

2024; and Fiscal Year Summary and Review of the Investment Program.

RECOMMENDATION: Receive and File

FISCAL/MANDATES IMPACT: None

STRATEGIC PLAN PRIORITY: The item presented in this Board letter supports making responsible and efficient use of public funds and promotes economic stability and growth during a changing economy.

DISCUSSION:

Part I: This part of the report covers the one-month period ending June 30, 2024

Economic Update

	Key Economic Da	ıta	100
	6/30/2024	5/31/2024	6/30/2023
Effective Fed Funds Rate	5.33%	5.33%	5.08%
Unemployment Rate	4.1%	4.0%	3.6%
Consumer Price Index	3.0%	3.3%	3.0%
Core Consumer Price Index	3.3%	3.4%	4.8%

Recent economic data suggests positive but slower growth this year fueled by consumer spending. A moderating labor market poses potential headwinds to future economic growth. Inflationary trends are subsiding, but core levels remain above the Federal Reserve's target. As expected at the July meeting, the Federal Open Market Committee voted to leave the federal funds rate unchanged at the target range of 5.25%-5.50%.

Investment Pool Activity

Portfolio At a Glan	ce		
	6/30/2024	5/31/2024	6/30/2023
Portfolio Average Balance	\$4.67 billion	\$4.86 billion	\$4.45 billion
Weighted Average Maturity	304 days	298 days	247 days
Effective Duration	0.733	0.712	0.463
Monthly Earnings	\$17,746,344	\$19,043,402	\$13,222,999
FY Annual Earnings	\$183 million	N/A	\$107 million
FY Annual Earnings % Change from Prior Year	71%	N/A	613%
Effective Rate of Return Net of Administrative Fees	4.57%	4.56%	3.57%

The **earnings** for June were \$17,746,344, a \$1.3 million decrease from May due to the smaller portfolio balance. The June **effective Rate of Return**, net of administrative fees, was 4.57%, an increase from the 4.56% earned in May.

The portfolio balances shift in a cyclical pattern. They will continue to decline until November, when the first installment of secured property taxes will begin to be collected. If the current portfolio investments are all held to maturity, the portfolio's gross **approximate yield to maturity** would be 4.54%.

The **weighted average days to maturity** increased slightly to 304 days, and the interest-rate sensitivity measure of **effective duration** also increased slightly to 0.733. Both numbers comfortably meet expectations for LGIP programs like ours.

The portfolio has been managed with the objectives of safety, liquidity, and earning a competitive return, as outlined in the Statement of Investment Policy and as required by California Government Code 53601 and 53635, and continues to comply with the policy and all related statutes governing the management of public funds. The pool maintains its rating of AAAf/S1+ by Standard & Poor's, the highest rating given by that rating organization. The Ventura County Investment Pool complies with Government Code Section 53646, which requires meeting its expenditure requirements for the next six months.

Part II: 2024 Fiscal Year Summary and Review of the Investment Program

For the 2023-24 fiscal year ended June 30, 2024, the program focused on safety and liquidity within a backdrop of tight financial conditions designed to slow the economy down to tame inflation. The County Pool was managed carefully and prudently as we navigated:

- Persistent though waning inflation impacting consumers at all levels. The Consumer Price Index year-over-year growth has been on a downward trajectory, though price growth has been steadily strong. The index began the fiscal year at 3.0% before peaking at 3.7%, ending at the same 3.0% level. Consumers have been struggling with higher costs associated with shelter, energy, food, and borrowing costs.
- A strong labor market that is now waning. Job openings, as measured by the US Bureau of Labor Statistics' Job Openings and Labor Turnover Survey (JOLTS), indicated job openings totaling as many as 9.125 million jobs available at the beginning of the fiscal year. That measure has moderated to 8.184 million at fiscal year-end. The unemployment rate increased from 3.6% to 4.1% for the year. The beginning of the year was favorable for job seekers as businesses attempted to ramp up hiring to keep up with strong demand. Still, wage inflation and higher financing costs have caused employers to decrease hiring over the year.
- Heightened capital market volatility due to geopolitical uncertainty related to the Israel-Gaza conflict and the continuing war in Ukraine. The conflicts impacted oil prices as they continue to weigh on global fiscal budgets against a backdrop of slowing global growth.

The Investment Work Group continues to track two significant statistics of note for the fiscal year: earnings growth and portfolio size. The earnings from the portfolio grew from \$107 million in fiscal year 2023 to \$183 million in fiscal year 2024, an increase of \$76 million, or 71%. The average daily portfolio balance grew from \$4.5 billion in June 2023 to \$4.7 billion in June 2024, achieving a high point of \$5.2 billion in April. The pool's primary focus during the year was to continue to increase safety and liquidity by:

- Increasing diversification by limiting issuer concentrations. While the County's investment policy allows up to 10% on non-governmental issuers, the pool has been moving towards limiting exposure to any single issuer. Currently, only governmental issuers such as U.S. Treasury securities, federal agency obligations, and AAA-rated supranational issuers comprise more than 5% of the portfolio. Smaller allocations to individual issuers allow the portfolio to add more names and spread the risk out over increased issuers in the portfolio.
- Continuing to maintain significant positions in governmental securities, particularly U.S.
 Treasury obligations. Currently, the portfolio retains 17% in U.S. Treasuries.

- Government-sponsored enterprises comprise another 21%. Governmental securities are generally considered safer and more liquid by most investors, and our team has been working to increase these so that in the unlikely event of a financial crisis, the portfolio has enough liquid funds to meet cash needs.
- Continuing to look for opportunities to extend maturities in the portfolio in light of an expectation for lower future interest rates available for investment. The Federal Reserve has been expected to lower the overnight borrowing rate between banks to keep the economy from a contraction and combat the persistent inversion of the U.S. Treasury yield curve (where shorter maturity securities offer higher yields than longer maturity investments). This activity by the Fed would provide lower-yielding investments for the portfolio in the future. A more extended duration position with longer maturity investments would temporarily protect the portfolio's income. Duration increases are contemplated only after ensuring the portfolio has enough funds maturing to provide liquidity to investors.
- Carefully analyzing cash flow patterns to more efficiently manage liquidity and to improve future cash generation. Our team continually anticipates cash needs while maintaining cash available for unexpected cash withdrawals from the portfolio.

The County's investment program continues to comply with the requirements of state statutes that govern the investment of public funds. The program focuses on risk management, is prudently managed, and is well-positioned to provide competitive returns while maintaining safety and liquidity.

This letter has been reviewed and approved as to form by the County Executive Office, the Auditor Controller's Office, and County Counsel. Please contact me at 805-654-3771 if you have any questions or require further information regarding this item.

Sincerely,

Sue Horgan

Treasurer-Tax Collector

Exhibit 1 - Portfolio Summary - June 2024

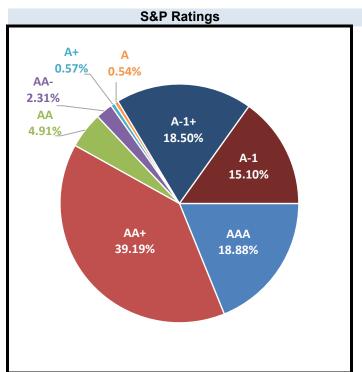
Exhibit 2 - Monthly Transactions Report - June 2024

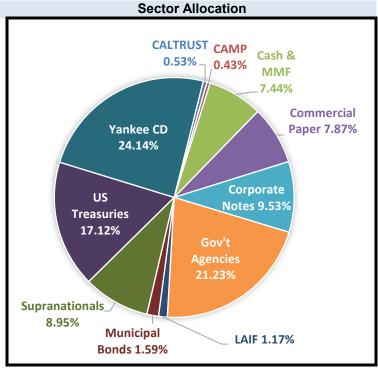
Exhibit 3 - Portfolio Holdings - June 2024

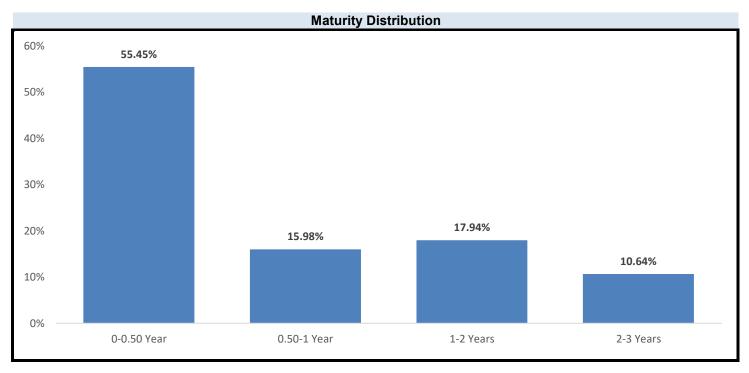
Ventura County Portfolio Summary as of June 30, 2024

Portfolio Characteristics

Average Daily Balance Yield to Maturity	\$4,672,130,890 4.54%	Earnings - FY 2024 Earnings - FY 2023	\$183 million \$107 million
Average Days to Maturity	304	Earnings This Period	\$17,746,344
Effective Duration	0.733	Net Effective Rate of Return	4.57%









Ventura County Investment Pool Purchases Report Sorted by Purchase Date - Investment Number

June 1, 2024 - June 30, 2024

CUSIP	Investment #	Fund	Sec. Type Issuer	Original Par Value	Purchase Date Payment Periods	Principal Purchased	Accrued Interest Rate at at Purchase Purchase	Maturity Date	YTM	Ending Book Value
3133ERGT2	14256	POOL	FAC FFCB	30,000,000.00	06/11/2024 12/11 - 06/11	29,975,017.20	4.500	06/11/2027	4.530	29,975,479.84
912797JR9	14257	POOL	ATD TBILL	25,000,000.00	06/24/2024 01/23 - At Maturity	24,284,083.25	4.840	01/23/2025	5.048	24,307,611.03
CAMP POOL	14258	POOL	LA1 CAMP	20,000,000.00	06/24/2024 07/01 - Monthly	20,000,000.00	5.430		5.430	20,000,000.00
3133ERJS1	14259	POOL	FAC FFCB	25,000,000.00	06/25/2024 07/07 - 01/07	25,000,000.00	4.560	01/07/2027	4.561	25,000,000.00
			Total Purchases	100,000,000.00		99,259,100.45	0.00			99,283,090.87

General Reporting From Month End With Pricing 06/30/2024 07/16/2024 12:16:30 PM PDT

ACCOUNT: All Accounts Selected

* = Trade or Other Activity Pending

Asset ID	Units	Maturity Date	Market Value	Fed Tax Cost	Gain/Loss Amount	0/0	S & P Rating	Moody`s Rating	Units in Transition	Encumbrd Units
ACCOUNT: 11435100 COUNTY	OF VENTURA				·=					
NET CASH NET CASH										
	.0000 U.S. D	OOLLARS	\$.00	\$.00	\$.00	.00			.0000	.00
SUBTOTAL	.0000		\$.00	\$.00	\$.00	.00			.0000	.00
US TREASURY BILLS US TREASURY BILLS										9
912 7 97 JR 9	25,000,000.0000 UNIT	01/23/2025 ED STATES TREA	\$24,298,250.00 SURY BILLS DTD 0	\$24,284,083.25 1/25/2024 DUE 01/23	\$14,166.75 3/2025	.06	N/A	N/A	.0000	.00
SUBTOTAL	25,000,000.0000		\$24,298,250.00	\$24,284,083.25	\$14,166.75	.06			.0000	.00
COMMERCIAL PAPER DISCOUNT CORPORATE BONDS										
13607EGW3	25,000,000.0000 CANA	07/30/2024 DIAN IMPERIAL	\$24,892,750.00 HLDGS DISCOUNT	\$24,105,944.50 COMMERCIAL PA	\$786,805.50 PER	3.26			.0000	.00
13607EHW2	50,000,000.0000 CANA	08/30/2024 DIAN IMPERIAL	\$49,553,500.00 HLDGS INC DISCO	\$48,063,998.25 UNT COMMERCIAI	\$1,489,501.75 PAPER	3.10			.0000	.00
13607ЕН69	25,000,000.0000 CANA	08/06/2024 DIAN IMPERIAL	\$24,866,250.00 HLDGS DISCOUNT	\$24,115,750.00 COMMERCIAL PAI	\$750,500.00 PER	3.11			.0000	.00
13607EH85	25,000,000.0000 CANA	08/08/2024 DIAN IMPERIAL	\$24,858,750.00 HLDGS INC DISCOU	\$24,116,332.50 UNT COMMERCIAI	\$742,417.50 PAPER	3.08			.0000	.00
19121AN23	25,000,000.0000 COCA	01/02/2025 COLA CO DISCO	\$24,310,000.00 OUNT COMMERCIAL	\$24,114,500.00 L PAPER	\$195,500.00	.81			.0000	.00
59157TGW7	15,000,000.0000 METL	07/30/2024 IFE SHORT TERN	\$14,935,650.00 4 FDG LLC DISCOU	\$14,711,800.05 NT COMMERCIAL I	\$223,849.95 PAPER	1.52			.0000	.00
59157THV8	20,000,000.0000 METL	08/29/2024 IFE SHORT TERN	\$19,824,400.00 I FDG LLC DISCOU	\$19,587,411.11 NT COMMERCIAL I	\$236,988.89 PAPER	1.21			.0000	.00
62479LGV1	25,000,000.0000 MUFG	07/29/2024 BBK LTD NY BRI	\$24,896,250.00 I DISCOUNT COMM	\$24,082,000.00 ERCIAL PAPER	\$814,250.00	3.38			.0000	.00
62479LHG3	20,000,000.0000 MUFG	08/16/2024 BK LTD DISCOU	\$19,863,000.00 INT COMMERCIAL 1	\$19,184,032.00 PAPER	\$678,968.00	3.54			.0000	.00

Page 1

^{*}Although this report is for the month ended June 30, 2024, it reports securities as of Friday, June 28, 2024, the last business day of the month. On page four, security custp 9128286Z8 matured on Sunday, June 30, 2024. Our custodian, Principal Custody Solutions, reported cusip 9128286Z8 as a pending transaction.

General ReportingFrom Month End With Pricing 06/30/2024 07/16/2024 12:16:30 PM PDT

Asset ID	Units	Maturity Date	Market Value	Fed Tax Cost	Gain/Loss Amount	<u>%</u>	S & P Rating	Moody's Rating	Units in Transition	Encumbrd Units
63763PG11	40,000,000.0000 NATIO	07/01/2024 NAL SECS CLE	\$40,000,000.00 ARING DISCOUNT	\$38,590,133.33 COMMERCIAL PAPI	\$1,409,866.67 ER	3.65			.0000	.00
8923A0LR2	50,000 000.0000 TOYO	11/25/2024 ΓA CR DE PUER	\$48,903,500.00 TO RICO INC DISCO	\$48,125,847.22 DUNT COMMERCIA	\$777,652.78 L PAPER	1.62			.0000	.00
89233GG34	25,000.000.0000 TOYO	07/03/2024 ГА MTR CR COI	\$24,992,750.00 RP DISCOUNT COM	\$24,482,291.67 MERCIAL PAPER	\$510,458.33	2.09			.0000	.00
89233GN93	25,000.000.0000 TOYO	01/09/2025 FA MTR CR COI	\$24,284,000.00 RP DISCOUNT COM	\$24,965,000.00 MERCIAL PAPER	\$219,000.00	.91			.0000	.00
SUBTOTAL	370,000,000.0000		\$366,180,800.00	\$357,345,040.63	\$8,835,759.37	2.47			.0000	.00
GOVERNMENT AGENCY DISCOU	NT									
FNMA 313588H57	25,000,000.0000 FEDER	09/27/2024 AL NATIONAL	\$24,671,500.00 MORTGAGE ASSN	\$24,398,000.00 DTD 10/03/2023 ZEF	\$273,500.00 O CPN 09/27/2024	1.12	N/A	N/A	.0000	.00
OTHER GOVERNMENT/AGENC 313312T83	25 000 000 0000	12/19/2024 LAL FARM CREI	\$24,388,000.00 DIT BANK DTD 12/1	\$23,865,659.72 9/2023 ZERO CPN 12	\$522,340.28 2/19/2024	2.19	N/A	N/A	.0000	.00
SUBTOTAL	50,000,000.0000		\$49,059,500.00	\$48,263,659.72	\$795,840.28	1.65			.0000	.00
US TREASURY NOTES AND BOND	S									
US TREASURY BILLS 91282CGV7	50,000,000.0000 UNITE	04/15/2026 D STATES TRE	\$49,105,500.00 ASURY NOTES DTI	\$48,912,508.50 0 04/15/2023 3.750% (\$192,991.50 04/15/2026	.39	N/A	AAA	.0000	.00
91282CHB0	25,000,000.0000 UNITE	05/15/2026 ED STATES TRE.	\$24,490,250.00 ASURY NOTES DTI	\$24,386,785.00 0 05/15/2023 3.625% (\$103,465.00 05/15/2026	.42	N/A	AAA	.0000	.00
91282CHH7	25,00C,000.0000 UNITE	06/15/2026 ED STATES TRE.	\$24,713,000.00 ASURY NOTES DTI	\$24,991,180.00 0 06/15/2023 4.125%	(\$278,180.00) 06/15/2026	(1.11)	N/A	AAA	.0000	.00
91282CHM6	10,00C,000.0000 UNITE	07/15/2026 ED STATES TRE	\$9,957,000.00 ASURY NOTES DTI	\$10,077,390.00 0 07/15/2023 4.500%	(\$120,390.00) 07/15/2026	(1.19)	N/A	AAA	.0000	.00
91282CHY0	40,000,000.0000 UNITE	09/15/2026 ED STATES TRE	\$39,946,800.00 ASURY NOTES DTI	\$39,902,200.00 0 09/15/2023 4.625%	\$44,600.00 09/15/2026	.11	N/A	AAA	.0000	.00
91282CJK8	10,000,000.0000	11/15/2026	\$9,995,300.00	\$9,987,500.00	\$7,800.00	.08	N/A	AAA	.0000	.00

General ReportingFrom Month End With Pricing 06/30/2024 07/16/2024 12:16:30 PM PDT

Asset ID	Units	Maturity Date	Market Value	Fed Tax Cost	Gain/Loss Amount	<u>%</u>	S & P Rating	Moody`s Rating	Units in Transition	Encumbrd Units
	UNITI	ED STATES TREA	ASURY NOTES DTD	11/15/2023 4.625% 1	1/15/2026					
91282CKE0	40,000,000.0000 UNITI	03/15/2027 ED STATES TREA	\$39,679,600.00 ASURY NOTES DTD (\$39,841,796.88 03/15/2024 4.250% 0	(\$162,196.88) 3/15/2027	(.41)	N/A	AAA	.0000	.00
91282CKJ9	25,000,000.0000 UNITI	04/15/2027 ED STATES TREA	\$24,963,000.00 ASURY NOTES DTD (\$24,868,501.25 04/15/2024 4.500% 0	\$94,498.75 4/15/2027	.38	N/A	AAA	.0000	.00
US GOVERNMENT NOTES & BO		0.4/20/2006		#22.052.522.06	0000 460 04	1.55	27/4		2000	0.0
91282CBW0	25,000,000.0000 US TR	04/30/2026 EASURY NOTE	\$23,252,000.00 DTD 04/30/21 0.750 04	\$22,852,539.06 1/30/2026	\$399,460.94	1.75	N/A	AAA	.0000	.00
91282CCJ8	20,000,000.0000 US TR	06/30/2026 EASURY NOTE	\$18,553,200.00 DTD 06/30/21 0.875 06	\$18,397,873.60 6/30/2026	\$155,326.40	.84	N/A	AAA	.0000	.00
91282CDK4	75,000,000.0000 US TR	11/30/2026 EASURY NOTE	\$69,267,000.00 DTD 11/30/21 1.250 11	\$68,489,800.75 1/30/2026	\$777,199.25	1.13	N/A	AAA	.0000	.00
91282CDN8	50,000,000.0000 US TR	12/15/2024 EASURY NOTE	\$49,037,500.00 DTD 12/15/21 1.000 12	\$48,172,149.00 2/15/2024	\$865,351.00	1.80	N/A	AAA	.0000	.00
91282CDZ1	10,000,000.0000 US TR	02/15/2025 EASURY NOTE	\$9,766,100.00 DTD 02/15/22 1.5 02/1	\$9,486,345.00 5/2025	\$279,755.00	2.95	N/A	AAA	.0000	.00
91282CED9	20,000,000.0000 UNITI	03/15/2025 ED STATES TREA	\$19,516,600.00 ASURY NOTES DTD (\$19,030,612.20 03/15/2022 1.750% 0	\$485,987.80 3/15/2025	2.55	N/A	AAA	.0000	.00
91282CEH0	40,000,000.0000 UNITI	04/15/2025 ED STATES TREA	\$39,210,400.00 ASURY NOTES DTD (\$38,655,991.50 04/15/2022 2.625% 0	\$554,408.50 4/15/2025	1.43	N/A	AAA	.0000	.00
91282CEQ0	60,000,000.0000 UNITI	05/15/2025 ED STATES TREA	\$58,759,200.00 ASURY NOTES DTD (\$58,109,191.60 05/15/2022 2.750% 0	\$650,008.40 5/15/2025	1.12	N/A	AAA	.0000	.00
91282CEU1	10,000,000.0000 UNITI	06/15/2025 ED STATES TREA	\$9,788,200.00 ASURY NOTES DTD	\$9,680,085.00 06/15/2022 2.875% 0	\$108,115.00 6/15/2025	1.12	N/A	AAA	.0000	.00
91282CEY3	25,000,000.0000 UNITI	07/15/2025 ED STATES TREA	\$24,474,750.00 ASURY NOTES DTD (\$24,096,439.50 07/15/2022 3.000% 0	\$378,310.50 7/15/2025	1.57	N/A	AAA	.0000	.00
91282CFK2	10,000,000.0000 UNITE	09/15/2025 ED STATES TREA	\$9,819,900.00 ASURY NOTES DTD (\$9,717,851.90 09/15/2022 3.500% 0	\$102,048.10 9/15/2025	1.05	N/A	AAA	.0000	.00
91282CFN6	25,000,000.0000 UNITI	09/30/2024 ED STATES TREA	\$24,931,250.00 ASURY NOTES DTD (\$25,052,734.38 09/30/2022 4.250% 0	(\$121,484.38) 9/30/2024	(.48)	N/A	AAA	.0000	.00

General Reporting From Month End With Pricing 06/30/2024 07/16/2024 12:16:30 PM PDT

ACCOUNT: All Accounts Selected

Asset ID	Units	Maturity Date	Market Value	Fed Tax Cost	Gain/Loss Amount	<u>%</u>	S & P Rating	Moody`s Rating	Units in Transition	Encumbrd Units
91282CGA3	25,000,000.0000 UNITE	12/15/2025 D STATES TREA	\$24,677,750.00 SURY NOTES DTD	\$24,707,107.50 12/15/2022 4.000% 1	(\$29,357.50) 2/15/2025	(.12)	N/A	AAA	.0000	.00
91282CGE5	40,000,000.0000 UNITE	01/15/2026 D STATES TREA	\$39,398,400.00 SURY NOTES DTD	\$39,514,228.00 01/15/2023 3.875% 0	(\$115,828.00) 01/15/2026	(.29)	N/A	AAA	.0000	.00
91282CGR6	10,000,000.0000 UNITE	03/15/2026 D STATES TREA	\$9,965,200.00 SURY NOTES DTD	\$9,954,585.60 03/15/2023 4.625% 0	\$10,614.40 03/15/2026	.11	N/A	AAA	.0000	.00
912828V98	50,000,000.0000 US TRI	02/15/2027 EASURY NOTE I	\$47,138,500.00 OTD 02/15/17 2.250 (\$46,823,545.00 02/15/2027	\$314,955.00	.67	N/A	AAA	.0000	.00
9128282A7	10,000,000.0000 US TRI	08/15/2026 EASURY NOTE I	\$9,357,800.00 OTD 08/15/16 1.500 (\$9,204,687.50 08/15/2026	\$153,112.50	1.66	N/A	AAA	.0000	.00
9128284M9	25,000,000.0000 US TRI	04/30/2025 EASURY NOTE I	\$24,530,500.00 OTD 04/30/18 2.875 (\$24,395,786.25 04/30/2025	\$134,713.75	.55	N/A	AAA	.0000	.00
9128285C0	25,000,000.0000 US TRI	09/30/2025 EASURY NOTE 1	\$24,390,750.00 OTD 09/30/18 3.000 (\$24,364,795.50 09/30/2025	\$25,954.50	.11	N/A	AAA	.0000	.00
*9128286Z8	25,000,000,0000	06/30/2024	\$25,000,000.00 OTD 07/01/19 1.750 (\$2 <mark>4,132,783.7</mark> 5	\$867,216.25	3.59	N/A	AAA	.0000	.00
SUBTOTAL	805,000,000.0000		\$783,685,450.00	\$777,806,994.22	\$5,878,455.78	.76			.0000	.00
GOVERNMENT AGENCY										
FHLMC 3134GXA61	500,000.0000 FEDER	12/30/2024 AL HOME LOA	\$496,880.00 N MORTGAGE COR	\$500,000.00 P MEDIUM TERM N	(\$3,120.00) NOTE	(.62)	AA+	AAA	.0000	.00
3134GXE26	20,000,000.0000 FEDER	09/12/2025 AL HOME LOA	\$19,691,800.00 N MORTGAGE COR	\$20,000,000.00 P MEDIUM TERM N	(\$308,200.00) NOTE	(1.54)	AA+	AAA	.0000	.00
3134GXE42	20,000,000.0000 FEDER	07/07/2025 AL HOME LOA	\$19,718,000.00 N MORTGAGE COR	\$20,000,000.00 P MEDIUM TERM N	(\$282,000.00) NOTE	(1.41)	AA+	AAA	.0000	.00
3134GXF58	20,000,000.0000 FEDER	07/11/2024 AL HOME LOA	\$19,988,000.00 N MORTGAGE COR	\$20,000,000.00 P MEDIUM TERM N	(\$12,000.00) NOTE	(.06)	AA+	AAA	.0000	.00
3134GXQ64	20.000.000.0000	08/08/2025	\$19,774,800.00	\$20,000,000.00 P MEDIUM TERM N	(\$225,200.00)	(1.13)	AA+	AAA	.0000	.00
3134GXRG1	20,000,000.0000	05/12/2025	\$19,639,000.00	\$19,829,000.00	(\$190,000.00)	(.96)	AA+	AAA	.0000	.00

Page 4

General ReportingFrom Month End With Pricing 06/30/2024 07/16/2024 12:16:30 PM PDT

Asset ID	Units	Maturity Date	Market Value	Fed Tax Cost	Gain/Loss Amount	%	S & P Rating	Moody's Rating	Units in Transition	Encumbrd Units	
FEDERAL HOME LOAN MORTGAGE CORP MEDIUM TERM NOTE											
3134GXS47	5,000,000.0000 FEDER	08/28/2025 AL HOME LOAN	\$4,954,050.00 MORTGAGE CORF	\$5,000,000.00 DTD 08/31/2022 4.2	(\$45,950.00) 00% 08/28/2025	(.92)	AA+	AAA	.0000	.00	
3134GXZA5	2,375,000.0000 FEDER	06/30/2025 AL HOME LOAN	\$2,339,398.75 MORTGAGE CORF	\$2,375,000.00 MEDIUM TERM NO	(\$35,601.25) OTE	(1.50)	AA+	AAA	.0000	.00	
3134GX2C7	10,000,000.0000 FEDER	09/29/2025 AL HOME LOAN	\$9,925,700.00 MORTGAGE CORF	\$10,000,000.00 MEDIUM TERM NO	(\$74,300.00) OTE	(.74)	AA+	AAA	.0000	.00	
3134GX5M2	4,250,000.0000 FEDER	07/25/2024 AL HOME LOAN	\$4,248,512.50 MORTGAGE CORF	\$4,250,000.00 MEDIUM TERM NO	OTE (\$1,487.50)	(.04)	AA+	AAA	.0000	.00	
3134GX6T6	5,000,000.0000 FEDER	10/25/2024 AL HOME LOAN	\$4,990,000.00 MORTGAGE CORF	\$5,000,000.00 MEDIUM TERM NO	(\$10,000.00) OTE	(.20)	AA+	AAA	.0000	.00	
3134GX6U3	5,000,000.0000 FEDER	10/17/2024 AL HOME LOAN	\$4,991,100.00 MORTGAGE CORF	\$5,000,000.00 MEDIUM TERM NO	OTE (\$8,900.00)	(.18)	AA+	AAA	.0000	.00	
3134GY4B5	5,000,000.0000 FEDER	08/26/2024 AL HOME LOAN	\$4,994,850.00 MORTGAGE CORF	\$5,000,000.00 MEDIUM TERM NO	OTE (\$5,150.00)	(.10)	AA+	AAA	.0000	.00	
3134GY7F3	10,000,000.0000 FEDER	09/27/2024 AL HOME LOAN	\$9,988,500.00 MORTGAGE CORF	\$10,000,000.00 MEDIUM TERM NO	(\$11,500.00) DTE	(.12)	AA+	AAA	.0000	.00	
FNMA 3135G03U5	10,391,000.0000 FED NA	04/22/2025 ATL MTG ASSN I	\$10,019,625.66 DTD 04/24/20 0.625 0	\$9,706,077.24 4/22/2025	\$313,548.42	3.23	AA+	AAA	.0000	.00	
3135G06G3	20,000,000.0000 FED NA	11/07/2025 ATL MTG ASSN I	\$18,845,000.00 DTD 11/12/20 0.500 1	\$18,700,000.00 1/07/2025	\$145,000.00	.78	AA+	AAA	.0000	.00	
3135G06V0	5,000,000.0000 FEDER	08/28/2025 AL NATIONAL N	\$4,950,650.00 IORTGAGE ASSN D	\$4,923,750.00 OTD 08/30/2022 4.125	\$26,900.00 % 08/28/2025	.55	AA+	AAA	.0000	.00	
OTHER GOVERNMENT/AGENCY 3130AMHH8	7,105,000.0000	08/01/2024 OME LN BK DTD	\$7,074,164.30 06/01/21 0.410 08/01	\$7,105,000.00 /2024	(\$30,835.70)	(.43)	AA+	AAA	.0000	.00	
3130AMPY2	10,000,000.0000 FED HO	08/14/2024 DME LN BK DTD	\$9,939,700.00 06/21/21 0.510 08/14	\$10,000,000.00 /2024	(\$60,300.00)	(.60)	AA+	AAA	.0000	.00	
3130AMP55	20,000,000.0000	08/08/2024	\$19,895,600.00	\$20,000,000.00	(\$104,400.00)	(.52)	AA+	AAA	.0000	.00	

General Reporting From Month End With Pricing 06/30/2024 07/16/2024 12:16:30 PM PDT

ACCOUNT: All Accounts Selected

Asset ID	Units	Maturity Date	Market Value	Fed Tax Cost	Gain/Loss Amount	<u>%</u>	S & P Rating	Moody's Rating	Units in Transition	Encumbrd Units
 8	FED H	OME LN BK DTD	06/15/21 0.505 08/0	8/2024						
3130AMXL1	10,000,000.0000 FED He	07/15/2024 OME LN BK DTD	\$9,979,700.00 07/15/21 0.500 07/1	\$10,000,000.00 5/2024	(\$20,300.00)	(.20)	AA+	AAA	.0000	.00
3130AM3L4	10,000,000.0000 FED He	07/05/2024 OME LN BK DTD	\$9,994,600.00 05/12/21 0.500 07/0	\$10,000,000.00 5/2024	(\$5,400.00)	(.05)	AA+	AAA	.0000	.00
3130ANGW4	14,685,000.0000 FEDER	11/15/2024 AL HOME LOAN	\$14,402,313.75 BANK DTD 08/16/2	\$13,442,913.33 2021 0.500% 11/15/2	\$959,400.42 024	7.14	AA+	AAA	.0000	.00
3130ANPS3	20,000,000.0000 FED He	10/25/2024 OME LN BK DTD	\$19,690,800.00 09/01/21 0.575 10/2	\$20,000,000.00 5/2024	(\$309,200.00)	(1.55)	AA+	AAA	.0000	.00
3130ANQF0	20,000,000.0000 FED H	10/30/2024 OME LN BK SER	\$19,681,600.00 0000	\$20,000,000.00	(\$318,400.00)	(1.59)	AA+	AAA	.0000	.00
3130ANS84	20,000,000.0000 FED He	11/01/2024 OME LN BK DTD	\$19,667,200.00 09/08/21 0.550 11/0	\$20,000,000.00 1/2024	(\$332,800.00)	(1.66)	AA+	AAA	.0000	.00
3130ANUE8	25,000,000.0000 FED He	11/08/2024 OME LN BK DTD	\$24,560,500.00 09/16/21 0.550 11/0	\$25,000,000.00 8/2024	(\$439,500.00)	(1.76)	AA+	AAA	0000	.00
3130ANV49	20,000,000.0000 FED H	11/15/2024 OME LN BK DTD	\$19,633,400.00 09/22/21 0.615 11/1	\$20,000,000.00 5/2024	(\$366,600.00)	(1.83)	AA+	AAA	.0000	.00
3130ANV56	20,00 0 ,000.0000 FED H	11/15/2024 OME LN BK DTD	\$19,634,200.00 09/22/21 0.625 11/1	\$20,000,000.00 5/2024	(\$365,800.00)	(1.83)	AA+	AAA	.0000	.00
3130AN2S8	20,00 0 ,000.0000 FED H	09/03/2024 OME LN BK DTD	\$19,828,000.00 07/12/21 0.570 09/0	\$20,000,000.00 3/2024	(\$172,000.00)	(.86)	AA+	AAA	.0000	.00
3130AN3M0	25,00 0 ,000.0000 FED H	09/06/2024 OME LN BK DTD	\$24,775,750.00 07/14/21 0.580 09/0	\$25,000,000.00 6/2024	(\$224,250.00)	(.90)	AA+	AAA	.0000	.00
3130AN3N8	15,00 0 ,000.0000 FED H	09/11/2024 OME LN BK DTD	\$14,857,500.00 07/20/21 0.600 09/1	\$15,000,000.00 1/2024	(\$142,500.00)	(.95)	AA+	AAA	.0000	.00
3130APAN5	25,00 0 ,000.0000 FED H	12/13/2024 OME LN BK DTD	\$24,449,500.00 10/21/21 0.610 12/1	\$25,000,000.00 3/2024	(\$550,500.00)	(2.20)	AA+	AAA	.0000	.00
3130APNN1	20,000,000.0000 FED H	11/01/2024 OME LN BK DTD	\$19,680,000.00 0 11/01/21 0.900 11/0	\$20,000,000.00 1/2024	(\$320,000.00)	(1.60)	AA+	AAA	.0000	.00
3130APQ81	5,000,000.0000	11/08/2024	\$4,917,400.00	\$5,000,000.00	(\$82,600.00)	(1.65)	AA+	AAA	.0000	.00

General ReportingFrom Month End With Pricing 06/30/2024 07/16/2024 12:16:30 PM PDT

Asset ID	Units	Maturity Date	Market Value	Fed Tax Cost	Gain/Loss Amount	<u>%</u>	S & P Rating	Moody`s Rating	Units in Transition	Encumbrd Units
	FED H	OME LN BK DTD	11/08/21 1.000 11/08	/2024						
3130ASHB8	10,000,000.0000 FEDER	06/30/2025 RAL HOME LOAN	\$9,869,100.00 BANK DTD 06/30/2	\$10,000,000.00 022 4.000% 06/30/20	(\$130,900.00) 25	(1.31)	AA+	AAA	.0000	.00
3130ASYL7	240,000.0000 FEDER	08/28/2024 RAL HOME LOAN	\$239,256.00 I BANK DTD 08/30/2	\$235,800.00 022 3.750% 08/28/20	\$3,456.00 24	1.47	AA+	AAA	.0000	.00
3130AS7E3	1,000,000.0000 FEDER	12/16/2024 RAL HOME LOAN	\$989,220.00 I BANK DTD 06/16/2	\$965,488.00 2022 3.250% 12/16/20	\$23,732.00 24	2.46	AA+	AAA	.0000	.00
3130ATMF1	3,530,000.0000 FEDER	10/28/2024 RAL HOME LOAN	\$3,522,163.40 BANK DTD 10/28/2	\$3,530,000.00 022 5.050% 10/28/20	(\$7,836.60) 24	(.22)	AA+	AAA	.0000	.00
3130ATTN7	10,000,000.0000 FEDER	10/17/2024 RAL HOME LOAN	\$9,976,500.00 BANK DTD 11/02/2	\$10,000,000.00 .022 5.000% 10/17/20	(\$23,500.00) 24	(.24)	AA+	AAA	.0000	.00
3130ATT31	33,840,000.0000 FEDER	10/03/2024 RAL HOME LOAN	\$33,755,061.60 BANK DTD 10/28/2	\$33,966,561.60 .022 4.500% 10/03/20	(\$211,500.00) 24	(.62)	AA+	AAA	.0000	.00
3130AXU63	10,000,000.0000 FEDER	11/17/2026 RAL HOME LOAN	\$9,990,000.00 BANK DTD 11/17/2	\$9,982,300.00 023 4.625% 11/17/20	\$7,700.00 26	.08	AA+	AAA	.0000	.00
3130B0VF3	30,000,000.0000 FEDER	12/26/2024 RAL HOME LOAN	\$29,983,500.00 BANK DTD 04/11/2	\$30,000,000.00 .024 5.230% 12/26/24	(\$16,500.00)	(.06)	N/A	N/A	.0000	.00
3130B1BB2	15,000,000.0000 FEDER	01/10/2025 RAL HOME LOAN	\$14,996,700.00 BANK DTD 05/02/2	\$15,000,000.00 .024 5.290% 01/10/20	(\$3,300.00) 25	(.02)	N/A	N/A	.0000	.00
3130B17E1	25,000,000.0000 FEDER	01/07/2025 RAL HOME LOAN	\$24,989,250.00 BANK DTD 04/29/2	\$25,000,000.00 .024 5.250% 01/07/20	(\$10,750.00) 25	(.04)	N/A	N/A	.0000	.00
3133ЕРВН7	35,000,000.0000 FEDER	02/21/2025 RAL FARM CRED	\$34,868,050.00 IT BANK DTD 02/21	\$35,245,760.00 /2023 4.750% 02/21/2	(\$377,710.00) 025	(1.07)	AA+	AAA	.0000	.00
3133EPCW3	15,000,000.0000 FEDER	03/10/2025 RAL FARM CRED	\$14,974,350.00 IT BANK DTD 03/10	\$15,207,750.00 /2023 5.000% 03/10/2	(\$233,400.00) 025	(1.53)	AA+	AAA	.0000	.00
3133EPDW2	25,000,000.0000 FEDER	03/21/2025 RAL FARM CRED	\$24,800,000.00 IT BANK DTD 03/21	\$24,991,950.00 /2023 4.125% 03/21/2	(\$191,950.00) 025	(.77)	AA+	AAA	.0000	.00
3133EPK79	10,000,000.0000 FEDER	12/07/2026 RAL FARM CRED	\$9,925,800.00 IT BANK DTD 12/07	\$9,993,200.00 /2023 4.375% 12/07/2	(\$67,400.00) 026	(.67)	AA+	AAA	.0000	.00
3133EPMU6	10,000,000.0000	06/15/2026	\$9,896,700.00	\$9,985,200.00	(\$88,500.00)	(.89)	AA+	AAA	.0000	.00

General Reporting From Month End With Pricing 06/30/2024 07/16/2024 12:16:30 PM PDT

ACCOUNT: All Accounts Selected

Asset ID	Units	Maturity Date	Market Value	Fed Tax Cost	Gain/Loss Amount	%	S & P Rating	Moody`s Rating	Units in Transition	Encumbrd Units
 -	FEDER	AL FARM CRED	OIT BANK DTD 06/1	5/2023 4.250% 06/15/	2026					
3133EPNB7	25,000,000.0000 FEDER	06/20/2025 AL FARM CRED	\$24,869,000.00 DIT BANK DTD 06/20	\$24,826,813.83 0/2023 4.625% 06/20/	\$42,186.17 2025	.17	AA+	AAA	.0000	.00
3133EP2L8	15,000,000.0000 FEDER	02/07/2025 AL FARM CRED	\$14,963,700.00 DIT BANK DTD 02/0	\$14,975,910.00 7/2024 4.875% 02/07/	(\$12,210.00) 2025	(80.)	AA+	AAA	.0000	.00
3133EP4K8	25,000,000.0000 FEDER	03/05/2026 AL FARM CRED	\$24,911,500.00 DIT BANK DTD 03/0	\$24,989,200.00 5/2024 4.625% 03/05/	(\$77,700.00) 2026	(.31)	AA+	AAA	.0000	.00
3133EP4U6	15,000,000.0000 FEDER	03/08/2027 AL FARM CRED	\$14,919,900.00 OIT BANK DTD 03/0	\$14,955,630.00 8/2024 4.375% 03/08/	(\$35,730.00) 2027	(.24)	AA+	AAA	.0000	.00
3133EP5K7	15,000,000.0000 FEDER	03/13/2026 AL FARM CRED	\$14,915,250.00 DIT BANK DTD 03/1	\$14,971,900.50 3/2024 4.500% 03/13/	(\$56,650.50) 2026	(.38)	AA+	AAA	.0000	.00
3133EP6K6	50,000,000.0000 FEDER	03/26/2027 AL FARM CRED	\$49,886,000.00 DIT BANK DTD 03/2	\$49,779,650.00 6/2024 4.500% 03/26/	\$106,350.00 2027	.21	AA+	AAA	.0000	.00
3133ERCP4	25,00-),000.0000 FEDER	04/24/2026 AL FARM CRED	\$25,011,750.00 DIT BANK DTD 04/2	\$24,932,231.75 4/2024 4.875% 04/24/	\$79,518.25 2026	.32	AA+	AAA	.0000	.00
3133ERGT2	30,000,000.0000 FEDER	06/11/2027 AL FARM CRED	\$29,937,000.00 DIT BANK DTD 06/1	\$29,975,017.20 1/2024 4.500% 06/11/	(\$38,017.20) 2027	(.13)	AA+	AAA	.0000	.00
3133ERJS1	25,000,000.0000 FEDER	01/07/2027 AL FARM CRED	\$25,004,000.00 DIT BANK DTD 06/2	\$25,000,000.00 5/2024 4.560% 01/07/	\$ 4,000.00 2027	.02	AA+	AAA	.0000	.00
SUBTOTAL	947,916,000.0000		\$939,411,545.96	\$944,342,103.45	(\$4,930,557.49)	(.52)			.0000	.00
MUNICIPAL - TAXABLE GENERAL OBLIGATION										
190335LM9	2,000,000.0000 COAST	08/01/2024 CALIFORNIA C	\$1,992,700.00 CMNTY CLG DIST C	\$1,907,080.00 FENERAL OBLIGAT	\$85,620.00 ION	4.49	AA+	AA1	.0000	.00
345102PF8	2,215,000.0000 FOOTH	08/01/2024 IILL-DE ANZA C	\$2,206,117.85 CALIFORNIA CMNT	\$2,074,214.05 Y GENERAL OBLIC	\$131,903.80 GATION	6.36	AAA	AAA	.0000	.00
345102PG6	425,000.0000 FOOTH	08/01/2025 IILL-DE ANZA C	\$406,168.25 CA CMNTY CLGD T	\$384,221.30 XBL-REF-SER B	\$21,946.95	5.71	AAA	AAA	.0000	.00
373385JC8	11,135,000.0000 GEORG	07/01/2024 GIA ST TXBL-SE	\$11,135,000.00 R B-1	\$11,135,000.00	\$.00	.00	AAA	AAA	.0000	.00

General Reporting From Month End With Pricing 06/30/2024 07/16/2024 12:16:30 PM PDT

ACCOUNT: All Accounts Selected

Asset ID	Units	Maturity Date	Market Value	Fed Tax Cost	Gain/Loss Amount	0/0	S & P Rating	Moody's Rating	Units in Transition	Encumbrd Units
432272FT4	230,000.0000 HILLS	09/01/2024 BOROUGH CALIF	\$228,330.20 ORNIA SCH DIST G	\$216,425.40 ENERAL OBLIGAT	\$11,904.80 TON	5.50	AAA	N/A	.0000	.00
439413GB5	155,000.0000 HOPE	08/01/2024 CA ELEM SCH DI	\$154,372.25 ST TXBL-REF	\$155,000.00	(\$627.75)	(.41)	AA	N/A	.0000	.00
444258HQ3	100,000.0000 HUEN	08/01/2024 EME CALIFORNIA	\$99,588.00 A ELEM SCH DIST G	\$95,170.00 ENERAL OBLIGAT	\$4,418.00 TION	4.64	AA	N/A	.0000	.00
544290ЈН3	100,000.0000 LOS A	10/01/2024 LTOS CA SCH DIS	\$98,921.00 ST TXBL	\$95,380.00	\$3,541.00	3.71	AAA	N/A	.0000	.00
56781RGR2	550,000.0000 MARII	08/01/2024 N CA CMNTY CLC	\$548,823.00 DIST GENERAL OF	\$534,413.00 BLIGATION	\$14,410.00	2.70	AAA	AAA	.0000	.00
574193TQ1	5,030,000.0000 MARY	08/01/2024 LAND ST TXBL-R	\$5,009,578.20 EF-SER C	\$5,028,658.50	(\$19,080.30)	(.38)	AAA	AAA	.0000	.00
574193UV8	7,040,000.0000 MARY	08/01/2024 LAND ST TXBL-S	\$7,011,136.00 ECOND SER B	\$7,040,000.00	(\$28,864.00)	(.41)	AAA	AAA	.0000	.00
623040NR9	150,000.0000 MOUN	08/01/2024 T SAN ANTONIO	\$149,371.50 CA CMNTY CLG TX	\$150,309.00 KBL-REF	(\$937.50)	(.62)	AA	AA1	.0000	.00
6712054J8	600,000.0000 OAK (08/01/2024 GROVE CA SCH DI	\$597,492.00 ST TXBL-REF	\$600,000.00	(\$2,508.00)	(.42)	AA	AA3	.0000	.00
677765GV5	115,000.0000 OHLO	08/01/2024 NE CA CMNTY CI	\$114,652.70 G DIST TXBL-REF	\$117,413.85	(\$2,761.15)	(2.35)	AA+	AA1	.0000	.00
797272QQ7	255,000.0000 SAN D	08/01/2025 IEGO CA CMNTY	\$246,998.10 CLG DIST TXBL-RE	\$239,557.20 EF-SER A	\$7,440.90	3.11	AAA	AAI	.0000	.00
797272RL7	130,000.0000 SAN D	08/01/2024 IEGO CALIFORNI	\$129,502.10 A CMNTY CLG DIS	\$122,112.90 F GENERAL OBLIG	\$7,389.20 GATION	6.05	AAA	AA1	.0000	.00
798135E88	100,000.0000 SAN JO	09/01/2025 OSE CA TXBL-SEF	\$96,935.00 R B	\$93,160.00	\$3,775.00	4.05	AA+	AA1	,0000	.00
799408Z77	2,870,000.0000 SAN R	08/01/2024 AMON VLY CA U	\$2,858,146.90 NIF SCH DIST TXBL	\$2,706,480.80 REF	\$151,666.10	5.60	AA+	AA1	.0000	.00
801546QU9	990,000.0000	08/01/2024	\$987,099.30	\$1,005,922.00	(\$18,822.70)	(1.87)	AAA	N/A	.0000	.00

General ReportingFrom Month End With Pricing 06/30/2024 07/16/2024 12:16:30 PM PDT

Asset ID	Units	Maturity Date	Market Value	Fed Tax Cost	Gain/Loss Amount	%	S & P Rating	Moody`s Rating	Units in Transition	Encumbrd Units
-	SANTA	A CLARA CNTY C	A TXBL-SER B							
802385RP1	125,000.0000 SANTA	08/01/2024 A MONICA CALIF	\$124,488.75 ORNIA CMNT CLG	S116,176.25 DIS GENERAL OBLIC	\$8,312.50 GATION	7.16	AA+	AA2	.0000	.00
802498YY5	145,000.0000 SANTA	08/01/2024 A MONICA-MALII	\$144,398.25 BU CA UNIF SC TXE	S144,898.50 BL-REF	(\$500.25)	(.35)	AA+	AA1	.0000	.00
835569GR9	1,300,000.0000 SONO	08/01/2024 MA CNTY CA JNR	\$1,296,360.00 CLG DIST TXBL-R	\$1,363,080.00 EF	(\$66,720.00)	(4.89)	AA	AA2	.0000	.00
923040GU7	350,000.0000 VENT	08/01/2024 URA CNTY CA CM	\$348,932.50 INTY CLG DIST TX	\$358,113.00 BL-REF	(\$9,180.50)	(2.56)	AA+	AA1	.0000	.00
923040GV5	175,000.0000 VENT	08/01/2025 URA CNTY CALIF	\$169,130.50 ORNIA CMNTY CL	\$163,784.25 G GENERAL OBLIGA	\$5,346.25 TION	3.26	AA+	AA1	.0000	.00
928346PV1	2,359,000.0000 VISTA	08/01/2024 . CA UNIF SCH DI:	\$2,340,224.00 ST TXBL-REF	\$2,361,397.50	(\$21,173.50)	(.90)	AA	N/A	.0000	.00
9523474U3	4,375,000.0000 W COI	08/01/2024 NTRA COSTA CA	\$4,356,931.25 UNIF SCH DIS TXB:	\$4,375,000.00 L-REF-SER B	(\$18,068.75)	(.41)	AA	N/A	.0000	.00
TRANSPORTATION REVENUE 683042AJ4	115,000.0000 ONTA	05/15/2025 RIO CALIFORNIA	\$112,470.00 INTL AIRPORT AII	\$112,044.50 RPORT REVENUE	\$425.50	.38	AA	N/A	.0000	.00
UTILITY REVENUE 088013FG7	205,000.0000 BEVE	06/01/2025 RLY HILLS CALIF	\$196,752.85 ORNIA PUBLIC FIN	\$185,966.50 IG WATER REVENUE	\$10,786.35	5.80	AAA	N/A	.0000	.00
283062FD4	690,000.0000 EL DO	01/01/2025 RADO CALIFORN	\$683,120.70 IIA IRR DIST WATE	\$687,302.10 R REVENUE	(\$4,181.40)	(.61)	AA	N/A	.0000	.00
77735AAE7	143,000.0000 ROSEI	01/01/2025 DALE-RIO BRAVO	\$137,121.60 CALIFORNIA WTI	\$133,756.00 R WATER REVENUE	\$3,365.60	2.52	AA	N/A	.0000	.00
933002AB3	100,000.0000 WALN	06/01/2025 IUT VLY CALIFOI	\$96,041.00 RNIA WTR DIST WI	\$89,777.00 TR WATER REVENUE	\$6,264.00	6.98	AA+	N/A	.0000	.00
OTHER REVENUE 010831DS1	100,000.0000 ALAM	06/01/2025 IEDA CNTY CALII	\$98,295.00 FORNIA REVENUE	\$100,550.00 BONDS	(\$2,255.00)	(2.24)	AA+	AA1	.0000	.00
03255LJA8	500,000.0000	07/01/2024	\$500,000.00	\$501,975.00	(\$1,975.00)	(.39)	AA	A1	.0000	.00

General ReportingFrom Month End With Pricing 06/30/2024 07/16/2024 12:16:30 PM PDT

Asset ID	Units	Maturity Date	Market Value	Fed Tax Cost	Gain/Loss Amount	<u>%</u>	S & P Rating	Moody`s Rating	Units in Transition	Encumbrd Units
	ANAH	EIM CA PUBLIC F	ING AUTH LE TXBL	-WORKING CAPIT	AL FINANCE-S					
072024WQ1	320,000.0000 BAY A	04/01/2025 AREA CA TOLL AU	\$312,755.20 TH TOLL BRI TXBL	\$311,392.00 REF-SAN FRANCI	\$1,363.20 SCO BAY ARE	.44	AA	AA3	.0000	.00
13034AL57	315,000.0000 CALIF	10/01/2024 ORNIA STATE INF	\$311,267.25 RASTRUCTURE RE	\$293,913.75 VENUE BONDS	\$17,353.50	5.90	AAA	N/A	.0000	.00
13034AL65	1,110,000.0000 CALIF	10/01/2025 ORNIA ST INFRAS	\$1,051,614.00 STRUCTURE & TXBI	\$989,960.00 L-REF-SER A	\$61,654.00	6.23	AAA	N/A	.0000	.00
13067WRC8	325,000.0000 CALIF	12/01/2025 ORNIA ST DEPT O	\$305,487.00 F WTR RESO TXBL	\$290,335.00 -REF-CENTRAL VA	\$15,152.00 LLEY PROJEC	5.22	AAA	AA1	.0000	.00
154070AD8	105,000.0000 CENT	02/01/2025 RAL MARIN POLIC	\$102,253.20 CE AUTH CALIFORN	\$95,424.00 VIA REVENUE BON	\$6,829.20 DS	7.16	AAA	N/A	.0000	.00
20056XAA6	500,000.0000 COMN	08/01/2024 IERCE CA PENSN	\$497,950.00 OBLIG DTD 08/31/21	\$500,000.00 0.667 08/01/2024	(\$2,050.00)	(.41)	AA-	N/A	.0000	.00
204713AN1	130,000.0000 COMP	08/01/2024 TON CALIFORNIA	\$129,734.80 CMNTY REDEV AC	\$127,315.50 GY REVENUE BONI	\$2,419.30 DS	1.90	AA	Al	.0000	.00
260888AC6	130,000.0000 DOWN	06/01/2025 VEY CALIFORNIA	\$124,475.00 PENSN OBLIG REVI	\$120,159.00 ENUE BONDS	\$4,316.00	3,59	AA	N/A	.0000	.00
50962CBA1	1,190,000.0000 LAKE	09/01/2024 ELSINORE CA FAC	\$1,180,301.50 CS FING AUT TXBL-	\$1,192,249.10 -REF	(\$11,947.60)	(1.00)	AA	N/A	.0000	.00
54465AGQ9	125,000.0000 LOS A	09/01/2024 NGELES CNTY CA	\$124,270.00 LIFORNIA REDEV I	\$122,512.50 REVENUE BONDS	\$1,757.50	1.43	AA	AA2	.0000	.00
611581AQ2	110,000.0000 MONE	05/01/2025 COVIA CALIFORNI	\$107,892.40 A PENSN OBLG REV	\$110,286.00 VENUE BONDS	(\$2,393.60)	(2.17)	AA+	N/A	.0000	.00
612414EC2	120,000.0000 MONT	04/01/2025 EREY CALIFORNI	\$116,614.80 A REGL WST MGMT	\$113,916.00 Γ POLLUTION REV	\$2,698.80 ENUE	2.37	AA+	N/A	.0000	.00
61741GAC4	130,000.0000 MORG	09/01/2024 AN HILL CA REDI	\$128,949.60 EV AGY SUCCE TXE	\$128,954.80 BL-REF	(\$5.20)	.00	AA	N/A	.0000	.00
69671TEW5	100,000.0000 PALM	08/01/2024 DALE CA ELEM SO	\$99,779.00 CH DIST SPLT TXBL	\$106,690.00 -REF-CMNTY FAC	(\$6,911.00) S DIST #90-1	(6.48)	AA	A2	.0000	.00
738769AC2	675,000.0000	06/01/2025	\$650,349.00	\$638,077.50	\$12,271.50	1.92	AAA	N/A	.0000	.00

General Reporting From Month End With Pricing 06/30/2024 07/16/2024 12:16:30 PM PDT

ACCOUNT: All Accounts Selected

Asset ID	Units	Maturity Date	Market Value	Fed Tax Cost	Gain/Loss Amount	<u>%</u>	S & P Rating	Moody`s Rating	Units in Transition	Encumbrd Units
	POWA	Y CALIFORNIA I	PENSION OBLIG RE	EVENUE BONDS						
752096AC1	255,000.0000 RANCI	08/01/2024 IO ADOBE FIRE	\$253,987.65 PROT DIST CA TXI	\$254,701.65 BL-CALPERS UAL PI	(\$714.00) REPAYMENT PR	(.28)	AA	N/A	.0000	.00
79730WBM1	479,000.0000 SAN D	09/01/2024 EGO CA REDEV	\$467,908.50 AGY SUCCESS TX	\$503,092.70 BL-REF-SUB-SER B	(\$35,184.20)	(6.99)	AA	N/A	.0000	.00
797400LC0	255,000.0000 SAN D	04/01/2025 EGO CNTY CAL	\$248,941.20 LIFORNIA REGL TR	\$241,961.85 ANS REVENUE BON	\$6,979.35 IDS	2.88	AAA	N/A	.0000	.00
797400MQ8	105,000.0000 SAN D	04/01/2025 EGO CNTY CAL	\$101,602.20 LIFORNIA REGL TR	\$97,698.30 ANS REVENUE BON	\$3,903.90 IDS	4.00	AAA	N/A	.0000	.00
797412DM2	200,000.0000 SAN D	05/01/2025 EGO CNTY CA	\$192,770.00 WTR AUTH TXBL-C	\$181,005.00 GREEN BOND-REF-S	\$11,765.00 ER A	6.50	AAA	AA2	.0000	.00
798712DE2	1,300,000.0000 SAN LU	11/15/2024 JIS OBISPO CNT	\$1,298,024.00 Y CALIFORNIA FIN	\$1,298,687.00 NG REVENUE BOND	(\$663.00) S	(.05)	AA+	N/A	.0000	.00
80182AAD1	365,000.0000 SANTA	06/01/2025 CRUZ CNTY CA	\$350,181.00 ALIFORNIA PENSN	\$331,514.90 REVENUE BONDS	\$18,666.10	5.63	AAA	N/A	.0000	.00
82707BDL0	4,545,000.0000 SILICO	08/01/2024 N VLY CA CLEA	\$4,525,638.30 AN WTR WSTWT TX	\$4,543,863.75 KBL-REF-SER A	(\$18,225.45)	(.40)	AA	AA2	.0000	.00
91412HGE7	16,610,000.0000 UNIV (05/15/2025 OF CALIFORNIA	\$16,000,413.00 CA REVENUES TX	\$15,481,682.70 BL-SER BG	\$518,730.30	3.35	AA	AA2	.0000	.00
923078CV9	175,000.0000 VENTU	11/01/2025 JRA CNTY CALI	\$165,961.25 FORNIA PUBLIC FI	\$158,725.00 N FACILITIES REVE	\$7,236.25 ENUE	4.56	AA+	AA1	.0000	.00
SUBTOTAL	74,525,000.0000		\$73,524,318.60	\$72,628,456.60	\$895,862.00	1.23			.0000	.00
CORPORATE BONDS FOREIGN GOVERNMENT BONI	ns									
4581X0DK1	30,000,000.0000	03/14/2025 -AMERICAN DE	\$29,260,200.00 VEL BK DTD 01/16/2	\$28,685,794.81 20 1.750 03/14/2025	\$574,405.19	2.00	AAA	AAA	.0000	.00
4581X0DV7	100,875,000.0000 INTER	04/20/2026 -AMERICAN DE	\$93,964,053.75 VEL BK DTD 04/20/	\$92,777,941.08 21 0.875 04/20/2026	\$1,186,112.67	1.28	AAA	AAA	.0000	.00
459058EP4	5,793,000.0000 INTL E	07/29/2025 K RECON & DE	\$5,636,299.35 VELOP DTD 07/29/1	\$5,565,161.31 5 2.500 07/29/2025	\$71,138.04	1.28	AAA	AAA	.0000	.00

General Reporting From Month End With Pricing 06/30/2024 07/16/2024 12:16:30 PM PDT

Asset ID	Units	Maturity Date	Market Value	Fed Tax Cost	Gain/Loss Amount	<u>%</u>	S & P Rating	Moody`s Rating	Units in Transition	Encumbrd Units
45906M2X8	10,000,000.0000 INTL I	11/25/2024 BK RECON & DE	\$9,810,500.00 VELOP DTD 11/30/2	\$10,000,000.00 1 1.000 11/25/2024	(\$189,500.00)	(1.90)	N/A	N/A	.0000	.00
45950KCX6	25,000,000.0000 INTL I	10/08/2026 FINANCE CORP	\$22,892,000.00 DTD 09/08/21 0.750 1	\$22,557,745.00 0/08/2026	\$334,255.00	1.48	AAA	AAA	.0000	.00
45950VQD1	30,000,000.0000 INTL I	09/03/2024 FINANCE CORP 1	\$29,738,700.00 MED TERM NOTE	\$30,000,000.00	(\$261,300.00)	(.87)	AAA	AAA	.0000	.00
FINANCIALS 91159HHX1	20,000,000.0000 US BA	07/30/2024 NCORP DTD 07/	\$19,944,400.00 29/19 2.400 07/30/202	\$21,178,800.00 4	(\$1,234,400.00)	(5.83)	A	A3	.0000	.00
92826CAD4	10,000,000.0000 VISA 1	12/14/2025 INC DTD 12/14/15	\$9,725,300.00 5 3.150 12/14/2025	\$9,756,850.00	(\$31,550.00)	(.32)	AA-	AA3	.0000	.00
CORPORATE BONDS 023135CN4	47,936,000.0000 AMAZ	12/01/2025 CON.COM INC DT	\$47,633,523.84 FD 12/01/2022 4.600%	\$47,659,531.54 5 12/01/2025	(\$26,007.70)	(.05)	AA	A1	.0000	.00
17275RBP6	9,645,000.0000 CISCO	02/26/2026 O SYSTEMS INC I	\$9,630,243.15 DTD 02/26/2024 4.900	\$9,651,520.02 % 02/26/2026	(\$21,276.87)	(.22)	AA-	Al	.0000	.00
24422EWF2	5,362,000.0000 JOHN	06/06/2025 DEERE CAPITAI	\$5,264,089.88 L CORP DTD 06/06/20	\$5,230,668.53 022 3.400% 06/06/20	\$33,421.35 025	.64	A	A1	.0000	.00
4581X0EE4	47,931,000.0000 INTER	07/01/2024 R-AMERICAN DE	\$47,931,000.00 V BANK DTD 07/01/	\$47,376,913.78 2022 3.250% 07/01/2	\$554,086.22 2024	1.17	AAA	AAA	.0000	.00
4581X0EK0	71,125,000.0000 INTER	05/15/2026 R AMERICAN DE	\$70,652,018.75 V BANK DTD 07/06/	\$70,943,865.23 2023 4.500% 05/15/2	(\$291,846.48) 2026	(.41)	AAA	AAA	.0000	.00
45950VRR9	10,000,000.0000 INTER	03/20/2026 NATIONAL FIN	\$9,827,600.00 CORP 12/30/2022 4.0	\$9,878,970.00 30% 03/20/2026	(\$51,370.00)	(.52)	AAA	AAA	.0000	.00
45950VSG2	25,000,000.0000 INTL I	01/07/2026 FIN CORP MEDIU	\$24,732,750.00 JM TERM NOTE	\$24,867,000.00	(\$134,250.00)	(.54)	AAA	AAA	.0000	.00
45950VSN7	25,000,000.0000 INTL I	05/28/2025 FINANCE CORP 1	\$24,851,250.00 MEDIUM TERM NO	\$25,000,000.00	(\$148,750.00)	(.60)	N/A	AAA	.0000	.00
45950VTA4	40,000,000.0000 INTL I	07/10/2026 FINANCE CORP I	\$39,659,200.00 MEDIUM TERM NOT	\$39,775,680.00 TE	(\$116,480.00)	(.29)	AAA	AAA	.0000	.00

General Reporting From Month End With Pricing 06/30/2024 07/16/2024 12:16:30 PM PDT

ACCOUNT: All Accounts Selected

Asset ID	Units	Maturity Date	Market Value	Fed Tax Cost	Gain/Loss Amount	<u>%</u>	S & P Rating	Moody`s Rating	Units in Transition	Encumbrd Units
931142EW9	10,000,000.0000 WALM	09/09/2025 IART INC DTD 09	\$9,856,500.00 9/09/2022 3.900% 09/	\$9,775,110.00 /09/2025	\$81,390.00	.83	AA	AA2	.0000	.00
931142FA6	5,000,000.0000 WALM	04/15/2026 IART INC DTD 04	\$4,920,600.00 4/18/2023 4.000% 04/	\$4,899,500.00 /15/2026	\$21,100.00	.43	AA	AA2	.0000	.00
INDUSTRIAL 023135AN6	8,233,000.0000 AMAZ	12/05/2024 ON.COM INC DT	\$8,174,628.03 D 12/05/14 3.800 12/	\$8,133,858.21 05/2024	\$40,769.82	.50	AA	A1	.0000	.00
023135AZ9	30,000,000.0000 AMAZ	08/22/2024 ON.COM INC DT	\$29,880,000.00 D 02/22/18 2.800 08/	\$29,303,025.00 22/2024	\$576,975.00	1.97	AA	A1	.0000	.00
023135BX3	20,000,000.0000 AMAZ	05/12/2026 ON.COM INC DT	\$18,606,400.00 D 05/12/21 1.000 05/	\$18,162,000.00 (12/2026	\$444,400.00	2.45	AA	A1	.0000	.00
037833BG4	6,850,000.0000 APPLE	05/13/2025 INC DTD 05/13/1	\$6,732,728.00 15 3.200 05/13/2025	\$6,684,367.00	\$48,361.00	.72	AA+	AAA	.0000	.00
037833BY5	15,079,000.0000 APPLE	02/23/2026 INC DTD 02/23/1	\$14,656,184.84 16 3.250 02/23/2026	\$14,496,347.44	\$159,837.40	1.10	AA+	AAA	.0000	.00
037833CR9	5,00·),000.0000 APPLE	05/11/2027 INC DTD 05/11/I	\$4,791,350.00 17 3.200 05/11/2027	\$4,793,305.00	(\$1,955.00)	(.04)	AA+	AAA	.0000	.00
037833DT4	29,711,000.0000 APPLE	05/11/2025 INC DTD 05/11/2	\$28,672,303.44 20 1.125 05/11/2025	\$28,043,314.75	\$628,988.69	2.24	AA+	AAA	.0000	.00
037833EB2	20,669,000.0000 APPLE	02/08/2026 INC DTD 02/08/2	\$19,302,159.03 21 0.700 02/08/2026	\$19,030,197.06	\$271,961.97	1.43	AA+	AAA	.0000	.00
166756AP1	14,264,000.0000 CHEV	11/15/2024 RON USA INC DT	\$14,179,129.20 TD 11/15/20 3.900 11.	\$14,098,637.45 /15/2024	\$80,491.75	.57	AA-	AA2	.0000	.00
166764BD1	19,895,000.0000 CHEV	11/17/2025 RON CORP DTD :	\$19,436,420.25 11/17/15 3.326 11/17	\$19,494,710.61 /2025	(\$58,290.36)	(.30)	AA-	AA2	.0000	.00
166764BW9	12,500,000.0000 CHEV	05/11/2025 RON CORP DTD (\$12,101,000.00 05/11/20 1.554 05/11/	\$11,992,280.00 /2025	\$108,720.00	.91	AA-	AA2	.0000	.00
17275RAW2	16,903,000.0000 CISCO	06/15/2025 SYSTEMS INC D	\$16,619,705.72 DTD 06/17/15 3.500 0	\$16,494,758.74 06/15/2025	\$124,946.98	.76	AA-	A1	.0000	.00
30231GBH4	24,915,000.0000	03/19/2025	\$24,501,148.60	\$24,417,704.92	\$83,443.68	.34	AA-	AA2	.0000	.00

General ReportingFrom Month End With Pricing 06/30/2024 07/16/2024 12:16:30 PM PDT

Asset ID	Units	Maturity Date	Market Value	Fed Tax Cost	Gain/Loss Amount	%	S & P Rating	Moody`s Rating	Units in Transition	Encumbrd Units
	EXXO	N MOBIL CORPO	ORATION DTD 03/19	9/20 2.992 03/19/2025						
478160BY9	5,000,000.0000 JOHNS	03/01/2026 SON & JOHNSON	\$4,801,700.00 I DTD 03/01/16 2.450	\$4,730,450.00 03/01/2026	\$71,250.00	1.51	AAA	AAA	.0000	.00
478160CJ1	5,000,000.0000 JOHNS	01/15/2025 SON & JOHNSON	\$4,928,050.00 I DTD 11/10/17 2.625	\$4,841,600.00 5 01/15/2025	\$86,450.00	1.79	AAA	AAA	.0000	.00
58933YAR6	14,000,000.0000 MERC	02/10/2025 K & CO INC DTI	\$13,772,360.00 0 02/10/15 2.750 02/1	\$13,706,000.00 0/2025	\$66,360.00	.48	A+	A1	.0000	.00
594918BB9	10,000,000.0000 MICRO	02/12/2025 OSOFT CORP DT	\$9,835,800.00 D 02/12/15 2.700 02/	\$9,801,000.00 12/2025	\$34,800.00	.36	AAA	AAA	.0000	.00
594918BJ2	9,970,000.0000 MICRO	11/03/2025 OSOFT CORP DT	\$9,722,843.70 D 11/03/15 3.125 11/	\$9,660,052.64 03/2025	\$62,791.06	.65	AAA	AAA	.0000	.00
594918BY9	10,000,000.0000 MICRO	02/06/2027 DSOFT CORP DT	\$9,646,000.00 D 02/06/17 3.300 02/0	\$9,680,400.00 06/2027	(\$34,400.00)	(.36)	AAA	AAA	.0000	.00
69371RQ25	1,500,000.0000 PACC	08/15/2024 AR FINANCIAL (\$1,493,565.00 CORP MED TERM N	\$1,451,160.00 IOTE	\$42,405.00	2.92	A+	A1	.0000	.00
69371RR40	1,354,000.0000 PACC	08/09/2024 AR FINANCIAL (\$1,347,026.90 CORP MED TERM N	\$1,284,323.16 IOTE	\$62,703.74	4.88	A+	A1	.0000	.00
713448EQ7	10,000,000.0000 PEPSI	03/19/2025 CO INC DTD 03/1	\$9,786,700.00 19/20 2.250 03/19/202	\$9,735,860.00	\$50,840.00	.52	A+	A1	.0000	.00
931142ER0	20,000,000.0000 WALN	09/17/2026 MART INC DTD 0	\$18,436,800.00 19/17/21 1.050 09/17/2	\$18,036,740.00 2026	\$400,060.00	2.22	AA	AA2	.0000	.00
PRIVATE PLACEMENT 637639AG0	1,695,000.0000 NATIO	11/21/2024 DNAL SECS CLE	\$1,690,491.30 ARING CORP DTD 1	\$1,702,458.00 11/21/2022 5.050% 11	(\$11,966.70) /21/2024	(.70)	AA+	AAA	.0000	.00
SUBTOTAL	841,206,000.0000		\$819,044,722.73	\$815,355,601.28	\$3,689,121.45	.45			.0000	.00
POOLED FUNDS NON-PROPRIETARY CTF AND 932991433	CIF 25,000,000.0000 CALT	RUST	\$25,000,000.00	\$25,000,000.00	\$.00	.00			.0000	.00
SUBTOTAL	25,000,000.0000		\$25,000,000.00	\$25,000,000.00	\$.00	.00			.0000	.00
OTHER ASSETS										

General Reporting From Month End With Pricing 06/30/2024 07/16/2024 12:16:30 PM PDT

ACCOUNT: All Accounts Selected

Asset ID	Units	Maturity Date	Market Value	Fed Tax Cost	Gain/Loss Amount	%	S & P Rating	Moody`s Rating	Units in Transition	Encumbrd Units
OTHER MISCELLANEOUS MS6232818	55,000,000.0000 CA LA	IF STATE OF CA	\$55,000,000.00 LIFORNIA INVESTI	\$55,000,000.00 MENT FD	\$.00	.00			.0000	.00
NON-PROPRIETARY CTF AND C PE0013618	20.000.000.0000	CASH RESERVE	\$20,000,000.00 PORTFOLIO	\$20,000,000.00	\$.00	.00			.0000	.00
SUBTOTAL	75,000,000.0000		\$75,000,000.00	\$75,000,000.00	\$.00	.00			.0000	.00
MARKETABLE CD PAYS PD INCO CORPORATE BONDS	ME									
22536WFL5	15,000,000.0000 CREDI	12/05/2024 Г INDL ET COM	\$14,993,700.00 L CERTIFICATE OF	\$15,002,124.51 DEPOSIT	(\$8,424.51)	(.06)	N/A	N/A	.0000	.00
SUBTOTAL	15,000,000.0000		\$14,993,700.00	\$15,002,124.51	(\$8,424.51)	(.06)			.0000	.00
TIME DEP & MARKETABLE CDS CORPORATE BONDS										
05252WUY7	25,000,000.0000 AUSTR	07/08/2024 ALIA & NEW ZI	\$25,000,750.00 EALAND BANKING	\$25,008,618.00 GRP CERTIFICAT	(\$7,868.00) E OF DEPOSIT	(.03)	N/A	N/A	.0000	.00
05252WVB6	50,000,000.0000 AUST &	07/05/2024 & NZ BANKING	\$50,001,000.00 GRP CERTIFICATE	\$50,012,965.00 OF DEPOSIT	(\$11,965.00)	(.02)	N/A	N/A	.0000	.00
05252WVP5	50,0C0,000.0000 AUSTR	12/18/2024 ALIA & NEW ZI	\$49,970,000.00 EALAND BANK GRI	\$50,013,564.50 LTC: CERTIFICAT	(\$43,564.50) E OF DEPOSIT	(.09)	N/A	N/A	,0000	.00
05252WVR1	25,0C0,000.0000 AUSTR	12/19/2024 ALIA & NEW ZI	\$24,998,000.00 EALAND CERTIFICA	\$25,008,472.14 ATE OF DEPOSIT	(\$10,472.14)	(.04)	N/A	N/A	.0000	.00
05252WVS9	25,0C0,000.0000 AUSTR	01/30/2025 ALIA & NEW ZI	\$25,003,500.00 EALAND CERTIFICA	\$25,007,856.45 ATE OF DEPOSIT	(\$4,356.45)	(.02)	N/A	N/A	.0000	.00
05252WVU4	25,0C0,000.0000 ANZ G	12/27/2024 ROUP HOLDING	\$24,999,000.00 S BANK CERTIFICA	\$25,008,697.50 ATE OF DEPOSIT	(\$9,697.50)	(.04)	N/A	N/A	.0000	.00
06367DFJ9	25,0C0,000.0000 BANK	07/30/2024 MONTREAL CE	\$25,000,000.00 RTIFICATE OF DEPO	\$25,004,803.00 DSIT	(\$4,803.00)	(.02)	N/A	N/A	.0000	.00
06367DGA7	25,0C0,000.0000 BANK	12/19/2024 OF MONTREAL	\$24,957,500.00 CERTIFICATE OF D	\$25,009,455.00 PEPOSIT	(\$51,955.00)	(.21)	N/A	N/A	.0000	.00
06367DG25	25,0€0,000.0000	09/19/2024	\$24,990,000.00	\$25,009,335.00	(\$19,335.00)	(.08)	N/A	N/A	.0000	.00

General Reporting From Month End With Pricing 06/30/2024 07/16/2024 12:16:30 PM PDT

Asset ID	Units	Maturity Date	Market Value	Fed Tax Cost	Gain/Loss Amount	<u>%</u>	S & P Rating	Moody`s Rating	Units in Transition	Encumbrd Units
	BANK	MONTREAL CER	RTIFICATE OF DEPC	OSIT						
06367DG66	25,000,000.0000 BANK	09/19/2024 MONTREAL CEF	\$24,991,000.00 RTIFICATE OF DEPC	\$25,009,300.00 OSIT	(\$18,300.00)	(.07)	N/A	N/A	.0000	.00
06367DG90	25,000,000.0000 BANK	09/20/2024 OF MONTREAL	\$24,987,000.00 CERTIFICATE OF DI	\$25,007,162.50 EPOSIT	(\$20,162.50)	(.08)	N/A	N/A	.0000	.00
06367DHZ1	25,000,000.0000 BANK	02/27/2025 MONTREAL CEI	\$24,988,500.00 RTIFICATE OF DEPC	\$25,006,450.00 OSIT	(\$17,950.00)	(.07)	N/A	N/A	.0000	.00
06367DJF3	25,000,000.0000 BANK	01/15/2025 MONTREAL CEI	\$25,002,000.00 RTIFICATE OF DEPO	\$25,003,627.50 OSIT	(\$1,627.50)	(.01)	N/A	N/A	.0000	.00
06418NAL6	25,000,000.0000 BANK	12/30/2024 NOVA SCOTIA (\$24,982,750.00 CERTIFICATE OF DE	\$25,003,605.00 POSIT	(\$20,855.00)	(.08)	N/A	N/A	.0000	.00
06418NAR3	25,000,000.0000 BANK	12/18/2024 NOVA SCOTIA C	\$24,984,500.00 CERTIFICATE OF DE	\$25,003,386.50 POSIT	(\$18,886.50)	(80.)	N/A	N/A	.0000	.00
22536WFE1	25,000,000.0000 CREDI	10/15/2024 T INDUSTRIEL E	\$24,984,250.00 T COMMERCIAL CE	\$25,000,000.00 ERTIFICATE OF DE	(\$15,750.00) EPOSIT	(.06)	N/A	N/A	.0000	.00
22536WFT8	25,000,000.0000 CREDI	10/30/2024 T INDL ET COMI	\$24,989,000.00 L CERTIFICATE OF I	\$25,004,280.00 DEPOSIT	(\$15,280.00)	(.06)	N/A	N/A	.0000	.00
23344N7B6	25,000,000.0000 DNB B	07/26/2024 ANK CERTIFICA	\$24,996,750.00 TE OF DEPOSIT	\$25,005,160.00	(\$8,410.00)	(.03)	N/A	N/A	.0000	.00
23345HAA6	25,000,000.0000 DNB B	08/15/2024 K ASA CERTIFIC	\$24,993,000.00 CATE OF DEPOSIT	\$25,005,345.00	(\$12,345.00)	(.05)	N/A	N/A	.0000	.00
23345HAD0	25,000,000.0000 DNB B	10/04/2024 ANK CERTIFICA	\$24,974,000.00 TE OF DEPOSIT	\$25,004,952.50	(\$30,952.50)	(.12)	N/A	N/A	.0000	.00
23345HAS7	25,000,000.0000 DNB B	10/07/2024 ANK ASA CERTI	\$24,990,750.00 FICATE OF DEPOSE	\$25,005,970.00	(\$15,220.00)	(.06)	N/A	N/A	.0000	.00
23345HAU2	25,000,000.0000 DNB B	10/21/2024 ANK CERTIFICA	\$24,986,000.00 TE OF DEPOSIT	\$25,004,655.00	(\$18,655.00)	(.07)	N/A	N/A	.0000	.00
23345HAV0	25,000,000.0000 DNB B	10/17/2024 ANK CERTIFICA	\$24,986,000.00 TE OF DEPOSIT	\$25,003,050.00	(\$17,050.00)	(.07)	N/A	N/A	.0000	.00
23345HBT4	25,000,000.0000	10/29/2024	\$24,992,000.00	\$25,001,368.44	(\$9,368.44)	(.04)	N/A	N/A	.0000	.00

General Reporting From Month End With Pricing 06/30/2024 07/16/2024 12:16:30 PM PDT

ACCOUNT: All Accounts Selected

Asset ID	Units	Maturity Date	Market Value	Fed Tax Cost	Gain/Loss Amount	%	S & P Rating	Moody`s Rating	Units in Transition	Encumbrd Units
	DNB B	ANK ASA CERT	IFICATE OF DEPOS	TT						
23345HCA4	25,000,000.0000 DNB B	12/27/2024 ANK CERTIFICA	\$24,992,250.00 TE OF DEPOSIT	\$25,003,463.66	(\$11,213.66)	(.04)	N/A	N/A	.0000	.00
65558U4L3	25,000,000.0000 NORD	07/12/2024 EA BANK CERTI	\$25,000,750.00 FICATE OF DEPOSI	\$25,004,820.00 T	(\$4,070.00)	(.02)	N/A	N/A	.0000	.00
65558U4Y5	25,000,000.0000 NORD	07/30/2024 EA BANK ABP C	\$24,999,750.00 ERTIFICATE OF DE	\$25,004,785.00 POSIT	(\$5,035.00)	(.02)	N/A	N/A	.0000	.00
78015JA72	10,000,000.0000 ROYA	09/20/2024 L BANK CDA CE	\$10,006,700.00 RTIFICATE OF DEP	\$10,000,000.00 OSIT	\$6,700.00	.07	N/A	N/A	.0000	.00
78015JLT2	25,000,000.0000 ROYA	09/27/2024 L BK CDA CERT	\$24,991,500.00 IFICATE OF DEPOS	\$25,000,000.00 IT	(\$8,500.00)	(.03)	N/A	N/A	.0000	.00
78015ЛМ38	25,000,000.0000 ROYA	09/30/2024 L BANK CDA CE	\$24,992,750.00 RTIFICATE OF DEP	\$25,000,000.00 OSIT	(\$7,250.00)	(.03)	N/A	N/A	.0000	.00
87019WSQ9	25,000,000.0000 SWED	09/13/2024 BANK SPARBAN	\$24,994,250.00 IKEN CERTIFICATE	\$25,001,827.50 OF DEPOSIT	(\$7,577.50)	(.03)	N/A	N/A	.0000	.00
87019WTY1	25,000,000.0000 SWED	11/25/2024 BANK SPARBAN	\$24,978,250.00 KEN CERTIFICATE	\$25,003,721.25 OF DEPOSIT	(\$25,471.25)	(.10)	N/A	N/A	.0000	.00
87019WUL7	25,000,000.0000 SWED	11/06/2024 BANK SPARBAN	\$24,978,000.00 IKEN SVENGE AB I	\$25,000,000.00 NSTL CERTIFICATE	(\$22,000.00) E OF DEPOSIT	(.09)	N/A	N/A	.0000	.00
87019WUP8	25,000,000.0000 SWED	10/31/2024 BANK SPARBAN	\$24,985,750.00 KEN SVENGE AB (\$25,001,550.00 CERTIFICATE OF DE	(\$15,800.00) POSIT	(.06)	N/A	N/A	.0000	.00
87019WUQ6	25,000,000.0000 SWED	07/30/2024 BANK SPARBAN	\$25,000,000.00 KEN SVENGE CER	\$25,000,000.00 TIFICATE OF DEPOS	\$.00 SIT	.00	N/A	N/A	.0000	.00
87019WUT0	25,000,000.0000 SWED	11/27/2024 BANK SPARBAN	\$24,979,250.00 IKEN SVENGE CER	\$25,001,680.00 TIFICATE OF DEPOS	(\$22,430.00) SIT	(.09)	N/A	N/A	.0000	.00
87019WUW3	25,000,000.0000 SWED	07/29/2024 BANK SPARBAN	\$25,000,250.00 IKEN SVENGE CER	\$25,000,858.77 TIFICATE OF DEPOS	(\$608.77) SIT	.00	N/A	N/A	.0000	.00
87019WUZ6	25,000,000.0000 SWED	08/30/2024 BANK SPARBAN	\$24,999,250.00 KEN SVENGE CER	\$25,001,058.65 TIFICATE OF DEPOS	(\$1,808.65) SIT	(.01)	N/A	N/A	.0000	.00
87019WVN2	25,000,000.0000	12/27/2024	\$24,989,000.00	\$25,003,423.75	(\$14,423.75)	(.06)	N/A	N/A	.0000	.00

General Reporting From Month End With Pricing 06/30/2024 07/16/2024 12:16:30 PM PDT

ACCOUNT: All Accounts Selected

* = Trade or Other Activity Pending

Asset ID	Units	Maturity Date	Market Value	Fed Tax Cost	Gain/Loss Amount	<u>%</u>	S & P Rating	Moody`s Rating	Units in Transition	Encumbrd Units
	SWED	BANK SPARBANK	CEN SVENGE BA	NK CERTIFICATE O	F DEPOSIT					
89115BCM0	25,000,000.0000 TORO	07/25/2024 NTO DOMINION B	\$25,006,750.00 BANK CERTIFICA	\$25,008,000.00 ATE OF DEPOSIT	(\$1,250.00)	.00	N/A	N/A	.0000	.00
89115BEV8	25,000,000.0000 TORO	07/30/2024 NTO DOMINION B	\$25,007,000.00 BANK CERTIFICA	\$25,007,744.75 ATE OF DEPOSIT	(\$744.75)	.00	N/A	N/A	.0000	.00
89115BK90	10,000,000.0000 TORO	08/13/2024 NTO DOMINION B	\$10,002,300.00 BANK CERTIFICA	\$10,002,112.00 ATE OF DEPOSIT	\$188.00	.00	N/A	N/A	.0000	.00
96130AVK1	50,000,000.0000 WEST	09/09/2024 PAC BANKING CO	\$49,997,000.00 ORP CERTIFICAT	\$50,000,000.00 E OF DEPOSIT	(\$3,000.00)	(.01)	N/A	N/A	.0000	.00
SUBTOTAL	1,120,000,000.0000	\$1	1,119,648,000.00	\$1,120,197,124.36	(\$549,124.36)	(.05)			.0000	.00
PRIVATE PLACEMENTS PRIVATE PLACEMENTS 637639AB1	27,793,000.0000 NATIO	04/23/2025 DNAL SECS CLEAR	\$26,943,645.92 RING 144A PRIV	\$26,521,121.39 PLCMT 1.500 04/23/2	\$422,524.53 1025	1.59	AA+	AAA	.0000	.00
SUBTOTAL	27,793,000.0000		\$26,943,645.92	\$26,521,121.39	\$422,524.53	1.59			.0000	.00
ACCOUNT 11435100 TOTAL	4,376,440,000.0000	\$4	1,316,789,933.21	\$4,301,746,309.41	\$15,043,623.80	.35			.0000	.00
GRAND TOTAL	4,376,440,000.0000	\$4	,316,789,933.21	\$4,301,746,309.41	\$15,043,623.80	.35			.0000	.00
*Security cusip 9128286Z8 from page four subtracted from report totals.	(25,000,000.0000) 4,351,440,000.0000		\$25,000,000.00) 291,789,933.21	(\$24,132,783.75) \$4,277,613,525.66	(\$867,216.25) \$14,176,407.55	.33				

END OF REPORT